This CVPR paper is the Open Access version, provided by the Computer Vision Foundation. Except for this watermark, it is identical to the accepted version; the final published version of the proceedings is available on IEEE Xplore.

Task Adaptive Parameter Sharing for Multi-Task Learning

Matthew Wallingford¹ * Hao Li² Alessandro Achille² Avinash Ravichandran² † Charless Fowlkes² Rahul Bhotika² Stefano Soatto²

mcw244@cs.washington.edu {

{haolimax, achille, ravinash, fowlkec, bhotikar, soattos}@amazon.com
¹University of Washington ²AWS AI Labs

Abstract

Adapting pre-trained models with broad capabilities has become standard practice for learning a wide range of downstream tasks. The typical approach of fine-tuning different models for each task is performant, but incurs a substantial memory cost. To efficiently learn multiple downstream tasks we introduce Task Adaptive Parameter Sharing (TAPS), a simple method for tuning a base model to a new task by adaptively modifying a small, task-specific subset of layers. This enables multi-task learning while minimizing the resources used and avoids catastrophic forgetting and competition between tasks. TAPS solves a joint optimization problem which determines both the layers that are shared with the base model and the value of the taskspecific weights. Further, a sparsity penalty on the number of active layers promotes weight sharing with the base model. Compared to other methods, TAPS retains a high accuracy on the target tasks while still introducing only a small number of task-specific parameters. Moreover, TAPS is agnostic to the particular architecture used and requires only minor changes to the training scheme. We evaluate our method on a suite of fine-tuning tasks and architectures (ResNet, DenseNet, ViT) and show that it achieves state-ofthe-art performance while being simple to implement.

1. Introduction

Real-world applications of deep learning frequently require performing multiple tasks (Multi-Task Learning/MTL). To avoid competition between tasks, a simple solution is to train separate models starting from a common pre-trained model. Although this approach results in capable task-specific models, the training, inference, and memory cost associated grows quickly with the number of tasks. Further, tasks are learned independently, missing the opportunity to share when tasks are related. Ideally, one would train a single model to solve all tasks simultaneously. A common approach is to fix a base model and add task-specific parameters (e.g., adding branches, classifiers) which are trained separately for each task. However, deciding where to branch or add parameters is nontrivial since the optimal choice depends on both the initial model and the downstream task, to the point that some methods train a secondary network to make these decisions.

Moreover, adding weights (layers, parameters, etc.) to a network independent of the task is also not ideal: some methods [18, 23, 33] add a small fixed number of learnable task-specific parameters, however, they sacrifice performance when the downstream task is dissimilar from the pre-training task. Other methods perform well on more difficult tasks but add an unnecessary number of parameters for simpler tasks [9,39,48], hindering the learning of a large numbers of tasks.

In this work, we overcome these issues by introducing Task Adaptive Parameter Sharing (TAPS). Rather than modifying the architecture of the network or adding a fixed set of parameters, TAPS adaptively selects a minimal subset of the existing layers and retrains them. At first sight, selecting the best subset of layers to adapt is a complex combinatorial problem which requires an extensive search among 2^L different configurations, where L is the number of layers. The key idea of TAPS is to relax the layer selection to a continuous problem, so that deciding which layers of the base model to specialize into task-specific layers can be done *during training* by solving a joint optimization using stochastic gradient descent.

The final result is a smaller subset of task-specific parameters (the selected layers) which replace the base layers. Our approach has several advantages: (i) It can be applied to any architecture and does not need to modify it by introducing task-specific branches; (ii) TAPS does not reduce the accuracy of the target task (compared to the paragon of full fine-tuning) while introducing fewer task-specific parameters; (iii) The decision of which layers to specialize is interpretable, done with a simple optimization procedure, and does not require learning a policy network; (iv) It can

^{*}Work done during an internship at AWS AI Labs.

[†]Corresponding Author.




Figure 1. **Overview of our approach.** Difference between (b) our approach, (a) feature extractor as well as (c) finetuning. Here we have two tasks T_1 and T_2 . T_1 shown by turquoise and T_2 by green. Yellow boxes denote the base network layer. Our approach adds task specific parameters to different layers based on the target tasks. Notice that this is in contrast to (a) no task specific layers are used and (c) where every layer is tasks specific. Also (c) suffers from catastrophic forgetting, and lose the base network's parameters unlike (b) and (a).

be implemented in a few lines, and requires minimal change to the training scheme.

Our method finds both intuitive sharing strategies, and other less intuitive but effective ones. For example, on ResNet models TAPS tends to modify only the last few layers while for ViT models TAPS discovers a significantly different sharing pattern, learning to share the feed-forward layers and only adapting the self-attention layers.

We test our method on standard benchmarks and show that it outperforms several alternative methods. Moreover, we show that the results of our method are in-line with the standard fine-tuning practices used in the community. The contributions of the paper can be summarized as follows:

- 1. We propose TAPS, a method for differentiably learning which layers to tune when adapting a pre-trained network to a target task. This could range from adapting or specializing an entire model, to only changing 0.1% of the pre-trained model, depending on the complexity/similarity of the new task.
- We show that TAPS can optimize for accuracy or efficiency and performs on par with other methods. Moreover, it automatically discovers effective architecturespecific sharing patterns as opposed to hand-crafted weight or layer sharing schemes.
- 3. TAPS enables efficient incremental and joint multitask learning without competition or forgetting.

2. Related Work

Multi-Domain and Incremental Multi-Task Learning. In many applications, it is desirable to adapt one network to multiple visual classification tasks or domains (Multi-Domain Learning, or MDL). Unlike Multi-Task Learning (MTL) where the tasks are learned simultaneously, in MDL the focus is to learn the domains incrementally, as often not all data is available at once. Accordingly, in this work, we also refer to MDL as incremental MTL. The standard approach for adapting a network to a single downstream task is fine-tuning. However, adapting to multiple domains incrementally poses the challenge of catastrophically forgetting previously learned tasks. To foster research in the area, Rebuffi et al. [33] introduced the Visual Decathlon challenge and proposed residual adapters. Residual adapters fix most of the network while training small residual modules that adapt to new domains. This architecture was modified to a parallel adapter architecture in [34]. A controller based method called Deep Adaptation (DA) was introduced in [36] to modify the learning algorithm using existing parameters. A simpler approach of using binary masks was proposed in Piggyback [23]. Task specific masks are learned then applied to the weights of the original network. This approach was further extended in Weight Transformations using Binary Masks (WTPB) [25] by modifying how the masks are applied. These methods focus on adding a small number of new parameters per task and underperform on more complex tasks as they use the same base model. Other solutions such as SpotTune [9] focus on performance without consideration for parameter efficiency. It trains an auxiliary policy network that decides whether to route each individual sample through a shared layer or task-specific layer. In contrast, TAPS does not require modification of the network architecture via adapters or training an auxiliary policy network like SpotTune. TAPS can train in one training run with the same architecture as the base model.

Parameter Efficient Multi-Domain Learning (MDL). Another line of work in MDL is that of parameter sharing [24, 27]. These approaches typically perform multistage training. NetTailor [27] leverages the intuition that simple tasks require smaller networks than more complex tasks. They train teacher and student networks using knowledge distillation and a three-stage training scheme. Pack-Net [24] adds multiple tasks to a single network by iterative pruning. This is done at the filter level, which helps with parameter efficiency. Our method on the other hand selects whole layers. However, pruning weights generally cause some performance degradation. More recently, Berriel *et al.* proposed Budget-Aware Adapters (BA²) [2]. This method selects and uses feature channels that are relevant for a task. Using a budget constraint, a network with the desired complexity can be obtained. In summary, most efficient parameter methods obtain efficiency at the loss of performance. Even with the largest budget in BA^2 , the performance is much worse compared to TAPS. Unlike existing methods, TAPS does not need to choose a high accuracy or a high efficiency regime. As shown in Fig. 2, for the same task we can obtain models with different accuracies and percentages of task-specific parameters.

Multi-Task Learning (MTL). MTL focuses on learning a diverse set of tasks in the same visual domain simultaneously by sharing information and computation, usually in the form of layers shared across all tasks and specialized branches for specific tasks [14,32]. A few methods have attempted to learn multi-branch network architectures [20,46] and some methods have sought to find sharing parameters among task-specific models [8, 26, 37]. A closely related work is AdaShare [45], which learns a task-specific policy that selectively chooses which layers to execute for a given task in the multitask network. They use Gumbel Softmax Sampling [12, 21] to learn the layer sharing policy jointly with the network parameters through standard back-propagation. Since this approach skips subset of layers based on the task, it can only be applied to architectures where the input and output dimension of each layer is constant. This limits its ability to leverage pretrained models and does not support continual learning (once the layer sharing policy is learned, AdaShare samples the architecture from the policy and retrains the model from scratch).

Incremental Learning. Related to MDL is the problem of incremental learning. Here, the goal is to start with a few classes and incrementally learn more classes as more data becomes available. There are two approaches in this regard, methods that add extra capacity [39], [48] (layer, filter, etc.) and methods that do not [3, 13, 19, 35]. Methods that do not add extra capacity attempt to mitigate catastrophic forgetting by either using a replay buffer [3, 35] or minimizing changes to the weights [13]. Similar to our method, [39,48] add capacity to the network to accommodate new tasks and prevent catastrophic forgetting. Progressive network [39] adds an entire network of parameters while Side-Tune [48] adds a smaller fixed-size network. Adding fixed capacity independent of the downstream task is sub-optimal and unlike these methods TAPS adaptively adds capacity based on the downstream task and base network. Further, the goal of TAPS differs from incremental learning in that it starts with a pre-trained base model and learns new tasks or domains as opposed to adding new classes from a similar domain.

3. Approach

Given a pre-trained deep neural network with L layers of weights and a set of K target tasks $\mathcal{T} = \{T_1, T_2, ..., T_K\}$, for each task we want to select the minimal necessary subset of layers that needs to be tuned to achieve the best (or close to the best) performance. This allows us to learn new tasks incrementally while adding the fewest new parameters. In principle, this requires a combinatorial search over 2^L possible subsets. The idea of Task Adaptive Parameter Sharing (TAPS) is to relax the combinatorial problem into a continuous one, which will ultimately give us a simple joint loss function to find both the optimal task-specific layers to tune and optimize parameters of those layers. An overview of our approach is shown in Fig. 1.

Weight parametrization. We first introduce a scoring parameter s_i for each shared layer, where i = 1, ..., L. We then reparametrize the weights of each layer as:

$$w_i = \bar{w}_i + I_\tau(s_i)\,\delta w_i,\tag{1}$$

where \bar{w}_i are the (shared) weights of the pre-trained network and δw_i is a trainable parameter which describes a task-specific perturbation of the base network. The crucial component is the indicator function $I_{\tau}(s_i)$ defined by

$$I_{\tau}(s_i) = \begin{cases} 1 & \text{if } s_i \ge \tau, \\ 0 & \text{otherwise.} \end{cases}$$
(2)

for some threshold τ . Hence, when $s_i \geq \tau$, the layer is transformed to a task-specific layer, and consequently will make its parameters task-specific. On the other hand, for $s_i < \tau$ the layer is the same as the base network and no new parameters are introduced.

The same approach can be used for different architecture and layer types, whether linear, convolutional, or attention. In the latter case, we add task-specific parameters to the query-key-value matrices as well as the projection layers.

Joint optimization. Given the parametization in Eq. (1), we can recast the initial combinatorial problem as a joint optimization problem over weight deltas and scores:

$$(\delta \mathbf{w}, \mathbf{s}) = \arg \min_{\mathbf{w}, \mathbf{s}} \mathcal{L}_D(\mathbf{w}) + \frac{\lambda}{L} \sum_{i=1}^{L} |s_i|, \qquad (3)$$

where $\mathbf{s} = (s_1, \ldots, s_L)$, $\delta \mathbf{w} = (\delta w_1, \ldots, \delta w_L)$, $\mathbf{w} = (w_1, \ldots, w_L)$ and we denote with $L_D(\mathbf{w})$ the loss of the model on the dataset D. The first term of Eq. (3) tries to optimize the task specific parameters to achieve the best performance on the task, while the second term is a sparsity inducing regularizer on s which penalizes having a large s_i , and encourages sharing layers rather than introducing new task specific parameters.

Straight-through gradient estimation. While the optimization problem in Eq. (3) captures the original problem, it cannot be directly optimized with stochastic gradient descent since the gradient of the indicator function $I_{\tau}(s)$ is zero at almost all points (and undefined at τ). To make the problem learnable, we use a straight-through gradient estimator [1]. That is, we modify the backward pass and use:

$$\nabla_{s_i} w_i = \delta w_i,$$

rather than $\nabla_{s_i} w_i = 0$, corresponding to computing the derivative of the function $w_i = \bar{w}_i + s_i \delta w_i$ rather than $w_i = \bar{w}_i + I_{\tau}(s_i) \delta w_i$.

Joint MTL. A natural question is if, rather than using a generic pretrained model, we can learn a base network optimized for multi-task learning. In particular, is there a pretrained representation that reduces the number of task-specific layers that need to be learned to obtain optimal performance? To answer the question, we note that if data from multiple tasks is available simultaneously at training time, we can optimize Eq. (1) jointly across all downstream tasks for both the base weights \bar{w}_i (which will be shared between all tasks) and the task specific δw_i . The loss function becomes:

$$(\bar{\mathbf{w}}, \delta \mathbf{w}_1, \dots, \delta \mathbf{w}_K, \mathbf{s}_1, \dots, \mathbf{s}_K) = \arg\min_{\bar{\mathbf{w}}, \delta \mathbf{w}^k, \mathbf{s}} \sum_{k=1}^K \left(\mathcal{L}_{D_k}(\bar{\mathbf{w}}, \delta \mathbf{w}^k) + \frac{\lambda}{L} \sum_{i=1}^L |s_i^k| \right), \quad (4)$$

where K is the total number of tasks, $\bar{\mathbf{w}}$ is shared between all tasks and $\delta \mathbf{w}_k$ and \mathbf{s}_k are task specific parameters. This loss encourages learning common weights $\bar{\mathbf{w}}$ in such a way that the number of task specific parameters is minimized, due to the L_1 penalty on s. In Sec. 4.2 we show that the joint multi-task variant of TAPS does increase weight sharing without loss in accuracy. In particular, the number of task-specific parameters is significantly reduced in the joint multi-task training setting with respect to incremental multi-task training.

A limitation of the joint multi-task variant of TAPS and other joint MTL methods [45] is that the memory footprint during training increases linearly with the number of tasks. Our solution is to learn a single network which is trained jointly on all tasks, with task specific classifiers. Then train with the incremental variant of TAPS (Eq. 3) to adapt the jointly trained base network to each task. This approach achieves comparable accuracy and parameter sharing with the joint variant, while requiring constant memory during training. For comparison between the standard formulation and memory efficient variation see appendix D.

Batch Normalization. Learning task specific batch normalization layers improves accuracy on average by 2 - 3% (as large as 10% in some cases), while adding only a small

amount of parameters (.06% for ResNet-34 model). For this reason, we follow the same setup as most methods and always learn task-specific batch-norm parameters.

4. Experiments

In this section, we compare TAPS with existing methods in two settings: incremental MTL (Sec. 4.1) and joint MTL (Sec. 4.2). The details are as follows.

4.1. Incremental MTL

In this scenario, methods adapt the pre-trained model for each task individually and combine them to get a single model that works on every domain. This approach is efficient during training in terms of both speed and memory as it can be parallelized and only need at most $2\times$ the parameters. Alternatively, all the tasks could interact and learn common weights, which is the joint multi-domain scenario described in Sec. 4.2.

Datasets. We show results on two benchmarks. One is the standard benchmark used in [9, 23–25] which consists of 5 datasets: Flowers [30], Cars [15], Sketch [6], CUB [47] and WikiArt [40]. Following [2], we refer to this benchmark as ImageNet-to-Sketch. For dataset splits, augmentation, crops, and other aspects, we use the same setting as [23]. Our second benchmark is the Visual Decathlon Challenge [33]. This challenge consists of 10 tasks which include the following datasets: ImageNet [38], Aircraft [22], CIFAR-100 [16], Describable textures [4], Daimler pedestrian classification [28], German traffic signs [43], UCF-101 Dynamic Images [42], SVHN [29], Omniglot [17], and Oxford Flowers [30]. For details about the datasets and their augmentation see appendix A.

Methods of Comparison. Our paragon is fine-tuning the entire network separately for each task, resulting in the best performance at the cost of no weight sharing. Our baseline is the fixed feature extractor, which typically gives the worst performance and shares all layers. In the incremental multi-task setting we compare our method with Piggyback [23], SpotTune [9], PackNet [24], and Residual Adapters [34].

Metrics. We report the top-1 accuracy on each task and the S-score for the Visual Decathlon challenge as proposed in [33]. In addition, we report the total percentage of additional parameters and task specific layers needed for all tasks. The individual parameter counts are available in C.2. Methods [23–25] that use a binary mask for their algorithm report the theoretical total number of bits (e.g., 32 for floats, 1 for boolean) required for storage rather than reporting the total number of parameters. However, as [23] notes, depending on the hardware, the actual storage cost in memory may vary (e.g., booleans are usually encoded as 8-bits). To establish parity between different reporting structures, we

report the total number of parameters used without normalization and the normalized count (assuming that a boolean parameter can be stored as 8-bits).

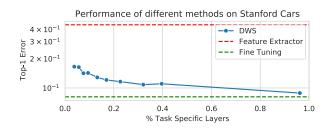


Figure 2. Accuracy vs Task Specific Layers: Accuracy vs percentage of task specific layers for the Cars dataset is shown. Varying λ gives a variety of configuration. With even a very few task specific layers (high λ), we perform significantly better than the feature extraction baseline. Our method also reaches the fine-tune performance but needs a significant number of task specific layers.

Training details. We use an ImageNet pre-trained ResNet-50 [10] model as our base model for ImageNet-to-Sketch. We train TAPS for 30 epochs with batch size 32 on a single GPU. For the fine-tuning paragon we report the best performance for the learning rates $lr \in \{0.001, 0.005\}$.

For TAPS use the SGD optimizer with no weight decay. We sweep over $\lambda \in \{0.25, 0.5, 0.75\}$. Similarly, for the baseline, we report the result for the best learning rate in $\{0.01, 0.005\}$. We fix the threshold, $\tau = 0.1$, for all datasets and use the cosine annealing learning rate scheduler.

In addition to ResNet-50, we also apply TAPS to DenseNet-121 [11] and Vision Transformers [5]. To the best of our knowledge, we are the first to provide results for the transformer based architecture. The details of the training for these settings can be found in the B.1.

For the Visual Decathlon challenge, we use the WideResNet-28 as in [33], which is also referred to as ResNet-26 in [9]. Following existing work, we use a learning rate of 0.1 with weight decay of 0.0005 and train the network for 120 epochs. We report our results for $\lambda \in \{0.25, 0.5, 1.0\}$. Like existing methods [9, 33, 34], we report our accuracy on the test set while training on the training and validation dataset. We also calculate the *S*-Score to make a consolidated ranking of our method.

Results on ImageNet-to-Sketch. Tab. 1 shows the comparison of our method with existing approaches on ImageNetto-Sketch. Average accuracy over 3 runs of our method and fine-tuning are reported. TAPS outperforms Piggyback and Packnet across all 5 datasets, Spot-Tune for 3 out of the 5 datasets, WTPB and BA² for 4 out of 5 datasets. We also note that TAPS uses, on average, only 57% of the parameters that Spot-Tune does. We do not outperform existing methods on the Cars dataset. Indeed, for this dataset the best results are obtained with $\lambda = 0.0$ (see Fig. 2), suggesting that most layers needs to be adapted for optimal performance. We report the number of parameters used for each task in appendix C.2. In general, we perform significantly better in terms of accuracy compared to methods that are parameter efficient, while we achieve the same performance as methods that are designed for accuracy, but at a fraction of the parameter cost.

Task specific layers. In Fig. 3, we show the layers that are task specific for the different datasets. As expected, the final convolutional layers are always adapted. This corresponds to the common practice of freezing the initial 3 out of the 4 blocks of the ResNet-50 model and fine-tuning the last block. But, interestingly, we see that some of the middle layers are also always active. For instance, layer 26 is often adapted as a task specific layer. Specifically for the Sketch task which has differing low-level features compared to ImageNet, the first convolution layer is consistently considered as task-specific. We see this is the case across varying values of λ , which aligns with the intuition that initial layers of ResNet should be retrained when transferring to a domain with different low-level features. A detailed figure of the task-specific layers for the Sketch task can be found in appendix 6.

Effect of choice of pre-trained model. To analyze the effect of using different pre-trained models, we replaced the base ImageNet model with a Places-365 model and applied TAPS on the datasets listed in Tab. 1. We notice changes both in task specific layers and in the performance. The number of task specific layers increases for every task, in particular the average percentage of task specific layers grows from 25.91% to 36.60%. We hypothesize that the Places-365 pre-training may not be well suited for object classification, so more layers need to be tuned. Supporting this, we also see a drop 2.77% in average accuracy across the datasets (see 7 for details). These observations are consistent with the findings in [23].

Effect of Architecture Choice. To demonstrate that TAPS is agnostic to architecture, we evaluate it on DenseNet-121 [11]. We show the performance of our method compared to fine-tuning and Piggyback in Tab. 3 and parameters in Tab. 2. The number of task-specific layers are high in DenseNet-121 compared to ResNet-50. We conjecture that because of the extra skip connections, changing a single layer has more impact on the output compared to the ResNet model.

Transformers. We show results of our method on the transformer architecture. Here, we use the ViT-S/16 model [44] (see **B.1** for the training details). In Tab. 3 we report the performance of our method and parameters in Tab. 2. For the transformer architecture, the performance is better than

Table 1. **Performance of various method using a ResNet-50 model on ImageNet-to-Sketch benchmark**. Accuracy for different methods are shown for the different datasets. For TAPS and fine-tuning, we report the average accuracy over three runs. We report the total number of paramters (when available) and in parenthesis the data-type normalized parameter count. Numbers in bold denote the best performing method (other than fine-tuning) for each dataset. For Packnet, the arrow indicates the order of adding tasks.

	Param Count	Flowers	WikiArt	Sketch	Cars	CUB
Fine-Tuning	6×	95.73	78.02	81.83	91.89	83.61
Feature Extractor	$1 \times$	89.14	61.74	65.90	55.52	63.46
Piggyback [23]	$6 \times (2.25 \times)$	94.76	71.33	79.91	89.62	81.59
Packnet [24] \rightarrow	(1.60×)	93.00	69.40	76.20	86.10	80.40
Packnet [24] \leftarrow	(1.60×)	90.60	70.3	78.7	80.0	71.4
Spot-tune [9]	$7 \times (7 \times)$	96.34	75.77	80.2	92.4	84.03
WTPB [25]	$6 \times (2.25 \times)$	96.50	74.8	80.2	91.5	82.6
BA ² [2]	$3.8 \times (1.71 \times)$	95.74	72.32	79.28	92.14	81.19
TAPS	4.12×	96.68	76.94	80.74	89.76	82.65




Figure 3. **Task specific layers for different datasets.** Each row shows the 53 convolution layers of ResNet-50 layers for different datasets. Layer 0 is closest to the input, while layer 52 is closest to the classifier. Layers shown in yellow are shared with the ImageNet pre-trained model while layers shown in color are task specific weights. We see that most tasks specific layers are toward the classifier.

Table 2. **Percentage of additional parameters and layers.** The percentage of task specific parameters and layers needed for each dataset across network architectures is shown. Numbers in bold denote the lowest across architectures. ViT-S/16 uses the least number of extra parameters, while ResNet-50 adds the least number of task specific layers.

Table 3. Accuracy of various methods across architectures and datasets. Classification accuracy for various methods is shown across different datasets and architectures. The ViT-S/16 model has the highest accuracy, across datasets. TAPS is able to match the fine-tuning performance for ViT-S/16 and is about 1-2% away for DenseNet-121.

WikiArt

77.0

70.4

73.6

82.6

82.3

Sketch

81.1

79.7

80.2

81.9

82.2

Cars

89.5

89.1

88.0

89.2

88.7

CUB

82.6

80.5

80.9

88.9

88.4

Flowers

95.6

94.7

95.8

99.3

99.1

DenseNet-121 Fine-Tuning

Piggyback

ViT-S/16 Fine-Tuning

TAPS

TAPS

	Flowers	WikiArt	Sketch	Cars	CUB							
Percentage of A	Percentage of Additional Parameters											
DenseNet-121	80.2	41.2	58.5	50.4	43.8							
ViT-S/16	41.3	30.4	24.1	26.1	41.3							
ResNet-50	65.5	52.8	75.9	41.9	70.6							
Percentage of Task Specific Layers												
DenseNet-121	69.4	22.5	41.1	28.3	23.9							
ViT-S/16	54.2	20.8	22.9	37.5	54.2							
ResNet-50	22.6	20.8	43.4	14.5	28.3							

CNNs as expected. We also notice that fewer parameters

are made task specific compared to CNNs. Although we

be adapted, whereas MLP layers are fixed. This shows that TAPS can dynamically adapt in nontrivial ways to different architectures without any hand-crafted prior.

use more task specific layers, the layers that are adapted have fewer parameters. We show the layers that are task specific in Fig. 4. From this figure we see that the layers that are adapted to be task specific for transformers follow a very different pattern from those of CNNs. While in the latter, lower layers tend to be task agnostic, and final layers task-specific, this is not the case for transformers. Here, layers throughout the whole network tend to be adapted to the task. Moreover, attention and projection layers tend to

Visual Decathlon. Tab. 4 shows that for $\lambda = 0.25$, our method achieves the second highest S-score, without any dataset-specific hyper-parameter tuning. For this λ , we use half the number of parameters as Spot-Tune while performing better in 6/10 datasets and also have a higher mean score. All variants of our method outperform Res. Adapt., Deep Adapt., Piggyback. Moving from $\lambda = 0.25$ to $\lambda =$

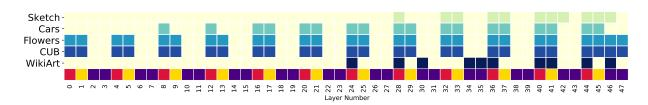


Figure 4. Task specific layers for different datasets for the ViT model. The figure shows the task specific layers that are active for different datasets. Each rows shows the different layers that are present in a ViT model. Layer 0 is closest to the input. Layers shown in yellow are shared with the ImageNet pre-trained model. The last row shows the type of layer and is denoted in color. Here crimson denotes the Query-Key-Value in the attention layer, gold denotes the projection layer and purple denotes the MLP layer. Unlike CNNs, we see that the fine-tuning strategy is very different. Instead of freezing blocks, we need to freeze the MLP layers.

1.0, we further reduce the number of task specific layers by half while increasing the mean error only by 1%. At $\lambda = 1$, we we outperform Piggyback while using lesser total number of parameters and storage space of the models, even considering that Piggyback uses Boolean parameters.

To analyze what layers are being used we plot the active layers at the highest compression ($\lambda = 1$) in Fig. 5. For all datasets, the number of task-specific layers is small, with Omniglot requiring the most layers, while DPed and GTSR require the least. In fact, for the latter datasets, no taskspecific layers are required outside of updating the batch norm layers (which leads to a significant boost in performance compared to fixed feature extraction). Again, we note that TAPS can easily find complex nonstandard sharing schemes for each dataset, which would otherwise have required an expensive combinatorial search.

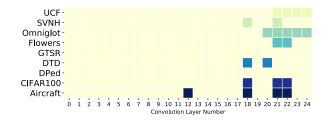


Figure 5. Task specific layers for Visual Decathalon. Each row shows the task specific layers for different datasets ($\lambda = 1.0$). For two datasets: DPed and GTSR, no task-specific parameters are needed. The performance improves solely due to updating the batch norm parameters.

4.2. Joint Multi-Task Learning

Setting. We compare TAPS with AdaShare [45] in the joint MTL setting, where multiple tasks are learned together with (selectively) shared backbones and independent task heads. We follow the same setting as AdaShare, *i.e.*, datasets and network for a fair comparison. Specifically, we compare performance on the DomainNet datasets [31] with ResNet-34. This dataset contains the same labels across 6 domains

and is an excellent candidate for MTL learning as there are opportunities for sharing as well as task competition.

To analyze the difference between TAPS and AdaShare, we further compare them in the incremental MTL setting, where each task is learned independently (K = 1). We also include full fine-tuning as a baseline. Detailed training settings can be found in the **B**.2.

Select-or-Skip vs Add-or-Not. As shown in Table 5, TAPS outperforms AdaShare in both the incremental and joint multi-task settings across all six domains. This may partly be due to AdaShare's select-or-skip strategy, which effectively reduces the number of residual blocks of the network. TAPS, on the other hand, replaces layers with task-specific versions without altering the model capacity, which results in performance closer to full fine-tuning. To verify whether a larger network will improve AdaShare's performance, we perform the same incremental experiment with ResNet-50. Surprisingly, AdaShare with ResNet-50 has a slightly lower performance than its ResNet-34 version, suggesting that capacity might not be a limiting issue for the method.

Incremental Training vs Joint Training. As shown in Table 5, full fine-tuning for each task often yields the best performance and significantly outperforms the joint fine-tuning version. This suggests that *task competition* exists among the domains and only one domain (ClipArt) benefits from the joint training. When Adashare is trained with the incremental setting, we also see an increase in performance compared to the joint fine-tuning version. However, both methods come at the cost of weights sharing among tasks and a linear increase of the total model size. For TAPS, we see the performance is relatively stable when switching from joint training to incremental training and is close to the performance of fine-tuning.

Parameter and Training Efficiency. In the incremental setting, TAPS is 18% more parameter efficient compared to Adashare while performs 2.18% better on average. In this setting, AdaShare modifies the weights of existing layers and *no* layers are shared across tasks. Parameter savings here come from skipped blocks. Conversely, in the

Table 4. Accuracy of various methods on the Visual Decathlon Challenge datasets. Accuracy for each dataset, the mean accuracy across all datasets and the S-Score [33] is shown. TAPS has the second best S-Score at almost half the parameters of the best method. Our method can tradeoff accuracy vs additional parameters. We report the total number of parameters and in parenthesis the data-type normalized parameter count.

Method	Params	Airc.	C100	DPed	DTD	GTSR	Flwr.	Oglt.	SVHN	UCF	Mean	S-Score
Fixed Feature [34]	1×	23.3	63.1	80.3	45.4	68.2	73.7	58.5	43.5	26.8	54.3	544
FineTuning [34]	10×	60.3	82.1	92.8	55.5	97.5	81.4	87.7	96.6	51.2	76.5	2500
Res. Adapt. [33]	2×	56.7	81.2.	93.9	50.9	97.1	66.2	89.6	96.1	47.5	73.9	2118
DAM [36]	2.17×	64.1	80.1	91.3	56.5	98.5	86.1	89.7	96.8	49.4	77.0	2851
PA [34]	$2\times$	64.2	81.9	94.7	58.8	99.4	84.7	89.2	96.5	50.9	78.1	3412
Piggyback [23]	$10 \times (3.25 \times)$	65.3	79.9	97.0	57.5	97.3	79.1	87.6	97.2	47.5	76.6	2838
WTPB [25]	$10 \times (3.25 \times)$	52.8	82.0	96.2	58.7	99.2	88.2	89.2	96.8	48.6	77.2	3497
$BA^{2}[2]$	6.13× (2.28×)	49.9	78.1	95.5	55.1	99.4	86.1	88.7	96.9	50.2	75.7	3199
Spot-tune [9]	11×	63.9	80.5	96.5	57.1	99.5	85.2	88.8	96.7	52.3	78.1	3612
TAPS (λ=0.25)	5.24×	66.58	81.76	97.07	58.83	99.07	86.99	88.79	95.72	51.92	78.70	3533
TAPS (λ =0.50)	3.88×	62.05	81.74	97.13	57.02	98.40	85.80	88.96	95.62	49.06	77.61	3180
TAPS (λ =0.75)	3.43×	62.62	81.07	95.77	57.34	98.61	85.67	89.00	95.65	49.56	77.56	3096
TAPS (λ =1.0)	3.13×	63.43	81.04	96.99	58.19	98.38	84.08	89.16	94.99	51.10	77.77	3088

Table 5. **TAPS vs AdaShare**. The accuracy of methods on the DomainNet dataset in both joint and incremental MTL settings is shown. All results are obtained with ResNet-34 unless stated otherwise. Bold numbers represent the higher accuracy between TAPS and AdaShare. Numbers with underline denote the best performing method in each setting. TAPS outperforms AdaShare in both settings. The Params column measures the total parameters for supporting all tasks in comparison with the single base model.

MTL Setting	Method	Params	Real	Painting	Quickdraw	Clipart	Infograph	Sketch	Mean
	Fine-tuning	1×	75.01	66.13	54.72	75.00	36.35	65.55	62.12
Joint	AdaShare	$1 \times$	76.90	67.90	61.17	75.88	31.52	63.96	62.88
	TAPS	1.46×	<u>78.91</u>	<u>67.91</u>	<u>70.18</u>	76.98	<u>39.30</u>	<u>67.81</u>	<u>66.84</u>
	Fine-tuning	6×	<u>81.51</u>	<u>69.90</u>	<u>73.17</u>	74.08	40.38	<u>67.39</u>	<u>67.73</u>
Incremental	AdaShare	5.73×	79.39	65.74	68.15	74.45	34.11	64.15	64.33
	AdaShare ResNet-50	4.99×	78.71	64.01	67.00	73.07	31.19	63.40	62.90
	TAPS	4.90×	80.28	67.28	71.79	<u>74.85</u>	38.21	66.66	66.51

joint MTL setting, AdaShare is more parameter efficient, as no new parameters are introduced. However, this leads to performance degradation. TAPS performs uniformly better while introducing $0.46 \times$ more task-specific parameters.

As for training efficiency, AdaShare learns the select-orskip policy first, which optimizes both weights and policy scores alternatively. After the policy learning phase, multiple architectures are sampled and retrained to get the best performance. This two-phase learning process increases the training cost significantly in comparison with TAPS, which has very little overhead compared to standard fine-tuning.

5. Limitations

A limitation of TAPS is that tasks do not share taskspecific layers with each other, *i.e.*, new tasks either learn their own task-specific parameters or share with the pretrained model. The joint training approach we propose mitigates this issue by learning parameters common to all tasks. However, new tasks added incrementally still cannot share parameters with others. Retraining the network on all tasks becomes infeasible as the number of tasks grow. We leave this aspect of parameter sharing as future work.

6. Conclusion

We have presented Task Adaptive Parameter Sharing, a simple method to adapt a base model to a new task by modifying a small task-specific subset of layers. We show that we are able to learn which layers to share differentiably using a straight-through estimator with gating over task-specific weight deltas. Our experimental results show that, TAPS retains high accuracy on target tasks using taskspecific parameters. TAPS is agnostic to the particular architecture used, as seen in our results with ResNet-50, ResNet-34, DenseNet-121 and ViT models. We are able to discover standard and unique fine-tuning schemes. Furthermore, in the MTL setting we are able to avoid task competition by using task specific weights.

References

- Yoshua Bengio, Nicholas Léonard, and Aaron Courville. Estimating or propagating gradients through stochastic neurons for conditional computation. *arXiv preprint arXiv:1308.3432*, 2013. 4
- [2] Rodrigo Berriel, Stephane Lathuillere, Moin Nabi, Tassilo Klein, Thiago Oliveira-Santos, Nicu Sebe, and Elisa Ricci. Budget-aware adapters for multi-domain learning. In *Proceedings of the IEEE/CVF International Conference on Computer Vision (ICCV)*, October 2019. 2, 4, 6, 8, 11
- [3] Arslan Chaudhry, Marc'Aurelio Ranzato, Marcus Rohrbach, and Mohamed Elhoseiny. Efficient lifelong learning with agem. In *ICLR*, 2019. 3
- [4] M. Cimpoi, S. Maji, I. Kokkinos, S. Mohamed, and A. Vedaldi. Describing textures in the wild. In *Proceedings of the IEEE Conf. on Computer Vision and Pattern Recognition (CVPR)*, 2014. 4, 11
- [5] Alexey Dosovitskiy, Lucas Beyer, Alexander Kolesnikov, Dirk Weissenborn, Xiaohua Zhai, Thomas Unterthiner, Mostafa Dehghani, Matthias Minderer, Georg Heigold, Sylvain Gelly, Jakob Uszkoreit, and Neil Houlsby. An image is worth 16x16 words: Transformers for image recognition at scale, 2020. 5
- [6] Mathias Eitz, James Hays, and Marc Alexa. How do humans sketch objects? ACM Transactions on Graphics (TOG), 31:1 - 10, 2012. 4
- [7] Mathias Eitz, James Hays, and Marc Alexa. How do humans sketch objects? ACM Trans. Graph. (Proc. SIGGRAPH), 31(4):44:1–44:10, 2012. 11
- [8] Yuan Gao, Jiayi Ma, Mingbo Zhao, Wei Liu, and Alan L Yuille. Nddr-cnn: Layerwise feature fusing in multi-task cnns by neural discriminative dimensionality reduction. In *Proceedings of the IEEE/CVF Conference on Computer Vision and Pattern Recognition*, pages 3205–3214, 2019. 3
- [9] Yunhui Guo, Honghui Shi, Abhishek Kumar, Kristen Grauman, Tajana Rosing, and Rogerio Feris. Spottune: transfer learning through adaptive fine-tuning. In *Proceedings of the IEEE/CVF Conference on Computer Vision and Pattern Recognition*, pages 4805–4814, 2019. 1, 2, 4, 5, 6, 8, 11
- [10] Kaiming He, X. Zhang, Shaoqing Ren, and Jian Sun. Deep residual learning for image recognition. 2016 IEEE Conference on Computer Vision and Pattern Recognition (CVPR), pages 770–778, 2016. 5
- [11] Gao Huang, Zhuang Liu, Laurens van der Maaten, and Kilian Q Weinberger. Densely connected convolutional networks. In Proceedings of the IEEE Conference on Computer Vision and Pattern Recognition, 2017. 5
- [12] Eric Jang, Shixiang Gu, and Ben Poole. Categorical reparameterization with gumbel-softmax. *arXiv preprint arXiv:1611.01144*, 2016. **3**
- [13] James Kirkpatrick, Razvan Pascanu, Neil Rabinowitz, Joel Veness, Guillaume Desjardins, Andrei A. Rusu, Kieran Milan, John Quan, Tiago Ramalho, Agnieszka Grabska-Barwinska, Demis Hassabis, Claudia Clopath, Dharshan Kumaran, and Raia Hadsell. Overcoming catastrophic forgetting in neural networks. *Proceedings of the National Academy of Sciences*, 114(13):3521–3526, 2017. 3

- [14] Iasonas Kokkinos. Ubernet: Training a universal convolutional neural network for low-, mid-, and high-level vision using diverse datasets and limited memory. In *CVPR*, pages 6129–6138, 2017. 3
- [15] Jonathan Krause, Michael Stark, Jia Deng, and Li Fei-Fei. 3d object representations for fine-grained categorization. 2013 IEEE International Conference on Computer Vision Workshops, pages 554–561, 2013. 4, 11
- [16] Alex Krizhevsky, Geoffrey Hinton, et al. Learning multiple layers of features from tiny images. 2009. 4, 11
- [17] Brenden M Lake, Ruslan Salakhutdinov, and Joshua B Tenenbaum. Human-level concept learning through probabilistic program induction. *Science*, 350(6266):1332–1338, 2015. 4, 11
- [18] Yanghao Li, Naiyan Wang, Jianping Shi, Jiaying Liu, and Xiaodi Hou. Revisiting batch normalization for practical domain adaptation. arXiv preprint arXiv:1603.04779, 2016. 1
- [19] Zhizhong Li and Derek Hoiem. Learning without forgetting. *IEEE transactions on pattern analysis and machine intelli*gence, 40(12):2935–2947, 2017. 3
- [20] Yongxi Lu, Abhishek Kumar, Shuangfei Zhai, Yu Cheng, Tara Javidi, and Rogerio Feris. Fully-adaptive feature sharing in multi-task networks with applications in person attribute classification. In *Proceedings of the IEEE conference* on computer vision and pattern recognition, pages 5334– 5343, 2017. 3
- [21] Chris J Maddison, Andriy Mnih, and Yee Whye Teh. The concrete distribution: A continuous relaxation of discrete random variables. *arXiv preprint arXiv:1611.00712*, 2016.
 3
- [22] S. Maji, J. Kannala, E. Rahtu, M. Blaschko, and A. Vedaldi. Fine-grained visual classification of aircraft. Technical report, 2013. 4, 11
- [23] Arun Mallya, Dillon Davis, and Svetlana Lazebnik. Piggyback: Adapting a single network to multiple tasks by learning to mask weights. In *Proceedings of the European Conference on Computer Vision (ECCV)*, pages 67–82, 2018. 1, 2, 4, 5, 6, 8, 11
- [24] Arun Mallya and Svetlana Lazebnik. Packnet: Adding multiple tasks to a single network by iterative pruning. In Proceedings of the IEEE conference on Computer Vision and Pattern Recognition, pages 7765–7773, 2018. 2, 4, 6, 11
- [25] Massimilano Mancini, Elisa Ricci, Barbara Caputo, and Samuel Rota Bulò. Adding new tasks to a single network with weight transformations using binary masks. In Proceedings of the European Conference on Computer Vision (ECCV) Workshops, September 2018. 2, 4, 6, 8
- [26] Ishan Misra, Abhinav Shrivastava, Abhinav Gupta, and Martial Hebert. Cross-stitch networks for multi-task learning. In Proceedings of the IEEE conference on computer vision and pattern recognition, pages 3994–4003, 2016. 3
- [27] Pedro Morgado and Nuno Vasconcelos. Nettailor: Tuning the architecture, not just the weights. In Proceedings of the IEEE/CVF Conference on Computer Vision and Pattern Recognition, pages 3044–3054, 2019. 2
- [28] Stefan Munder and Dariu M Gavrila. An experimental study on pedestrian classification. *IEEE transactions on pattern*

analysis and machine intelligence, 28(11):1863–1868, 2006. 4, 11

- [29] Yuval Netzer, Tao Wang, Adam Coates, Alessandro Bissacco, Bo Wu, and Andrew Y Ng. Reading digits in natural images with unsupervised feature learning. 2011. 4, 11
- [30] Maria-Elena Nilsback and Andrew Zisserman. Automated flower classification over a large number of classes. 2008 Sixth Indian Conference on Computer Vision, Graphics & Image Processing, pages 722–729, 2008. 4, 11
- [31] Xingchao Peng, Qinxun Bai, Xide Xia, Zijun Huang, Kate Saenko, and Bo Wang. Moment matching for multi-source domain adaptation. In *Proceedings of the IEEE/CVF International Conference on Computer Vision*, pages 1406–1415, 2019. 7, 11
- [32] Rajeev Ranjan, Vishal M Patel, and Rama Chellappa. Hyperface: A deep multi-task learning framework for face detection, landmark localization, pose estimation, and gender recognition. *IEEE transactions on pattern analysis and machine intelligence*, 41(1):121–135, 2017. 3
- [33] Sylvestre-Alvise Rebuffi, Hakan Bilen, and Andrea Vedaldi. Learning multiple visual domains with residual adapters. *arXiv preprint arXiv:1705.08045*, 2017. 1, 2, 4, 5, 8, 11
- [34] Sylvestre-Alvise Rebuffi, Hakan Bilen, and Andrea Vedaldi.
 Efficient parametrization of multi-domain deep neural networks. In *Proceedings of the IEEE Conference on Computer Vision and Pattern Recognition*, pages 8119–8127, 2018. 2, 4, 5, 8, 11
- [35] Sylvestre-Alvise Rebuffi, Alexander Kolesnikov, Georg Sperl, and Christoph H. Lampert. icarl: Incremental classifier and representation learning. In 2017 IEEE Conference on Computer Vision and Pattern Recognition (CVPR), pages 5533–5542, 2017. 3
- [36] Amir Rosenfeld and John K Tsotsos. Incremental learning through deep adaptation. *IEEE transactions on pattern analysis and machine intelligence*, 42(3):651–663, 2018. 2, 8
- [37] Sebastian Ruder, Joachim Bingel, Isabelle Augenstein, and Anders Søgaard. Latent multi-task architecture learning. In *Proceedings of the AAAI Conference on Artificial Intelligence*, volume 33, pages 4822–4829, 2019. 3
- [38] Olga Russakovsky, Jia Deng, Hao Su, Jonathan Krause, Sanjeev Satheesh, Sean Ma, Zhiheng Huang, Andrej Karpathy, Aditya Khosla, Michael S. Bernstein, Alexander C. Berg, and Li Fei-Fei. Imagenet large scale visual recognition challenge. *International Journal of Computer Vision*, 115:211– 252, 2015. 4, 11
- [39] Andrei A. Rusu, Neil C. Rabinowitz, Guillaume Desjardins, Hubert Soyer, James Kirkpatrick, Koray Kavukcuoglu, Razvan Pascanu, and Raia Hadsell. Progressive neural networks. *ArXiv*, abs/1606.04671, 2016. 1, 3
- [40] Babak Saleh and A. Elgammal. Large-scale classification of fine-art paintings: Learning the right metric on the right feature. ArXiv, abs/1505.00855, 2015. 4
- [41] Babak Saleh and Ahmed Elgammal. Large-scale classification of fine-art paintings: Learning the right metric on the right feature. arXiv preprint arXiv:1505.00855, 2015. 11
- [42] Khurram Soomro, Amir Roshan Zamir, and Mubarak Shah. Ucf101: A dataset of 101 human actions classes from videos in the wild. *arXiv preprint arXiv:1212.0402*, 2012. 4, 11

- [43] Johannes Stallkamp, Marc Schlipsing, Jan Salmen, and Christian Igel. Man vs. computer: Benchmarking machine learning algorithms for traffic sign recognition. *Neural networks*, 32:323–332, 2012. 4, 11
- [44] Andreas Steiner, Alexander Kolesnikov, Xiaohua Zhai, Ross Wightman, Jakob Uszkoreit, and Lucas Beyer. How to train your vit? data, augmentation, and regularization in vision transformers. arXiv preprint arXiv:2106.10270, 2021. 5
- [45] Ximeng Sun, Rameswar Panda, Rogerio Feris, and Kate Saenko. Adashare: Learning what to share for efficient deep multi-task learning. *Neural Information Processing Systems*, 2020. 3, 4, 7, 11
- [46] Simon Vandenhende, Stamatios Georgoulis, Bert De Brabandere, and Luc Van Gool. Branched multi-task networks: deciding what layers to share. arXiv preprint arXiv:1904.02920, 2019. 3
- [47] Catherine Wah, Steve Branson, Peter Welinder, Pietro Perona, and Serge J. Belongie. The caltech-ucsd birds-200-2011 dataset. 2011. 4, 11
- [48] Jeffrey O Zhang, Alexander Sax, Amir Zamir, Leonidas Guibas, and Jitendra Malik. Side-tuning: A baseline for network adaptation via additive side networks. In *Computer Vision–ECCV 2020: 16th European Conference, Glasgow, UK, August 23–28, 2020, Proceedings, Part III 16*, pages 698–714. Springer, 2020. 1, 3