This CVPR paper is the Open Access version, provided by the Computer Vision Foundation. Except for this watermark, it is identical to the accepted version; the final published version of the proceedings is available on IEEE Xplore.

RenderDiffusion: Image Diffusion for 3D Reconstruction, Inpainting and Generation

Titas Anciukevičius^{1,2}, Zexiang Xu², Matthew Fisher², Paul Henderson³, Hakan Bilen¹, Niloy J. Mitra^{2,4}, Paul Guerrero² ¹University of Edinburgh, ²Adobe Research, ³University of Glasglow, ⁴UCL

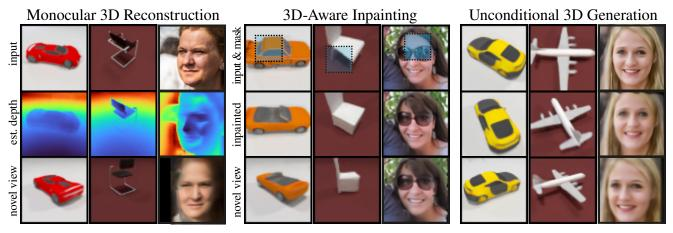


Figure 1. We propose a 3D-aware image diffusion model that can be used for monocular 3D reconstruction, 3D-aware inpainting, and unconditional generation, while being trained with only monocular 2D supervision. Here we show results on ShapeNet and FFHQ.

Abstract

Diffusion models currently achieve state-of-the-art performance for both conditional and unconditional image generation. However, so far, image diffusion models do not support tasks required for 3D understanding, such as viewconsistent 3D generation or single-view object reconstruction. In this paper, we present RenderDiffusion, the first diffusion model for 3D generation and inference, trained using only monocular 2D supervision. Central to our method is a novel image denoising architecture that generates and renders an intermediate three-dimensional representation of a scene in each denoising step. This enforces a strong inductive structure within the diffusion process, providing a 3D consistent representation while only requiring 2D supervision. The resulting 3D representation can be rendered from any view. We evaluate RenderDiffusion on FFHQ, AFHQ, ShapeNet and CLEVR datasets, showing competitive performance for generation of 3D scenes and inference of 3D scenes from 2D images. Additionally, our diffusion-based approach allows us to use 2D inpainting to edit 3D scenes.

1. Introduction

Image diffusion models now achieve state-of-the-art performance on both generation and inference tasks. Compared to alternative approaches (e.g. GANs and VAEs), they are able to model complex datasets more faithfully, particularly for long-tailed distributions, by explicitly maximizing likelihood of the training data. Many exciting applications have emerged in only the last few months, including textto-image generation [49, 55], inpainting [54], object insertion [3], and personalization [53].

However, in *3D* generation and understanding, their success has so far been limited, both in terms of quality and diversity of the results. Some methods have successfully applied diffusion models directly to point cloud or voxel data [35, 67], or optimized a NeRF using a pre-trained diffusion model [48]. This limited success in 3D is due to two problems: first, an explicit 3D representation (e.g., voxels) leads to significant memory demands and affects convergence speed; and more importantly, a setup that requires access to explicit 3D supervision is problematic as 3D model repositories contain orders of magnitude fewer data compared to image counterparts—a particular problem for large diffusion models which tend to be more data-hungry than GANs or VAEs.

Project page: https://github.com/Anciukevicius/ RenderDiffusion

In this work, we present RenderDiffusion - the first diffusion method for 3D content that is trained using only 2D images. Like previous diffusion models, we train our model to denoise 2D images. Our key insight is to incorporate a latent 3D representation into the denoiser. This creates an inductive bias that allows us to recover 3D objects while training only to denoise in 2D, without explicit 3D supervision. This latent 3D structure consists of a triplane representation [8] that is created from the noisy image by an encoder, and a volumetric renderer [37] that renders the 3D representation back into a (denoised) 2D image. With the triplane representation, we avoid the cubic memory growth for volumetric data, and by working directly on 2D images, we avoid the need for 3D supervision. Compared to latent diffusion models that work on a pre-trained latent space [5, 50], working directly on 2D images also allows us to obtain sharper generation and inference results. Note that RenderDiffusion does assume that we have the intrinsic and extrinsic camera parameters available at training time.

We evaluate RenderDiffusion on in-the-wild (FFHQ, AFHQ) and synthetic (CLEVR, ShapeNet) datasets and show that it generates plausible and diverse 3D-consistent scenes (see Figure 1). Furthermore, we demonstrate that it successfully performs challenging inference tasks such as monocular 3D reconstruction and inpainting 3D scenes from masked 2D images, without specific training for those tasks. We show improved reconstruction accuracy over a state-of-the-art method [8] in monocular 3D reconstruction that was also trained with only monocular supervision.

In short, our key contribution is a denoising architecture with an explicit latent 3D representation, which enables us to build **the first 3D-aware diffusion model that can be trained purely from 2D images**.

2. Related Work

Generative models. To achieve high-quality image synthesis, diverse generative models have been proposed, including GANs [1, 18, 27], VAEs [30, 61], independent component estimation [16], and autoregressive models [60]. Recently, diffusion models [22, 58] have achieved state-of-the-art results on image generation and many other image synthesis tasks [15, 23, 29, 34, 56]. Uniquely, diffusion models can avoid mode collapse (a common challenge for GANs), achieve better density estimation than other likelihood-based methods, and lead to high sample quality when generating images. We aim to extend such powerful image diffusion models from 2D image synthesis to 3D content generation and inference.

While many generative models (like GANs) have been extended for 3D generation tasks [21, 40, 41], applying diffusion models on 3D scenes is still relatively an unexplored area. A few recent works build 3D diffusion models using point-, voxel-, or SDF-based representations [13, 24, 32, 35, 38, 67], relying on 3D (geometry) supervision. Except for the concurrent works [13, 38], these methods focus on shape generation only and do not model surface color or texture – which are important for rendering the resulting shapes. Instead, we combine diffusion models with advanced neural field representations, leading to complete 3D content generation. Unlike implicit models [63], our model generates both shape and appearance, allowing for realistic image synthesis under arbitrary viewpoints.

Neural field representations. There has been exponential progress in the computer vision community on representing 3D scenes as neural fields [4,11,37,39,59,64], allowing for high-fidelity rendering in various reconstruction and image synthesis tasks [2, 33, 45, 47, 66]. We utilize the recent triplane based representation [8, 11] in our diffusion model, allowing for compact and efficient 3D modeling with volume rendering.

Recent NeRF-based methods have developed generalizable networks [12, 65] trained across scenes for efficient few-shot 3D reconstruction. While our model is trained only on single-view images, our method can achieve high inference quality comparable to such a method like PixelNeRF [65] that requires multi-view data during training. Several concurrent approaches use 2D diffusion models as priors for this task [14, 20, 68]; unlike ours they cannot synthesise new images or scenes *a priori*.

Neural field representations have also been extended to building 3D generative models [9, 31], where most methods are based on GANs [8, 17, 19, 44]. Two concurrent works – DreamFusion [48] (extending DreamFields [25]) and Latent-NeRF [36] – leverage pre-trained 2D diffusion models as priors to drive NeRF optimization, achieving promising text-driven 3D generation.

We instead seek to build a 3D diffusion model and achieve direct object generation via sampling. Another concurrent work, GAUDI [5], introduces a 3D generative model that first learns a triplane-based latent space using multiview data, and then builds a diffusion model over this latent space. In contrast, our approach only requires single-view 2D images and enables end-to-end 3D generation from image diffusion without pre-training any 3D latent space. Diff-Dreamer [7] casts 3D scene generation as repeated inpainting of RGB-D images rendered from a moving camera; this inpainting uses a 2D diffusion model. However this method cannot generate scenes *a priori*.

3. Method

Our method builds on the successful training and generation setup of 2D image diffusion models, which are trained to denoise input images that have various amounts of added noise [22]. At test time, novel images are generated by applying the model in multiple steps to progressively recover

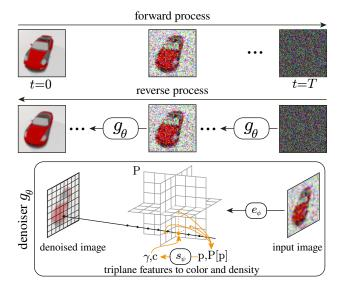


Figure 2. Architecture overview. Images are generated by iteratively applying the denoiser g_{θ} to noisy input images, progressively removing the noise. Unlike traditional 2D diffusion models, our denoiser contains 3D structure in the form of a triplane representation **P** that is inferred from a noisy input image by the encoder e_{ϕ} . A small MLP s_{ψ} converts triplane features at arbitrary sample points into colors and densities that can then be rendered back into a denoised output image using a volumetric renderer.

an image starting from pure noise samples. We keep this training and generation setup, but modify the architecture of the main denoiser to encode the noisy input image into a 3D representation of the scene that is volumetrically rendered to obtain the denoised output image. This introduces an inductive bias that favors 3D scene consistency, and allows us to render the 3D representation from novel viewpoints. Figure 2 shows an overview of our architecture. In the following, we first briefly review 2D image diffusion models (Section 3.1), then describe the novel architectural changes we introduce to obtain a 3D-aware denoiser (Section 3.2).

3.1. Image Diffusion Models

Diffusion models generate an image \mathbf{x}_0 by moving a starting image $\mathbf{x}_T \sim \mathcal{N}(\mathbf{0}, \mathbf{I})$ progressively closer to the data distribution through multiple denoising steps $\mathbf{x}_{T-1}, \ldots, \mathbf{x}_0$.

Forward process. To train the model, noisy images x_1, \ldots, x_T are created by repeatedly adding Gaussian noise starting from a a training image x_0 :

$$q(\mathbf{x}_t | \mathbf{x}_{t-1}) \sim \mathcal{N}(\mathbf{x}_t; \sqrt{1 - \beta_t} \mathbf{x}_{t-1}, \beta_t \mathbf{I}), \qquad (1)$$

where β_t is a variance schedule that increases from $\beta_0 = 0$ to $\beta_T = 1$ and controls how much noise is added in each step. We use a cosine schedule [42] in our experiments. To

avoid unnecessary iterations, we can directly obtain \mathbf{x}_t from \mathbf{x}_0 in a single step using the closed form:

$$q(\mathbf{x}_t | \mathbf{x}_0) = \sqrt{\bar{\alpha}_t} \mathbf{x}_0 + \sqrt{1 - \bar{\alpha}_t} \boldsymbol{\epsilon}$$

with $\boldsymbol{\epsilon} \sim \mathcal{N}(0, \mathbf{I}), \bar{\alpha}_t \coloneqq \prod_{s=1}^t \alpha_s$ and $\alpha_t \coloneqq (1 - \beta_t)$. (2)

Reverse process. The reverse process aims at reversing the steps of the forward process by finding the posterior distribution for the less noisy image x_{t-1} given the more noisy image x_t :

$$q(\mathbf{x}_{t-1}|\mathbf{x}_t, \mathbf{x}_0) \sim \mathcal{N}(\mathbf{x}_{t-1}; \boldsymbol{\mu}_t, \sigma_t^2 \mathbf{I}),$$
(3)
where $\boldsymbol{\mu}_t \coloneqq \frac{\sqrt{\bar{\alpha}_{t-1}}\beta_t}{1-\bar{\alpha}_t}\mathbf{x}_0 + \frac{\sqrt{\alpha_t}(1-\bar{\alpha}_{t-1})}{1-\bar{\alpha}_t}\mathbf{x}_t$
and $\sigma_t^2 \coloneqq \frac{1-\bar{\alpha}_{t-1}}{1-\bar{\alpha}_t}\beta_t.$

Note that \mathbf{x}_0 is unknown (it is the image we want to generate), so we cannot directly compute this distribution, instead we train a denoiser g_θ with parameters θ to approximate it. Typically only the mean $\boldsymbol{\mu}_t$ needs to be approximated by the denoiser, as the variance does not depend on the unknown image \mathbf{x}_0 . Please see Ho et al. [22] for a derivation.

We could directly train a denoiser to predict the mean μ_t , however, Ho et al. [22] show that a denoiser g_θ can be trained more stably and efficiently by directly predicting the total noise ϵ that was added to the original image \mathbf{x}_0 in Eq. 2. We follow Ho et al., but since our denoiser g_θ will also be tasked with reconstructing a 3D version of the scene shown in \mathbf{x}_0 as intermediate representation, we train g_θ to predict \mathbf{x}_0 instead of the noise ϵ :

$$L \coloneqq \|g_{\theta}(\mathbf{x}_t, t) - \mathbf{x}_0\|_1, \tag{4}$$

where L denotes the training loss. Once trained, at generation time, the model g_{θ} can then approximate the mean μ_t of the posterior $q(\mathbf{x}_{t-1}|\mathbf{x}_t, \mathbf{x}_0) = \mathcal{N}(\mathbf{x}_{t-1}; \boldsymbol{\mu}_t, \sigma_t^2 \mathbf{I})$ as:

$$\boldsymbol{\mu}_{t} \approx \frac{1}{\sqrt{\alpha_{t}}} \left(\mathbf{x}_{t} - \frac{1 - \alpha_{t}}{1 - \bar{\alpha}_{t}} (\mathbf{x}_{t} - \sqrt{\bar{\alpha}_{t}} g_{\theta}(\mathbf{x}_{t}, t)) \right).$$
(5)

This approximate posterior is sampled in each generation step to progressively get the less noisy image \mathbf{x}_{t-1} from the more noisy image \mathbf{x}_t .

3.2. 3D-Aware Denoiser

The denoiser g_{θ} takes a noisy image \mathbf{x}_t as input and outputs a denoised image $\tilde{\mathbf{x}}_0$. In existing methods [22, 51], the denoiser g_{θ} is typically implemented by a type of UNet [52]. This works well in the 2D setting but does not encourage the denoiser to reason about the 3D structure of a scene. We introduce a latent 3D representation into the denoiser

based on *triplanes* [8, 46]. For this purpose, we modify the architecture of the denoiser to incorporate two additional components: a *triplane encoder* e_{ϕ} that transforms the input image \mathbf{x}_t , posed using camera view \mathbf{v} , into a 3D triplane representation, and a *triplane renderer* r_{ψ} that renders the 3D triplane representation back into a denoised image $\tilde{\mathbf{x}}_0$, such that,

$$g_{\theta}(\mathbf{x}_t, t, \mathbf{v}) \coloneqq r_{\psi}(e_{\phi}(\mathbf{x}_t, t), \mathbf{v}), \tag{6}$$

where θ denotes the concatenated parameters ϕ and ψ of the encoder and renderer. The output image is a denoised version of the input image, thus it has to be rendered from the same viewpoint. We assume the viewpoint v of the input image to be available. Note that the noise is applied directly to the source/rendered images.

Triplane representation. A triplane representation **P** factorizes a full 3D feature grid into three 2D feature maps placed along the three (canonical) coordinate planes, giving a significantly more compact representation [8, 46]. Each feature map has a resolution of $N \times N \times n_f$, where n_f is the number of feature channels. The feature for any given 3D point **p** is then obtained by projecting the point to each coordinate plane, interpolating each feature map bilinearly, and summing up the three results to get a single feature vector of size n_f . We denote this process of bilinear sampling from **P** as **P**[**p**].

Triplane encoder. The triplane encoder e_{ϕ} transforms an input image \mathbf{x}_t of size $M \times M \times 3$ into a triplane representation of size $N \times N \times 3n_f$, where $N \ge M$. We use the U-Net architecture commonly employed in diffusion models [22] as a basis, but append additional layers (without skip connections) to output feature maps in the size of the triplanes. More architectural details are given in the supplementary material.

Triplane renderer. The triplane renderer r_{ψ} performs volume rendering using the triplane features and outputs an image \mathbf{x}_{t-1} of size $M \times M \times 3$. At each 3D sample point \mathbf{p} along rays cast from the image, we obtain density γ and color \mathbf{c} with an MLP as $(\gamma, \mathbf{c}) = s_{\psi}(\mathbf{p}, \mathbf{P}[\mathbf{p}])$. The final color for a pixel is produced by integrating colors and densities along a ray using the same explicit volume rendering approach as MipNeRF [4]. We use the two-pass importance sampling approach of NeRF [37]; the first pass uses stratified sampling to place samples along each ray, and the second pass importance-samples the results of the first pass.

3.3. Score-Distillation Regularization

To avoid solutions with trivial geometry on FFHQ and AFHQ, we found that it is helpful to regularize the model with a score distillation loss [48]. This encourages the model to output a scene that looks plausible from a random viewpoint \mathbf{v}_r sampled from the training set, not just

the viewpoint \mathbf{v} of the input image \mathbf{x}_t . Specifically, at each training step, we render the denoised 3D scene $e_{\phi}(\mathbf{x}_t, t)$ from \mathbf{v}_r , giving the image $\tilde{\mathbf{x}}_r$ and compute a score distillation loss for $\tilde{\mathbf{x}}_r$ as: $\|\tilde{\mathbf{x}}_r - g_{\theta}(\sqrt{\overline{\alpha}_t}\tilde{\mathbf{x}}_r + \sqrt{1 - \overline{\alpha}_t}\boldsymbol{\epsilon}, t, \mathbf{v}_r)\|_1$ with $\boldsymbol{\epsilon} \sim \mathcal{N}(0, \mathbf{I})$.

3.4. 3D Reconstruction

Unlike existing 2D diffusion models, we can use RenderDiffusion to reconstruct 3D scenes from 2D images. To reconstruct the scene shown in an input image x_0 , we pass it through the forward process for $t_r \leq T$ steps, and then denoise it in the reverse process using our learned denoiser g_{θ} . In the final denoising step, the triplanes encode a 3D scene that can be rendered from novel viewpoints. The choice of t_r introduces an interesting control that is not available in existing 3D reconstruction methods. It allows us to trade off between reconstruction fidelity and generalization to out-ofdistribution input images: At $t_r = 0$, no noise is added to the input image and the 3D reconstruction reproduces the scene shown in the input as accurately as possible; however, out-of-distribution images cannot be handled. With larger values for t_r , input images that are increasingly outof-distribution can be handled, as the denoiser can move the input images towards the learned distribution. This comes at the cost of reduced reconstruction fidelity, as the added noise removes some detail from the input image, which the denoiser fills in with generated content.

4. Experiments

We evaluate RenderDiffusion on three tasks: monocular 3D reconstruction, unconditional generation, and 3D-aware inpainting.

Datasets. For training and evaluation we use real-world human face dataset (FFHQ), a cat face dataset (AFHQv2) as well as generated datasets of scenes from CLEVR [26] and ShapeNet [10]. We adopt FFHQ and AFHQv2 from EG3D [8], which uses off-the-shelf estimator to extract approximate extrinsics and augments dataset with horizontal image flips. We generate a variant of the CLEVR dataset which we call the CLEVR1 dataset, where each scene contains a single object standing on the plane at the origin. We randomize the objects in different scenes to have different colors, shapes, and sizes and generate 900 scenes, where 400 are used for training and the rest for testing. To evaluate our method on more complex shapes, we use objects from three categories of the ShapeNet dataset. ShapeNet contains man-made objects of various categories that are represented as textured meshes. We use shapes from the car, plane, and chair categories, each placed on a ground-plane. We use a total of 3200 objects from each category: 2700 for training and 500 for testing. To render the scenes, we sample 100 viewpoints uniformly on a hemisphere centered at

Table 1. **3D reconstruction performance.** We compare to EG3D [8] and PixelNeRF [65] on ShapeNet and our variant of the CLEVR dataset (CLEVR1). Since PixelNeRF has a significant advantage due to training with multi-view supervision, we keep it in a separate category and denote with bold numbers the best among the two methods with single-view supervision, i.e. EG3D and RenderDiffusion.

	ShapeNet									CLEVR1	
	car		plane		chair		average				
	PSNR	SSIM									
PixelNeRF [65]	27.3	0.838	29.4	0.887	30.2	0.884	28.9	0.870	43.4	0.988	
EG3D [8] RenderDiffusion (ours)	21.8 25.4	0.714 0.805	25.0 26.3	0.803 0.834	25.5 26.6	0.803 0.830	24.1 26.1	0.773 0.823	33.2 39.8	0.910 0.976	

the origin. Viewing angles that are too shallow (below 12°) are re-sampled. 70 of these viewpoints are used for training, and 30 are reserved for testing. We use Blender [6] to render each of the objects from each of the 100 viewpoints.

4.1. Monocular 3D Reconstruction

We evaluate 3D reconstruction on test scenes from each of our three ShapeNet categories. Since these images are drawn from the same distribution as the training data, we do not add noise, i.e. we set $t_r = 0$. Reconstruction is performed on the non-noisy image with one iteration of our denoiser g_{θ} . Note that our method does not require the cam-

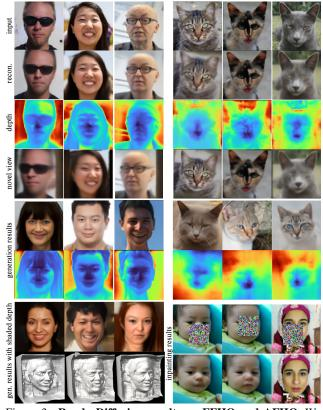


Figure 3. **RenderDiffusion results on FFHQ and AFHQ.** We show reconstruction (top four rows), unconditional generation (bottom left), and 3D-aware inpainting (bottom right).

era viewpoint of the image as input.

Baselines. We compare to two state-of-the-art methods that are also trained without 3D supervision. EG3D [8] is a generative model that uses triplanes as its 3D representation and, like our method, trains with only single images as supervision. As it does not have an encoder, we perform GAN inversion to obtain a 3D reconstruction [69]. Specifically, we optimize the latent vector z and latent noise maps n of the StyleGAN2 [28] decoder and super-resolution blocks in EG3D to match the input image when rendered from the ground truth viewpoint. We optimize EG3D for 1000 steps for each of 4 random initializations, minimizing the difference in VGG16 features [57] between generated and target images, then pick the best result. As a second baseline we use PixelNeRF [65], a recent approach for novel view synthesis from sparse views. Unlike our method, this is trained with multi-view supervision, giving it a significant advantage over both ours and EG3D. We therefore treat this baseline as a reference that we do not expect to outperform. Both EG3D and PixelNeRF were carefully tuned and re-trained on our datasets.

Metrics. We evaluate the 3D reconstruction performance by comparing all held-out test set views of the reconstructed scenes to the ground truth renders using two metrics: PSNR and SSIM [62]. We average the results over all test images. Evaluating in image-space from multiple views has the advantage that it measures the accuracy not only of the shape, but also of the (possibly view-dependent) color of the surface at every point.

Table 2. **Quantitative evaluation.** Generation results (coverage, higher is better) on ShapeNet, FFHQ, and AFHQ for RenderDiffusion, EG3D, and GIRAFFE, respectively. Other metrics are given in the supplementary.

		ShapeNe	FFHQ	AFHQ	
	car	plane	chair		
GIRAFFE [43]	0.11	0.45	0.39	0.66	0.07
EG3D [8]	0.70	0.61	0.71	0.68	0.37
Ours	0.46	0.84	0.85	0.31	0.26

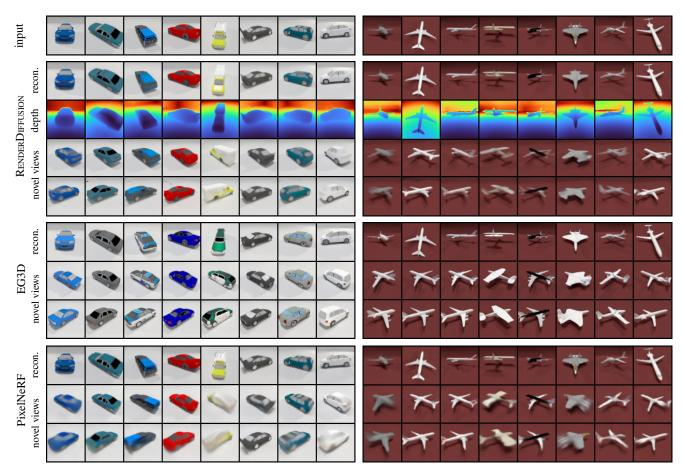


Figure 4. **Reconstruction quality.** We compare our results on ShapeNet car and plane to PixelNeRF and EG3D (through inversion). Compared to EG3D, our reconstructions better preserve shape identity; compared to PixelNeRF, ours are sharper and more detailed.

Results. Qualitative results from our method and the baselines on ShapeNet are shown in Figure 4 and additional results including the CLEVR dataset, are shown in the supp. material. We see that EG3D usually predicts shapes that appear realistic from all angles. However, these often differ somewhat in shape or color from the input image, sometimes drastically (e.g. the 4th and 5th cars). In contrast, PixelNeRF produces faithful reconstructions of its input views. However, when rotated away from an input view the images are often blurry or lack details. Our RenderDiffusion achieves a balance between the two, preserving the identity of shapes, but yielding sharp and plausible details in back-facing regions. Quantitative results are shown in Table 1. In agreement with the qualitative results, all methods perform better on the simpler CLEVR1 dataset than on the three ShapeNet classes. RenderDiffusion out-performs EG3D across all datasets, achieving an average PSNR on ShapeNet of 26.1, versus 24.1 for EG3D. PixelNeRF, which is not directly comparable since it receives multi-view supervision during training, achieves higher performance still, with an average PSNR on ShapeNet of 28.9. Note that on GeForce GTX 1080 Ti our method performs reconstruction

in a single pass in under 0.03 seconds per scene compared to ~ 3 min. for EG3D inversion. On FFHQ and AFHQ (Fig. 3, top four rows), our method accurately reconstructs input faces and cats, predicting a plausible depth map and renderings from novel views.

Reconstruction on out-of-distribution images. Using a 3D-aware denoiser allows us to reconstruct a 3D scene from noisy images, where information that is lost to the noise is filled in with generated content. By adding more noise, we can generalize to input images that are increasingly out-of-distribution, at the cost of reconstruction fidelity. In Figure 6, we show 3D reconstructions from photos that have significantly different backgrounds and materials than the images seen at training time. We see that results with added noise ($t_r = 40$) generalize better than results without added noise ($t_r = 0$), at the cost of less accurate shapes and poses of the reconstructed models. In addition, in the supplementary material, we show how results vary with differing amounts of noise t_r .




Figure 5. Unconditional generation. Results from RenderDiffusion and EG3D on ShapeNet categories; for RenderDiffusion, we show the view used during the reverse process in the first row. Note how our scenes have competitive quality and diversity compared to EG3D.

4.2. Unconditional Generation

We show results for unconditional generation; for additional quantitative results, please refer to the supplemental.

Baselines. We compare against EG3D [8], which is the most similar existing work to ours, since it too uses a triplane representation for the 3D scene, and a similar rendering approach. We also compare with the older methods pi-GAN [9] and GIRAFFE [43]. All three baselines use adversarial training rather than denoising diffusion.

Results. Qualitative examples from both methods are shown in Fig. 5. We see that scenes generated by both models appear realistic from all viewpoints, and are 3D-consistent. This is particularly notable for RenderDiffusion, since our method performs the denoising process from just a single viewpoint (top rows of Fig. 5). We observe somewhat higher diversity of both color and shape among the samples from our model than those from EG3D. How-

ever, both methods are able to generate complex structures (e.g. slatted chair backs), and synthesise physicallyplausible shadows cast onto the ground-plane. Quantitatively (Tab. 2) our method performs better than EG3D and GIRAFFE w.r.t. dataset coverage (see supp. for a definition and additional results) on two of the three ShapeNet classes, while EG3D is best for the other datasets. On FFHQ and AFHQ, our model again produces plausible, 3D-consistent samples (Fig. 3), though with some artifacts visible at larger azimuth angles.

4.3. 3D-Aware Inpainting

We also apply our trained model to the task of inpainting masked 2D regions of an image while simultaneously reconstructing the 3D shape it shows. We follow an approach similar to RePaint [34], but using our 3D denoiser instead of their 2D architecture. Specifically, we condition the denoising iterations on the known regions of the image, by setting \mathbf{x}_{t-1} in known regions to the noised target pixels,

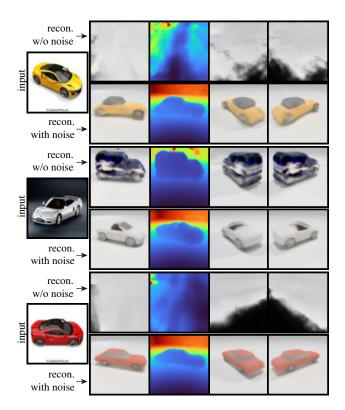


Figure 6. **Reconstruction of out-of-distribution images.** By adding noise to input images and reconstructing with multiple steps of the reverse process, we trade off between reconstruction fidelity and generalization to out-of-distribution (OOD) images.

while sampling the unknown regions as usual based on x_t . Thus, the model performs 3D-aware inpainting, finding a latent 3D structure that is consistent with the observed part of the image, and also plausible in the masked part.

Results. Qualitative results are shown in Figure 7. For each masked image, we show scnes resulting from two different noise samples. Even though our model was not trained explicitly on this task, we can see that it generates diverse and plausible inpainted regions that match the observed part of the image. In the supplementary material, we give quantitative results on this task, by sampling multiple completions for each input, and measuring how close they can get to the ground-truth.

5. Conclusion

We have presented RenderDiffusion, the first 3D diffusion model that can be trained purely from posed 2D images, without requiring any explicit 3D supervision. Our denoising architecture incorporates a triplane rendering model which enforces a strong inductive bias and produces 3Dconsistent generations. RenderDiffusion can be used to infer a 3D scene from an image, for 3D editing using 2D inpainting, and for 3D scene generation. We have shown




Figure 7. **3D-aware inpainting.** We inpaint the noisy 2D region shown on the left starting from two different noise samples, resulting in two different inptained 3D scenes. We also show a novel view for the second scene.

competitive performance on sampling and inference tasks, in terms of both quality and diversity of results.

Our method currently has several limitations. First, our generated images still lag behind GANs in some cases, probably due to more blurry outputs; however ours is the first 3D-aware diffusion model trained with 2D images, and there are engineering techniques that could enhance the quality, like upsampling models. Second, we have introduced a score distillation regularization to prevent learning trivial geometry on FFHQ/AFHQ, which results in a loss of fidelity in the generated 3D models; we expect this to be less of an issue as score distillation methods improve. Third, we require the training images to include camera extrinsics, and our triplanes are positioned in a global coordinate system, which restricts generalization across object placements. This limitation can be addressed by utilizing off-the-shelf pose estimation, or rendering everything in the camera-view. Finally, we would like to support object editing and material editing, enabling a more expressive 3Daware 2D image-editing workflow.

6. Acknowledgements

We would like to thank Yilun Du, Christopher K. I. Williams, Noam Aigerman, Julien Philip and Valentin Deschaintre for valuable discussions. HB was supported by the EPSRC Visual AI grant EP/T028572/1; NM was partially supported by the UCL AI Centre.

References

- Martin Arjovsky, Soumith Chintala, and Léon Bottou. Wasserstein generative adversarial networks. In *International conference on machine learning*, pages 214–223. PMLR, 2017. 2
- [2] ShahRukh Athar, Zexiang Xu, Kalyan Sunkavalli, Eli Shechtman, and Zhixin Shu. Rignerf: Fully controllable neural 3d portraits. In *Proceedings of the IEEE/CVF Conference* on Computer Vision and Pattern Recognition, pages 20364– 20373, 2022. 2
- [3] Omri Avrahami, Dani Lischinski, and Ohad Fried. Blended diffusion for text-driven editing of natural images. In Proceedings of the IEEE/CVF Conference on Computer Vision and Pattern Recognition, pages 18208–18218, 2022. 1
- [4] Jonathan T Barron, Ben Mildenhall, Matthew Tancik, Peter Hedman, Ricardo Martin-Brualla, and Pratul P Srinivasan. Mip-nerf: A multiscale representation for anti-aliasing neural radiance fields. In *Proceedings of the IEEE/CVF International Conference on Computer Vision*, pages 5855–5864, 2021. 2, 4
- [5] Miguel Angel Bautista, Pengsheng Guo, Samira Abnar, Walter Talbott, Alexander Toshev, Zhuoyuan Chen, Laurent Dinh, Shuangfei Zhai, Hanlin Goh, Daniel Ulbricht, et al. Gaudi: A neural architect for immersive 3d scene generation. arXiv preprint arXiv:2207.13751, 2022. 2
- [6] Blender Online Community. Blender a 3d modelling and rendering package, 2022. 5
- [7] Shengqu Cai, Eric Ryan Chan, Songyou Peng, Mohamad Shahbazi, Anton Obukhov, Luc Van Gool, and Gordon Wetzstein. DiffDreamer: Consistent single-view perpetual view generation with conditional diffusion models. In *arXiv*, 2022. 2
- [8] Eric R. Chan, Connor Z. Lin, Matthew A. Chan, Koki Nagano, Boxiao Pan, Shalini De Mello, Orazio Gallo, Leonidas Guibas, Jonathan Tremblay, Sameh Khamis, Tero Karras, and Gordon Wetzstein. Efficient geometry-aware 3D generative adversarial networks. In *CVPR*, 2022. 2, 4, 5, 7
- [9] Eric R Chan, Marco Monteiro, Petr Kellnhofer, Jiajun Wu, and Gordon Wetzstein. pi-GAN: Periodic implicit generative adversarial networks for 3d-aware image synthesis. In *CVPR*, 2021. 2, 7
- [10] Angel X. Chang, Thomas Funkhouser, Leonidas Guibas, Pat Hanrahan, Qixing Huang, Zimo Li, Silvio Savarese, Manolis Savva, Shuran Song, Hao Su, Jianxiong Xiao, Li Yi, and Fisher Yu. ShapeNet: An Information-Rich 3D Model Repository. Technical Report arXiv:1512.03012 [cs.GR], Stanford University — Princeton University — Toyota Technological Institute at Chicago, 2015. 4
- [11] Anpei Chen, Zexiang Xu, Andreas Geiger, Jingyi Yu, and Hao Su. Tensorf: Tensorial radiance fields. arXiv preprint arXiv:2203.09517, 2022. 2
- [12] Anpei Chen, Zexiang Xu, Fuqiang Zhao, Xiaoshuai Zhang, Fanbo Xiang, Jingyi Yu, and Hao Su. Mvsnerf: Fast generalizable radiance field reconstruction from multi-view stereo. In *Proceedings of the IEEE/CVF International Conference* on Computer Vision, pages 14124–14133, 2021. 2

- [13] Yen-Chi Cheng, Hsin-Ying Lee, Sergey Tuyakov, Alex Schwing, and Liangyan Gui. SDFusion: Multimodal 3d shape completion, reconstruction, and generation. In CVPR, 2023. 2
- [14] Congyue Deng, Chiyu "Max" Jiang, Charles R. Qi, Xinchen Yan, Yin Zhou, Leonidas Guibas, and Dragomir Anguelov. NeRDi: Single-view NeRF synthesis with language-guided diffusion as general image priors, 2022. 2
- [15] Prafulla Dhariwal and Alexander Nichol. Diffusion models beat gans on image synthesis. Advances in Neural Information Processing Systems, 34:8780–8794, 2021. 2
- [16] Laurent Dinh, David Krueger, and Yoshua Bengio. Nice: Non-linear independent components estimation. arXiv preprint arXiv:1410.8516, 2014. 2
- [17] Jun Gao, Tianchang Shen, Zian Wang, Wenzheng Chen, Kangxue Yin, Daiqing Li, Or Litany, Zan Gojcic, and Sanja Fidler. Get3d: A generative model of high quality 3d textured shapes learned from images. In Advances In Neural Information Processing Systems, 2022. 2
- [18] Ian Goodfellow, Jean Pouget-Abadie, Mehdi Mirza, Bing Xu, David Warde-Farley, Sherjil Ozair, Aaron Courville, and Yoshua Bengio. Generative adversarial nets. *Advances in neural information processing systems*, 27, 2014. 2
- [19] Jiatao Gu, Lingjie Liu, Peng Wang, and Christian Theobalt. Stylenerf: A style-based 3d-aware generator for high-resolution image synthesis. arXiv preprint arXiv:2110.08985, 2021. 2
- [20] Jiatao Gu, Alex Trevithick, Kai-En Lin, Josh Susskind, Christian Theobalt, Lingjie Liu, and Ravi Ramamoorthi. NerfDiff: Single-image view synthesis with NeRF-guided distillation from 3d-aware diffusion, 2023. 2
- [21] Philipp Henzler, Niloy J Mitra, and Tobias Ritschel. Escaping plato's cave: 3d shape from adversarial rendering. In *Proceedings of the IEEE/CVF International Conference on Computer Vision*, pages 9984–9993, 2019. 2
- [22] Jonathan Ho, Ajay Jain, and Pieter Abbeel. Denoising diffusion probabilistic models. Advances in Neural Information Processing Systems, 33:6840–6851, 2020. 2, 3, 4
- [23] Jonathan Ho, Chitwan Saharia, William Chan, David J Fleet, Mohammad Norouzi, and Tim Salimans. Cascaded diffusion models for high fidelity image generation. J. Mach. Learn. Res., 23:47–1, 2022. 2
- [24] Ka-Hei Hui, Ruihui Li, Jingyu Hu, and Chi-Wing Fu. Neural wavelet-domain diffusion for 3d shape generation. arXiv preprint arXiv:2209.08725, 2022. 2
- [25] Ajay Jain, Ben Mildenhall, Jonathan T. Barron, Pieter Abbeel, and Ben Poole. Zero-shot text-guided object generation with dream fields. 2022. 2
- [26] Justin Johnson, Bharath Hariharan, Laurens van der Maaten, Li Fei-Fei, C. Lawrence Zitnick, and Ross Girshick. CLEVR: a diagnostic dataset for compositional language and elementary visual reasoning. In CVPR, 2017. 4
- [27] Tero Karras, Samuli Laine, and Timo Aila. A style-based generator architecture for generative adversarial networks. In Proceedings of the IEEE/CVF Conference on Computer Vision and Pattern Recognition, pages 4401–4410, 2019. 2

- [28] Tero Karras, Samuli Laine, Miika Aittala, Janne Hellsten, Jaakko Lehtinen, and Timo Aila. Analyzing and improving the image quality of stylegan. In Proceedings of the IEEE/CVF conference on computer vision and pattern recognition, pages 8110–8119, 2020. 5
- [29] Diederik Kingma, Tim Salimans, Ben Poole, and Jonathan Ho. Variational diffusion models. *Advances in neural information processing systems*, 34:21696–21707, 2021. 2
- [30] Diederik P. Kingma and Max Welling. Auto-encoding variational bayes. In Yoshua Bengio and Yann LeCun, editors, 2nd International Conference on Learning Representations, ICLR 2014, Banff, AB, Canada, April 14-16, 2014, Conference Track Proceedings, 2014. 2
- [31] Adam R. Kosiorek, Heiko Strathmann, Daniel Zoran, Pol Moreno, Rosalia Schneider, Sona Mokrá, and Danilo Jimenez Rezende. Nerf-vae: A geometry aware 3d scene generative model. In Marina Meila and Tong Zhang, editors, *Proceedings of the 38th International Conference* on Machine Learning, ICML 2021, 18-24 July 2021, Virtual Event, volume 139 of Proceedings of Machine Learning Research, pages 5742–5752. PMLR, 2021. 2
- [32] Muheng Li, Yueqi Duan, Jie Zhou, and Jiwen Lu. Diffusion-SDF: Text-to-shape via voxelized diffusion, 2022. 2
- [33] Zhengqi Li, Simon Niklaus, Noah Snavely, and Oliver Wang. Neural scene flow fields for space-time view synthesis of dynamic scenes. In *Proceedings of the IEEE/CVF Conference* on Computer Vision and Pattern Recognition, pages 6498– 6508, 2021. 2
- [34] Andreas Lugmayr, Martin Danelljan, Andres Romero, Fisher Yu, Radu Timofte, and Luc Van Gool. Repaint: Inpainting using denoising diffusion probabilistic models. In Proceedings of the IEEE/CVF Conference on Computer Vision and Pattern Recognition, pages 11461–11471, 2022. 2, 7
- [35] Shitong Luo and Wei Hu. Diffusion probabilistic models for 3d point cloud generation. In *Proceedings of the IEEE/CVF Conference on Computer Vision and Pattern Recognition*, pages 2837–2845, 2021. 1, 2
- [36] Gal Metzer, Elad Richardson, Or Patashnik, Raja Giryes, and Daniel Cohen-Or. Latent-NeRF for shape-guided generation of 3d shapes and textures. arXiv preprint arXiv:2211.07600, 2022. 2
- [37] Ben Mildenhall, Pratul P. Srinivasan, Matthew Tancik, Jonathan T. Barron, Ravi Ramamoorthi, and Ren Ng. Nerf: representing scenes as neural radiance fields for view synthesis. *Commun. ACM*, 65(1):99–106, 2022. 2, 4
- [38] Norman Muller, , Yawar Siddiqui, Lorenzo Porzi, Samuel Rota Bulò, Peter Kontschieder, and Matthias Nießner. DiffRF: Rendering-guided 3d radiance field diffusion, 2022.
 2
- [39] Thomas Müller, Alex Evans, Christoph Schied, and Alexander Keller. Instant neural graphics primitives with a multiresolution hash encoding. *arXiv preprint arXiv:2201.05989*, 2022. 2
- [40] Thu Nguyen-Phuoc, Chuan Li, Lucas Theis, Christian Richardt, and Yong-Liang Yang. Hologan: Unsupervised learning of 3d representations from natural images. In Proceedings of the IEEE/CVF International Conference on Computer Vision, pages 7588–7597, 2019. 2

- [41] Thu Nguyen-Phuoc, Christian Richardt, Long Mai, Yong-Liang Yang, and Niloy Mitra. Blockgan: Learning 3d objectaware scene representations from unlabelled images. arXiv preprint arXiv:2002.08988, 2020. 2
- [42] Alexander Quinn Nichol and Prafulla Dhariwal. Improved denoising diffusion probabilistic models. In *International Conference on Machine Learning*, pages 8162–8171. PMLR, 2021. 3
- [43] Michael Niemeyer and Andreas Geiger. Giraffe: Representing scenes as compositional generative neural feature fields. In CVPR, 2021. 5, 7
- [44] Roy Or-El, Xuan Luo, Mengyi Shan, Eli Shechtman, Jeong Joon Park, and Ira Kemelmacher-Shlizerman. Stylesdf: High-resolution 3d-consistent image and geometry generation. In *Proceedings of the IEEE/CVF Conference* on Computer Vision and Pattern Recognition, pages 13503– 13513, 2022. 2
- [45] Keunhong Park, Utkarsh Sinha, Jonathan T Barron, Sofien Bouaziz, Dan B Goldman, Steven M Seitz, and Ricardo Martin-Brualla. Nerfies: Deformable neural radiance fields. In Proceedings of the IEEE/CVF International Conference on Computer Vision, pages 5865–5874, 2021. 2
- [46] Songyou Peng, Michael Niemeyer, Lars Mescheder, Marc Pollefeys, and Andreas Geiger. Convolutional occupancy networks. In *Computer Vision–ECCV 2020: 16th European Conference, Glasgow, UK, August 23–28, 2020, Proceedings, Part III 16*, pages 523–540. Springer, 2020. 4
- [47] Sida Peng, Yuanqing Zhang, Yinghao Xu, Qianqian Wang, Qing Shuai, Hujun Bao, and Xiaowei Zhou. Neural body: Implicit neural representations with structured latent codes for novel view synthesis of dynamic humans. In Proceedings of the IEEE/CVF Conference on Computer Vision and Pattern Recognition, pages 9054–9063, 2021. 2
- [48] Ben Poole, Ajay Jain, Jonathan T. Barron, and Ben Mildenhall. Dreamfusion: Text-to-3d using 2d diffusion. In *The Eleventh International Conference on Learning Representations*, 2023. 1, 2, 4
- [49] Aditya Ramesh, Prafulla Dhariwal, Alex Nichol, Casey Chu, and Mark Chen. Hierarchical text-conditional image generation with clip latents. arXiv preprint arXiv:2204.06125, 2022. 1
- [50] Robin Rombach, Andreas Blattmann, Dominik Lorenz, Patrick Esser, and Björn Ommer. High-resolution image synthesis with latent diffusion models. arXiv preprint arXiv:2112.10752, 2021. 2
- [51] Robin Rombach, Andreas Blattmann, Dominik Lorenz, Patrick Esser, and Björn Ommer. High-resolution image synthesis with latent diffusion models. In Proceedings of the IEEE/CVF Conference on Computer Vision and Pattern Recognition (CVPR), pages 10684–10695, June 2022. 3
- [52] Olaf Ronneberger, Philipp Fischer, and Thomas Brox. U-net: Convolutional networks for biomedical image segmentation. *CoRR*, abs/1505.04597, 2015. 3
- [53] Nataniel Ruiz, Yuanzhen Li, Varun Jampani, Yael Pritch, Michael Rubinstein, and Kfir Aberman. Dreambooth: Fine tuning text-to-image diffusion models for subject-driven generation. 2022. 1

- [54] Chitwan Saharia, William Chan, Huiwen Chang, Chris A. Lee, Jonathan Ho, Tim Salimans, David J. Fleet, and Mohammad Norouzi. Palette: Image-to-image diffusion models. In SIGGRAPH '22: Special Interest Group on Computer Graphics and Interactive Techniques Conference, Vancouver, BC, Canada, August 7 - 11, 2022, pages 15:1–15:10. ACM, 2022. 1
- [55] Chitwan Saharia, William Chan, Saurabh Saxena, Lala Li, Jay Whang, Emily Denton, Seyed Kamyar Seyed Ghasemipour, Burcu Karagol Ayan, S Sara Mahdavi, Rapha Gontijo Lopes, et al. Photorealistic text-to-image diffusion models with deep language understanding. arXiv preprint arXiv:2205.11487, 2022. 1
- [56] Chitwan Saharia, Jonathan Ho, William Chan, Tim Salimans, David J Fleet, and Mohammad Norouzi. Image superresolution via iterative refinement. *IEEE Transactions on Pattern Analysis and Machine Intelligence*, 2022. 2
- [57] Karen Simonyan and Andrew Zisserman. Very deep convolutional networks for large-scale image recognition. In *International Conference on Learning Representations*, 2015.
- [58] Jascha Sohl-Dickstein, Eric A. Weiss, Niru Maheswaranathan, and Surya Ganguli. Deep unsupervised learning using nonequilibrium thermodynamics. *CoRR*, abs/1503.03585, 2015. 2
- [59] Cheng Sun, Min Sun, and Hwann-Tzong Chen. Direct voxel grid optimization: Super-fast convergence for radiance fields reconstruction. In *Proceedings of the IEEE/CVF Conference* on Computer Vision and Pattern Recognition, pages 5459– 5469, 2022. 2
- [60] Aäron Van Den Oord, Nal Kalchbrenner, and Koray Kavukcuoglu. Pixel recurrent neural networks. In *International conference on machine learning*, pages 1747–1756. PMLR, 2016. 2
- [61] Aaron Van Den Oord, Oriol Vinyals, et al. Neural discrete representation learning. Advances in neural information processing systems, 30, 2017. 2
- [62] Zhou Wang, Alan C Bovik, Hamid R Sheikh, and Eero P Simoncelli. Image quality assessment: from error visibility to structural similarity. *IEEE transactions on image processing*, 13(4):600–612, 2004. 5
- [63] Daniel Watson, William Chan, Ricardo Martin Brualla, Jonathan Ho, Andrea Tagliasacchi, and Mohammad Norouzi. Novel view synthesis with diffusion models. In *The Eleventh International Conference on Learning Repre*sentations, 2023. 2
- [64] Qiangeng Xu, Zexiang Xu, Julien Philip, Sai Bi, Zhixin Shu, Kalyan Sunkavalli, and Ulrich Neumann. Point-nerf: Point-based neural radiance fields. In Proceedings of the IEEE/CVF Conference on Computer Vision and Pattern Recognition, pages 5438–5448, 2022. 2
- [65] Alex Yu, Vickie Ye, Matthew Tancik, and Angjoo Kanazawa. pixelnerf: Neural radiance fields from one or few images. In Proceedings of the IEEE/CVF Conference on Computer Vision and Pattern Recognition, pages 4578–4587, 2021. 2, 5
- [66] Kai Zhang, Nick Kolkin, Sai Bi, Fujun Luan, Zexiang Xu, Eli Shechtman, and Noah Snavely. Arf: Artistic radiance

fields. In *European Conference on Computer Vision*, pages 717–733. Springer, 2022. 2

- [67] Linqi Zhou, Yilun Du, and Jiajun Wu. 3d shape generation and completion through point-voxel diffusion. In Proceedings of the IEEE/CVF International Conference on Computer Vision, pages 5826–5835, 2021. 1, 2
- [68] Zhizhuo Zhou and Shubham Tulsiani. SparseFusion: Distilling view-conditioned diffusion for 3d reconstruction. In *CVPR*, 2023. 2
- [69] Jun-Yan Zhu, Philipp Krähenbühl, Eli Shechtman, and Alexei A. Efros. Generative visual manipulation on the natural image manifold. In Bastian Leibe, Jiri Matas, Nicu Sebe, and Max Welling, editors, *Computer Vision – ECCV 2016*, pages 597–613, Cham, 2016. Springer International Publishing. 5