

Tracking The Untrackable: Learning to Track Multiple Cues with Long-Term Dependencies

Amir Sadeghian¹, Alexandre Alahi², Silvio Savarese¹ ¹Stanford University ²Ecole Polytechnique Federale de Lausanne (EPFL), Switzerland {amirabs, ssilvio}@cs.stanford.edu; alexandre.alahi@epfl.ch

Abstract

The majority of existing solutions to the Multi-Target Tracking (MTT) problem do not combine cues over a long period of time in a coherent fashion. In this paper, we present an online method that encodes long-term temporal dependencies across multiple cues. One key challenge of tracking methods is to accurately track occluded targets or those which share similar appearance properties with surrounding objects. To address this challenge, we present a structure of Recurrent Neural Networks (RNN) that jointly reasons on multiple cues over a temporal window. Our method allows to correct data association errors and recover observations from occluded states. We demonstrate the robustness of our data-driven approach by tracking multiple targets using their appearance, motion, and even interactions. Our method outperforms previous works on multiple publicly available datasets including the challenging MOT benchmark.

1. Introduction

Architectures based on neural networks have become an essential instrument in solving perception tasks and have shown to approach human-level accuracy in classifying images [20, 21]. However, the status quo of the Multi-Target Tracking (MTT) problem is still far from matching human performance [64, 78]. This is mainly because it is difficult for neural networks to capture the inter-relation of targets in time and space using multi-modal cues (e.g., appearance, motion, and interactions). In this work, we tackle the MTT problem by jointly learning a representation that takes into account Appearance, Motion, and Interaction cues using RNNs (AMIR) (see Figure 1).

The objective of MTT is to infer trajectories of targets as they move around. It covers a wide range of applications such as sports analysis [45, 53, 79], biology (e.g., birds [46], ants [30], fish [69, 70, 16], cells [47, 41]), robot nav-

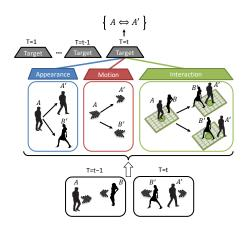


Figure 1. We present a method based on a structure of RNNs (each RNN is depicted by a trapezoid) that learns to encode long-term temporal dependencies across multiple cues (appearance, motion, and interaction). Our learned representation is used to compute the similarity scores of a "tracking-by-detection" algorithm. [17]

igation [12, 13], and autonomous driving vehicles [14, 59]. We follow the "tracking-by-detection" paradigm whereby detection outputs are to be connected across video frames. This is often formulated as an optimization problem with respect to a graph [57, 58]. Each detection is represented by a node, and edges encode the similarity scores [18, 4]. Over the past decades, researchers have made significant progress in proposing techniques to solve the optimal assignments of graph-based formulations [89, 1, 36, 67]. However, their MTT performances are limited by the specific design choices of their representation and the corresponding similarity function.

In crowded environments, occlusions, noisy detections (e.g., false alarms, missing detections, non-accurate bounding), and appearance variability are very common. In traditional MTT approaches, representations and similarity functions are hand-crafted in an attempt to capture similar appearance and motion across adjacent temporal frames [36, 67, 78, 80]. In contrast, we propose a method to encode long-term temporal dependencies across multiple cues without the need to hand specify parameters or weights. Our framework is based on a structure of Recurrent Neural Networks (RNN), which has also shown benefits in other applications [28]. The rest of the paper is as follows. In Section 3, we present details on the inputs of each RNN and learning a representation that can be used to compute a similarity score. Our appearance model is an RNN constructed on a Convolutional Neural Network (CNN) whose purpose is to classify if a detection is similar to a target instance at different time frames. Our motion and interaction models leverage two separate Long Short-Term Memory (LSTM) networks that track the motion and interactions of targets for longer periods - suitable for presence of long-term occlusions. We then combine these networks into a structure of RNNs to learn to reason jointly on different cues across time. Our method runs online without the need to see future frames. In Section 4, we present a detailed evaluation of our framework using multiple benchmarks such as the MOT challenge [39, 48] and the Stanford drone dataset [62].

2. Related Work

In recent years, tracking has been successfully extended to scenarios with multiple targets [54, 40, 26, 78]. As opposed to single target tracking approaches which construct a sophisticated appearance model to track a single target in different frames, multiple target tracking does not mainly focus on an appearance model. Although appearance is an important cue, relying only on appearance can be problematic in MTT scenarios where the scene is highly crowded or when targets may share the same appearance. To this end, some work has been focused on improving the appearance model [19, 8], while other work has combined the dynamics and interaction between targets with the target appearance [62, 3, 57, 80, 10, 65, 58].

2.1. Appearance Model

Simple appearance models are widely used in MTT. Many models are based on raw pixel template representation for simplicity [80, 5, 77, 57, 56], while a color histogram is the most popular representation for appearance modeling in MTT approaches [10, 40, 71, 37]. Other approaches use covariance matrix representation, pixel comparison representation, SIFT-like features, or pose features [27, 86, 31, 24, 52]. Recently, deep neural network architectures have been used for modeling appearance [23, 38, 87]. In these architectures, high-level features are extracted by convolutional neural networks trained for a specific task. The appearance module of our model shares some characteristics with [23], but differs in two crucial ways: first, we handle occlusions and solve the re-identification task by learning a similarity metric between two targets. Second, the network architecture is different and we use a different loss function which we will describe in Section 3.2.

2.2. Motion Model

The target motion model describes how a target moves. The motion cue is a crucial cue for MTT, since knowing the likely position of targets in future frames will reduce the search space and hence increases the appearance model accuracy. Popular motion models used in MTT are divided into linear and non-linear motion models. Linear motion models follow a linear movement with constant velocity across frames. This simple motion model is one of the most popular models in MTT [8, 49, 66, 85, 55]. However, there are many cases where linear motion models can not deal with long-term occlusions; to remedy this, non-linear motion models are proposed to produce a more accurate prediction [81, 82, 11]. We present a Long Short-Term Memory (LSTM) model which learns to predict similar motion patterns. It is a fully data-driven approach that can handle noisy detections.

2.3. Interaction Model

Most tracking techniques assume that each target has an independent motion model. This simplification can be problematic in crowded scenes. Interaction models capture interactions and forces between different targets in a scene [22, 25, 76]. Two of the most popular interaction models are the social force models introduced by [22] and the crowd motion pattern model [25]. Social force models are also known as group models. In these models, each target reacts to energy potentials caused by interactions with other objects through forces (repulsion or attraction), while trying to keep a desired speed and motion direction [62, 3, 57, 80, 10, 65, 58]. Crowd motion pattern models are another type of interaction model used in MTT, inspired by the crowd simulation literature [88, 68]. In general, these kind of models are usually used for over-crowded scenes [93, 50, 34, 35, 63, 61]. The main drawback of most of these methods is that they are limited to a few hand-designed force terms, such as collision avoidance or group attraction. Recently, Alahi et al. [3] proposed to use Long Short-Term Memory networks to jointly reason across multiple individuals (referred to as social LSTM). They presented an architecture to forecast the long-term trajectories of all targets. We use a similar LSTM based architecture. However, our data-driven interaction model is trained to solve the reidentification task as opposed to long-term prediction.

Finally, when reasoning with multiple cues, previous works combine them in a hand-crafted fashion without adequately modeling long-term dependencies. None of the previous method discussed in sections 2.1, 2.2, and 2.3 combine Appearance, Motion, and Interaction cues in a Re-

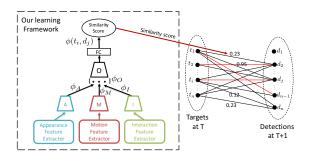


Figure 2. We use a structure of RNNs (the dashed rectangle) to compute the similarity scores between targets t_i and detections d_j . The scores are used to construct a bipartite graph between the targets and detections. The structure of RNNs is comprised of three RNNs – Appearance (A), Motion (M), and Interaction (I) – that are combined through another RNN (referred to as the target RNN (O)).

current architecture (AMIR). In this work, we propose a structure of RNNs to cope with such limitations of previous works. We learn a representation that encodes long-term temporal dependencies across multiple cues, i.e., appearance, motion, and interaction automatically in a data-driven fashion.

3. Multi-Target Tracking Framework

The task of Multi-Target Tracking (MTT) consists of detecting multiple targets at each time frame and matching their identities in different frames, yielding a set of target trajectories over time. We address this problem by using a "tracking-by-detection" paradigm. As the input, the detection results are produced by an object detector. Given a new frame, the tracker computes the similarity scores between the already tracked targets and the newly detected objects (more details in section 3.1). These similarity scores are calculated using our framework (as described in Figure 2). They are used to connect the detections d_j and targets t_i in a bipartite graph, as shown in right-side of Figure 2. Then, the Hungarian algorithm [51] is used to find the optimal assignments. In this work, we propose a new method to compute these similarity scores.

3.1. Overall Architecture

We have identified appearance cues, motion priors, and interactive forces as critical cues of the MTT problem. As discussed in the introduction, combining these cues linearly is not necessarily the best way to compute the similarity score. We instead propose to use a structure of RNNs to combine these cues in a principled way.

In our framework, we represent each cue with an RNN. We refer to the RNNs obtained from these cues as appearance (A), motion (M), and interaction (I) RNNs. The features represented by these RNNs (ϕ_A, ϕ_M, ϕ_I) are combined

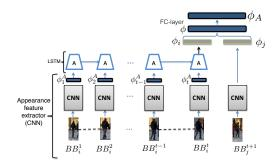


Figure 3. Our appearance model. The inputs are the bounding boxes of target *i* from time 1 to *t*, and detection *j* at time t + 1 we wish to compare. The output is a feature vector ϕ_A that encodes if the bounding box at time t + 1 corresponds to a specific target *i* at time $1, 2, \ldots, t$. We use a CNN for our appearance feature extractor.

through another RNN which is referred to as the target (O) RNN. More details on the architecture and training process of these RNNs can be found in sections 3.2, 3.3, 3.4, and 3.5 respectively. The target RNN outputs a feature vector, $\phi(t, d)$, which is used to output the similarity between a target t and a detection d.

By using RNNs, more precisely LSTM networks, we have the capacity to encode long-term dependencies in the sequence of observations. Traditionally, similarity scores in a graph-based tracking framework were computed given only the observation from the previous frame, i.e., a pairwise similarity score [89, 1, 36, 67]. Our proposed similarity score is computed by reasoning on the sequence of observations. In Section 4.2, we demonstrate the power of our representation by reasoning on a sequence of variable length as opposed to a pairwise similarity score. In the rest of this section, we describe each component of our method.

3.2. Appearance

The underlying idea of our appearance model is that we can compute the similarity score between a target and candidate detection based on purely visual cues. More specifically, we can treat this problem as a specific instance of *re-identification*, where the goal is to take pairs of bounding boxes and determine if their content corresponds to the same target. Therefore, our appearance model should be able to describe the similarities between input pairs, as well as be robust to occlusions and other visual disturbances. The appearance model's output feature vector is produced by an RNN (A), which in turn receives its input from the appearance feature extractor (see Figure 3).

Architecture: Our appearance RNN (A) is an LSTM that accepts as inputs the appearance features from the appearance feature extractor $(\phi_1^A, \ldots, \phi_t^A)$ and produces *H*-dimensional output ϕ_i for each timestep. The appearance features are the last hidden layer features of a Convolutional

Neural Network (CNN).

Let BB_i^1, \ldots, BB_i^t be the bounding boxes of target i at timesteps $1, \ldots, t$ and BB_i^{t+1} be the detection j we wish to compare with target i. The CNN accepts the raw content within each bounding box and passes it through its layers until it finally produces a 500-dimensional feature vector (ϕ_t^A) . We also pass BB_i^{t+1} (which we wish to determine whether it corresponds to the true appearance trajectory of target i or not) through the same CNN that maps it to an *H*-dimensional vector ϕ_i . The LSTM's output ϕ_i is then concatenated with this vector, and the resulting ϕ is passed to another FC layer which brings the 2H dimensional vector to a k dimensional feature vector ϕ_A (as illustrated in Figure 3). We pre-train our appearance model using a Softmax classifier for 0/1 classification problem, whether BB_i^{t+1} corresponds to a true appearance trajectory BB_i^1, \ldots, BB_i^t . When combining with other cues, we use ϕ_A of size 500 as part of the input to our target RNN (O).

Note that we use a 16-layer VGGNet as our CNN in Figure 3. We begin with the pre-trained weights of this network, remove the last FC layer and add an FC layer of size 500 so that the network now outputs a 500-dimensional vector. We then train this CNN for the re-identification task for which the details can be found in Section 4.3.

3.3. Motion

The second cue of our overall framework is the independent motion property of each target. It can help tracking targets that are occluded or lost. One key challenge is to handle the noisy detections. Even when the real motion of a target is linear, since detections can be noisy, the sequence of coordinates and hence velocities can be non-linear - especially if we reason on the image plane. We train a Long Short-Term Memory (LSTM) network on trajectories of noisy 2D velocities (extracted by our motion feature extractor) to be able to learn these non-linearities from data (see figure 4).

Architecture: Let the velocity of target *i* at the *t*-th timestep be defined as:

 $v_i^t = (vx_i^t, vy_i^t) = (x_i^t - x_i^{t-1}, y_i^t - y_i^{t-1}),$ where (x_i^t, y_i^t) are the 2D coordinates of each target on the image plane (center of the bounding boxes).

Our motion RNN (M) is an LSTM that accepts as inputs the velocities of a specific target at timesteps $1, \ldots, t$ as motion features, and produces an H-dimensional output ϕ_i . We also pass the velocity vector of the detection j at timestep t + 1 (which we wish to determine whether it corresponds to the true trajectory of target i or not) through a fully-connected layer that maps it to an H-dimensional vector ϕ_j (this makes ϕ_j the same size as ϕ_i). The LSTM output is then concatenated with this vector, and the result is passed to another fully connected layer which brings the 2H dimensional vector to a k dimensional feature vector ϕ_M (as illustrated in Figure 4). We pre-train our motion

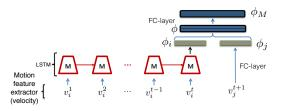


Figure 4. Our motion model. The inputs are the 2D velocities of the target (on the image plane). The output is a feature vector ϕ_M that encodes if velocity v_i^{t+1} corresponds to a true trajectory $v_i^1, v_i^2, \dots, v_i^t$

model using a Softmax classifier for 0/1 classification problem, whether velocity v_i^{t+1} corresponds to a true trajectory v_i^1, \ldots, v_i^t . When combining with other cues, we use ϕ_M of size 500 as part of the input to our target RNN (O).

3.4. Interaction Model

The motion of a particular target is governed not only by its own previous motion, but also by the behavior of nearby targets. We incorporate this cue into our overall framework by formulating an interaction model. Since the number of nearby targets can vary, in order to use the same size input, we model the neighborhood of each target as a fixed size occupancy grid. The occupancy grids are extracted from our interaction feature extractor. For each target, we use an LSTM network to model the sequence of occupancy grids (see Figure 6).

Architecture: Let $O_i^1, O_i^2, \ldots, O_i^t$ represent the 2D occupancy grid for target i at timesteps $1, \ldots, t$. The positions of all the neighbors are pooled in this map. The m, n element of the map is simply given by:

$$O_i^t(m,n) = \bigvee_{j \in \mathcal{N}_i} \mathbf{1}_{mn} [x_j^t - x_i^t, y_j^t - y_i^t]$$

Where \vee is logical disjunction, $\mathbf{1}_{mn}[x, y]$ is an indicator function to check if the person located at (x, y) is in the (m, n) cell of the grid, and \mathcal{N}_i is the set of neighbors corresponding to person i. The map is further represented as a vector (see Figure 6). Note that all the 2D locations of targets are their equivalent bounding box centers on the image plane.

Our interaction RNN (I) is an LSTM that accepts as input the occupancy grids centered on a specific target for timesteps $1, \ldots, t$ (extracted by the interaction feature extractor) and produces H-dimensional output ϕ_i for each timestep. We also pass the occupancy grid of detection jat timestep t + 1 (which we wish to determine whether it corresponds to the true trajectory of target i or not) through a fully-connected layer that maps it to an H-dimensional vector space ϕ_i (this makes ϕ_i the same size as ϕ_i). The LSTM output is then concatenated with this vector resulting in vector ϕ , which is passed to another fully connected layer that brings the 2H dimensional vector ϕ to the space

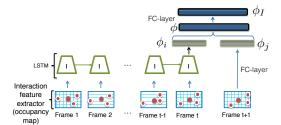


Figure 5. Our interaction model. The inputs are the occupancy maps across time (on the image plane). The output is a feature vector ϕ_I that encodes if the occupancy map at time t + 1 corresponds to a true trajectory of occupancy maps at time $1, 2, \ldots, t$.

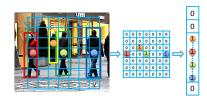


Figure 6. Illustration of the steps involved in computing the occupancy map. The location of the bounding box centers of nearby targets are encoded in a grid –occupancy map– centered around the target. For implementation purposes, the map is represented as a vector.

of k dimensional feature vector ϕ_I (as illustrated in Figure 5). We pre-train our interaction model using a Softmax classifier for 0/1 classification problem. Similar to the motion model, when combining with other cues, we use ϕ_I of size 500 as part of the input to our target RNN (O).

3.5. Target

Our overarching model shown in figure 2 is constructed by combining the appearance, motion, and interaction RNNs through another RNN which is referred to as the target RNN (O).

The training proceeds in two stages:

- (i) First, networks A, M and I (corresponding to appearance, motion, and interaction RNNs) as well as the CNN (appearance feature extractor) are pre-trained separately. We use a standard Softmax classifier and cross-entropy loss. Each RNN outputs the probabilities for the positive and negative classes, where positive indicates that the new detected object matches the previous trajectory of the target (in either case of appearance, motion, or interaction properties, depending on the RNN in charge), and negative indicates otherwise.
- (ii) Second, the target RNN is jointly trained end-to-end with the component RNNs A, M, and I. The output vectors of the A, M, and I networks are concatenated

into a single feature vector and serve as input to the target RNN. Our target RNN has the capacity to learn long term dependencies of all cues across time. The last hidden state of the target RNN (*H* dimensional) goes through a fully-connected layer resulting in a feature vector $\phi(t, d)$ that encodes all these long term dependencies of all cues across time. Our target RNN is also trained to perform the task of data association – outputs the score of whether a detection (d) corresponds to a target (t) from $\phi(t, d)$ using a Softmax classifier and cross-entropy loss.

In both above training stages, the networks are trained using MOT15 and MOT16 training data, in which positive examples are true pedestrian trajectories (consisting of appearances, velocities, and occupancy maps depending of the RNN), and negative examples are constructed by altering the pedestrian's appearance or location in the final frame of the trajectory simply by choosing another target's properties for the final frame. We use the ground-truth boxes and add noise by modifying the center of box, width and height. We also create fake occlusions by dropping GT boxes from some frames.

4. Experimental Results

We have presented our multi-cue representation learning framework to compute the similarity score between a sequence of observations and a new detection. We use our learned representation to tackle the Multi-target Tracking problem. We first present the overall performance of our framework on the MOT challenge [39] and then present more insights and analysis on our representation.

4.1. Multi-Target Tracking

To recall, we use our learned representation in the MDP framework [78]. We simply replaced their features with the features extracted by our model without changing the rest of the framework. We have one target LSTM for each target, and the MDP framework tracks the targets using the similarity computed with our learned representation.

Metrics. We report the same metric as the suggested ones in the MOT2D Benchmark challenge [39]: Tracking Accuracy (MOTA), Multiple Object Tracking Precision (MOTP), Mostly Track targets (MT), Mostly Lost targets (ML), False Positives (FP), False Negatives (FN), ID Switches (IDS), and finally the number of frames processed in one second (Hz) which indicates the speed of a tracking method.

Implementation Details. In all experiments the values of parameters H, k, and sequence lengths are 128, 100, and 6 respectively for all RNNs. Moreover, in section 3.4 the image is sampled uniformly with a 15*15 grid where a 7*7 sub-grid centered around a specific person is used as its oc-

Method	MOTA	MOTP	Rcll	Prcn	MT	ML
MDP [78] + Lin	51.5	74.2	74.1	80.1	44.2%	20.9%
MDP + SF [80]	73.5	77.1	84.4	91.5	58.1%	25.5%
MDP + SF-mc [62]	75.6	78.2	86.1	92.6	60%	23.2%
AMIR-ours (MOT)	78.6	79.4	88.2	93.9	69.7%	19.5%
AMIR-ours (MOT+Drone)	82.9	80.3	92.3	95.3	85%	15.2%

Table 1. MOT tracking results on Stanford Drone Dataset. AMIR (MOT) version has been only trained on the MOT challenge training data and has not been fine-tuned on the Stanford drone dataset. Whereas, AMIR (MOT+Drone) version has been also fine-tuned on the drone dataset.

cupancy grid. The network hyper-parameters are chosen by cross validation and our framework was trained with Adam update. Training the RNN's occurs from scratch, with mini-batch size of 64, and learning rate of 0.002, sequentially decreased every 10 epochs by a factor of 10 (for 50 epochs). Note that this is same for training all RNNs. Moreover, we use our method in the MDP framework [78]. For each target, MDP has two processes. First, it independently tracks the target with a single object tracker based on optical flow. Then, when the target gets occluded, the single object tracker stops tracking and a bi-partite graph is constructed similar to Figure 2. The Hungarian algorithm is used to recover occluded targets. Note that MDP also proposes to learn a similarity score given a hand-crafted representation. We replace their representation with the output of our target RNN ($\phi(t, d)$) to demonstrate the strength of our learning method.

MOT Challenge Benchmark. We report the quantitative results of our method on the 2DMOT 2015 Benchmark [39], and MOT16 [48] in Table 5 and 6. This challenges share the training and testing set for 11 and 14 sequences respectively. We used their publicly shared noisy detections. Our method outperforms previous methods on multiple metrics such as the MOTA, MT, and ML. Our MOTA even outperforms offline methods (in the 2015 challenge) that have access to the whole set of future detections to reason on the data association step. Using long term dependencies of multiple cues makes our method to recover back to the right target after an occlusion or drift; hence we have higher MT and lower ML but our IDS is higher. Indeed, when targets are occluded, our method can wrongly assign them to other detections. But when the targets re-appear, our method re-matches them with the correct detections. Such process leads to a high number of switches. Nevertheless, the MT metric remains high.

The impact of our learned representation becomes evident compared with the previously published MDP method. By only switching the representation and keeping the same data association method proposed in [78], we obtain a 20% relative boost in MOTA. The benefits of our representation are further emphasized with the Stanford dataset [62].

Stanford Drone Dataset. As we have mentioned be-

fore, one of the main advantages of our model compared to other multi-target tracking methods is the similarity score which is a function of multiple cues across time and seeks to use the right cues at each time. Often, some cues should vote for the similarity score since the others are not discriminant enough or very noisy. To test the power of our method, we also conduct experiments by testing our multitarget tracking experiments on videos that are very different from the MOT challenge [39], i.e., the Stanford Drone Dataset [62]. All targets are small and hence appearance models might be faulty (as illustrated in Figure 9). In table 1, we compare our method with previously reported MDPbased methods. Our method outperforms all the MDPbased methods on all metrics. Even without fine-tuning our representation on the drone dataset, our method outperforms previous works. After fine-tuning, we obtain the best performance as expected. It shows the power of a datadriven method to learn a representation over any input signal.

In the reminder of this section, we analyze the performance of our representation with an ablation study as well as more insights on our appearance on more specific tasks.

4.2. Ablation Study

The underlying motivation of our proposed framework is to address the following two challenges (as listed in the introduction): effectively modeling the history of each cue, and effectively combining multiple cues. We now present experiments towards these two goals on the validation set of the 2DMOT2015 challenge [39]. We use the same evaluation protocol (training and test splits) as in [78] for our validation set.

Impact of the History. One of the advantages of our representation compared to the previous ones is the capacity to learn long term dependencies of cues across time, i.e., retaining information from the past. We investigate the impact of changing the sequence length of the LSTMs on tracking accuracy, where sequence length of an LSTM is the number of unrolled time steps used while training the LSTM. Figure 7 (b) shows the MOTA score of different components for the validation set, under different LSTM sequence lengths for our target LSTM. We can see that increasing the LSTM sequence length positively impacts the MOTA. The performance saturates after 3 frames on the Stanford drone dataset and after 6 frames on the MOTChallenge dataset. These results confirm our claim that RNN can effectively model the history of a cue. Moreover, the difference between the MOT and Stanford dataset can be explained by the difference in the datasets. The drone dataset does not have any long term occlusion whereas the MOT has full long-term occlusions. Our framework learns to encode long-term temporal dependencies across multiple cues that helps recovering from long-term occlusions. We claim if most occlusions

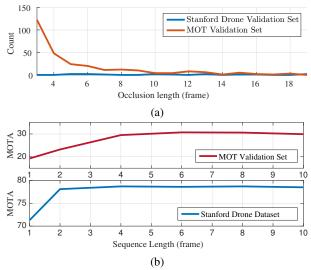


Figure 7. (a) Occlusion length distribution in MOT and Stanford Drone dataset validation set. (b) Analysis of the used sequence length (memory) for our model on the MOT validation set for both datasets. We report the MOTA scores.

Tracker	MOTA	MOTP	MT	ML	FP	FN	IDS
AMIR	30.8	73.8	14	51.7	2,563	13,127	98
Exp 1	18.2	71.2	7.1	72.1	3,851	15,893	350
Exp 2	12.9	71.0	4.3	75.9	4,259	16,751	396

Table 2. Analysis of our model on the MOT validation set compared to FC baselines. First, using FC only instead of the target RNN (O) or top RNN (Exp 1) and second, FC layer for all RNNs (Exp 2).

are less than n frame long we at least need to keep dependencies over past n frames to be able to recover the object from an occlusion. Figure 7 (a) depicts that most occlusions (more than 80 percent) happen for less than 6 frames in the MOT dataset which supports why the MOTA saturates after sequence length of 6, see figure 7 (b). Whereas since the Drone dataset does not have any long term occlusions our model does not need long term dependencies. Nevertheless, we can see that modeling the sequence of observations on both datasets positively impacts the similarity score hence tracking performance.

In order to further support our use of RNNs for modeling the temporal dependencies in the MTT framework we conduct experiments using fully-connected layers instead of RNNs. We provide results of two experiments, one replacing only the target LSTM with an FC, and a second experiment in which we replaced all LSTM networks with FCs. Table 2 shows the results of this experiment.

Impact of Multiple Cues. We investigate the contribution of different cues in our framework by measuring the performance in terms of MOTA on the validation set. Figure 8 presents the results of our ablation study. The appearance cue is the most important one. Each cues helps to increase

Tracker	MOTA	MOTP	MT	ML	FP	FN	IDS
A+M+I	30.8	73.8	14	51.7	2,563	13,127	98
A+M	28.8	73.9	13.5	52.1	2,776	13,361	134
A+I	27.4	73.9	12	53.4	2,679	13,991	136
M+I	22	73.8	9.8	52.1	2,714	14,954	298
A	23.7	73.7	11.5	55.6	3,359	14,001	138
М	19.2	73.7	8.5	68.4	3,312	15,023	313
Ι	15.4	73.5	5.6	69.9	3,061	16,250	354

Table 3. Analysis of our model on the MOT validation set using different set of components (A) Appearance, (M) Motion, and (I) Interaction. We report the standard MOT metrics.

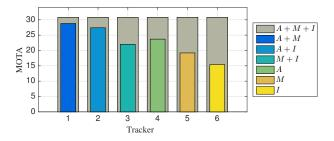


Figure 8. Analysis of our model on the MOT validation set using different set of components (A) Appearance, (M) Motion, and (I) Interaction. We report the MOTA scores.

Method	Rank 1	Rank 5	Rank 10
FPNN [42]	19.9	49.3	64.7
BoW [94]	23	45	55.7
ConvNet [2]	45	75.3	95
LX [43]	46.3	78.9	88.6
MLAPG [44]	51.2	83.6	92.1
SS-SVM [91]	51.2	80.8	89.6
SI-CI [75]	52.2	84.3	92.3
DNS [90]	54.7	84.8	94.8
SLSTM [72]	57.3	80.1	88.3
Ours	55.9	81.7	95.1

Table 4. Performance comparison our appearance feature extractor with state-of-the-art algorithms for the CUHK03 dataset.

the performance. It is worth to point out our proposed interaction cue positively impacts the overall performance. Our proposed target LSTM (in charge of combining all the other RNNs) effectively reason on all the cues to increase the performance. Table 3 reports more details on the impact of each cue on the various tracking metrics.

4.3. Re-identification Task

For completeness, we report the performance of our appearance cue on a re-identification task. We construct a Siamese CNN using the same pre-trained CNN used as our appearance feature extractor in Section 3.2. We train our Siamese CNN on positive and negative samples extracted from two MOT2D and CUHK03 datasets [39, 42]. We extracted more than 500k of positive and negative samples from 2DMOT2015 and CUHK03. In case of MOT2D,

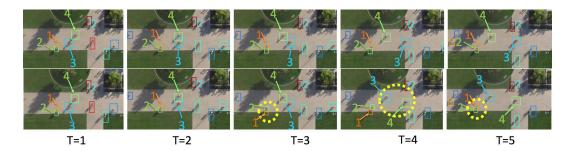


Figure 9. Qualitative results on the Stanford Drone dataset [62]. The first row presents the tracking results of our method whereas the second row presents the results of MDP+SF-mc [62]. The dashed circles illustrate ID switches in the previous method.

Tracker	Tracking Mode	MOTA↑	MOTP↑	MT↑	ML↓	FP↓	FN↓	IDS↓	Frag↓	Hz↑
SiameseCNN [38]	Offline	29.0	71.2	8.5%	48.4%	5,160	37,798	639	1,316	52.8
CNNTCM [74]	Offline	29.6	71.8	11.2%	44.0%	7,786	34,733	712	943	1.7
TSMLCDEnew [73]	Offline	34.3	71.7	14.0%	39.4%	7,869	31,908	618	959	6.5
JointMC [29]	Offline	35.6	71.9	23.2%	39.3%	10,580	28,508	457	969	0.6
TC_ODAL [6]	Online	15.1	70.5	3.20%	55.80%	12,970	38,538	637	1,716	1.7
RMOT [84]	Online	18.6	69.6	5.30%	53.30%	12,473	36,835	684	1,282	7.9
SCEA [82]	Online	29.1	71.1	8.9%	47.3%	6,060	36,912	604	1,182	6.8
MDP [78]	Online	30.3	71.3	13.00%	38.40%	9,717	32,422	680	1,500	1.1
TDAM [83]	Online	33.0	72.8	13.3%	39.1%	10,064	30,617	464	1,506	5.9
AMIR (ours)	Online	37.6	71.7	15.8%	26.8%	7,933	29,397	1,026	2,024	1.0

Table 5. Tracking performance on the test set of the 2D MOT 2015 Benchmark with public detections.

Tracker	Tracking Mode	MOTA↑	MOTP↑	MT↑	ML↓	FP↓	FN↓	IDS↓	Frag \downarrow	$Hz\uparrow$
LINF1 [15]	Offline	41	74.8	11.60%	51.30%	7,896	99,224	430	963	1.1
MHT_DAM [33]	Offline	42.9	76.6	13.60%	46.90%	5,668	97,919	499	659	0.8
JMC [81]	Offline	46.3	75.7	15.50%	39.70%	6,373	90,914	657	1,114	0.8
NOMT [9]	Offline	46.4	76.6	18.30%	41.40%	9,753	87,565	359	504	2.6
OVBT [7]	Online	38.4	75.4	7.50%	47.30%	11,517	99,463	1,321	2,140	0.3
EAMTT_pub [64]	Online	38.8	75.1	7.90%	49.10%	8,114	102,452	965	1,657	11.8
oICF [32]	Online	43.2	74.3	11.30%	48.50%	6,651	96,515	381	1,404	0.4
AMIR (ours)	Online	47.2	75.8	14.0%	41.6%	2,681	92,856	774	1,675	1

Table 6. Tracking performance on the test set of the MOT16 Benchmark with public detections.

we use instances of the same target that occur in different frames for positive pairs, and we use instances of different targets across all frames for negative pairs. Network hyperparameters are chosen by cross validation. The mini-batch size of 64, learning rate of 0.001, sequentially decreased every 2 epochs by a factor 10 (for 20 epochs). We evaluate our appearance model on CUHK03 re-identification benchmark [92]. Table 4 presents our results for Rank 1, Rank 5, and Rank 10 accuracies. Our method achieves 55.9 percent of accuracy for Rank 1 which is competitive against the state-of-the-art method (57.3%). When measuring the re-identification rate for Rank 10, our appearance model outperforms previous methods. This is a crucial indicator for showing that our model can extract meaningful feature representations for re-identification task.

5. Conclusions

We have presented a method that encodes dependencies across multiple cues over a temporal window. Our learned multi-cue representation is used to compute the similarity scores in a tracking framework. We showed that by switching the existing state-of-the-art representation with our proposed one, the tracking performance (measured as MOTA) increases by 20 %. Consequently, our method ranks first in existing benchmarks. In future work, we plan to run our experiments on different tracking challenges such as DukeMTMC [60] to empirically demonstrate performance on longer occlusions. Moreover, we plan to use our datadriven method to track any social animal such as ants, in which their appearance and dynamics are quite different from humans. It will be exciting to learn a representation for such collective behavior and help researchers in biology to get more insights in their field.

6. Acknowledgement

The research reported in this publication was supported by funding from the Toyota Research (1186781-31-UDARO), ONR (1196026-1-TDVWE), and CloudMinds.

References

- A. Adam, E. Rivlin, and I. Shimshoni. Robust fragmentsbased tracking using the integral histogram. In 2006 IEEE Computer Society Conference on Computer Vision and Pattern Recognition (CVPR'06), volume 1, pages 798–805. IEEE, 2006. 1, 3
- [2] E. Ahmed, M. Jones, and T. K. Marks. An improved deep learning architecture for person re-identification. In *Proceed*ings of the IEEE Conference on Computer Vision and Pattern Recognition, pages 3908–3916, 2015. 7
- [3] A. Alahi, K. Goel, V. Ramanathan, A. Robicquet, L. Fei-Fei, and S. Savarese. Social lstm: Human trajectory prediction in crowded spaces. In *Proceedings of the IEEE Conference on Computer Vision and Pattern Recognition*, pages 961–971, 2016. 2
- [4] A. Alahi, A. Haque, and L. Fei-Fei. Rgb-w: When vision meets wireless. In *Proceedings of the IEEE International Conference on Computer Vision*, pages 3289–3297, 2015.
- [5] S. Ali and M. Shah. Floor fields for tracking in high density crowd scenes. In *Computer Vision–ECCV 2008*, pages 1–14. Springer, 2008. 2
- [6] S.-H. Bae and K.-J. Yoon. Robust online multi-object tracking based on tracklet confidence and online discriminative appearance learning. In 2014 IEEE Conference on Computer Vision and Pattern Recognition, pages 1218–1225. IEEE, 2014. 8
- [7] Y. Ban, S. Ba, X. Alameda-Pineda, and R. Horaud. Tracking multiple persons based on a variational bayesian model. In *European Conference on Computer Vision*, pages 52–67. Springer, 2016. 8
- [8] M. D. Breitenstein, F. Reichlin, B. Leibe, E. Koller-Meier, and L. Van Gool. Robust tracking-by-detection using a detector confidence particle filter. In *Computer Vision, 2009 IEEE 12th International Conference on*, pages 1515–1522. IEEE, 2009. 2
- [9] W. Choi. Near-online multi-target tracking with aggregated local flow descriptor. In *Proceedings of the IEEE International Conference on Computer Vision*, pages 3029–3037, 2015. 8
- [10] W. Choi and S. Savarese. Multiple target tracking in world coordinate with single, minimally calibrated camera. In *Computer Vision–ECCV 2010*, pages 553–567. Springer, 2010. 2
- [11] C. Dicle, O. I. Camps, and M. Sznaier. The way they move: Tracking multiple targets with similar appearance. In *Proceedings of the IEEE International Conference on Computer Vision*, pages 2304–2311, 2013. 2
- [12] A. Elfes. Using occupancy grids for mobile robot perception and navigation. *Computer*, 22(6):46–57, 1989. 1
- [13] A. Ess, B. Leibe, K. Schindler, and L. Van Gool. A mobile vision system for robust multi-person tracking. In *Computer Vision and Pattern Recognition*, 2008. CVPR 2008. IEEE Conference on, pages 1–8. IEEE, 2008. 1
- [14] A. Ess, K. Schindler, B. Leibe, and L. Van Gool. Improved multi-person tracking with active occlusion handling. In *ICRA Workshop on People Detection and Tracking*, volume 2. Citeseer, 2009. 1

- [15] L. Fagot-Bouquet, R. Audigier, Y. Dhome, and F. Lerasle. Improving multi-frame data association with sparse representations for robust near-online multi-object tracking. In *European Conference on Computer Vision*, pages 774–790. Springer, 2016. 8
- [16] E. Fontaine, A. H. Barr, and J. W. Burdick. Model-based tracking of multiple worms and fish. In *ICCV Workshop on Dynamical Vision*. Citeseer, 2007. 1
- [17] Freepik. Black silhouettes of mans and woman walking. Designed by Freepik.com. 1
- [18] M. Golbabaee, A. Alahi, and P. Vandergheynst. Scoop: A real-time sparsity driven people localization algorithm. *Journal of mathematical imaging and vision*, 48(1):160–175, 2014. 1
- [19] H. Grabner, M. Grabner, and H. Bischof. Real-time tracking via on-line boosting. In *BMVC*, volume 1, page 6, 2006. 2
- [20] K. He, X. Zhang, S. Ren, and J. Sun. Delving deep into rectifiers: Surpassing human-level performance on imagenet classification. In *Proceedings of the IEEE International Conference on Computer Vision*, pages 1026–1034, 2015. 1
- [21] K. He, X. Zhang, S. Ren, and J. Sun. Deep residual learning for image recognition. In *Proceedings of the IEEE Conference on Computer Vision and Pattern Recognition*, pages 770–778, 2016. 1
- [22] D. Helbing and P. Molnar. Social force model for pedestrian dynamics. *Physical review E*, 51(5):4282, 1995. 2
- [23] D. Held, S. Thrun, and S. Savarese. Learning to track at 100 fps with deep regression networks. In *European Conference* on Computer Vision, pages 749–765. Springer, 2016. 2
- [24] S. Hong and B. Han. Visual tracking by sampling treestructured graphical models. In *European Conference on Computer Vision*, pages 1–16. Springer, 2014. 2
- [25] M. Hu, S. Ali, and M. Shah. Detecting global motion patterns in complex videos. In *Pattern Recognition*, 2008. ICPR 2008. 19th International Conference on, pages 1–5. IEEE, 2008. 2
- [26] C. Huang, B. Wu, and R. Nevatia. Robust object tracking by hierarchical association of detection responses. In *Computer Vision–ECCV 2008*, pages 788–801. Springer, 2008. 2
- [27] H. Izadinia, V. Ramakrishna, K. M. Kitani, and D. Huber. Multi-pose multi-target tracking for activity understanding. In *Applications of Computer Vision (WACV), 2013 IEEE Workshop on*, pages 385–390. IEEE, 2013. 2
- [28] A. Jain, A. R. Zamir, S. Savarese, and A. Saxena. Structuralrnn: Deep learning on spatio-temporal graphs. In Proceedings of the IEEE Conference on Computer Vision and Pattern Recognition, pages 5308–5317, 2016. 2
- [29] M. Keuper, S. Tang, Y. Zhongjie, B. Andres, T. Brox, and B. Schiele. A multi-cut formulation for joint segmentation and tracking of multiple objects. *arXiv preprint arXiv:1607.06317*, 2016. 8
- [30] Z. Khan, T. Balch, and F. Dellaert. An mcmc-based particle filter for tracking multiple interacting targets. In *Computer Vision-ECCV 2004*, pages 279–290. Springer, 2004. 1
- [31] B. Y. S. Khanloo, F. Stefanus, M. Ranjbar, Z.-N. Li, N. Saunier, T. Sayed, and G. Mori. A large margin framework for single camera offline tracking with hybrid cues.

Computer Vision and Image Understanding, 116(6):676–689, 2012. 2

- [32] H. Kieritz, S. Becker, W. Hübner, and M. Arens. Online multi-person tracking using integral channel features. In Advanced Video and Signal Based Surveillance (AVSS), 2016 13th IEEE International Conference on, pages 122– 130. IEEE, 2016. 8
- [33] C. Kim, F. Li, A. Ciptadi, and J. M. Rehg. Multiple hypothesis tracking revisited. In *Proceedings of the IEEE International Conference on Computer Vision*, pages 4696–4704, 2015. 8
- [34] L. Kratz and K. Nishino. Tracking with local spatio-temporal motion patterns in extremely crowded scenes. In *Computer Vision and Pattern Recognition (CVPR), 2010 IEEE Conference on*, pages 693–700. IEEE, 2010. 2
- [35] L. Kratz and K. Nishino. Tracking pedestrians using local spatio-temporal motion patterns in extremely crowded scenes. *IEEE transactions on pattern analysis and machine intelligence*, 34(5):987–1002, 2012. 2
- [36] C.-H. Kuo and R. Nevatia. How does person identity recognition help multi-person tracking? In *Computer Vision* and Pattern Recognition (CVPR), 2011 IEEE Conference on, pages 1217–1224. IEEE, 2011. 1, 3
- [37] N. Le, A. Heili, and J.-M. Odobez. Long-term time-sensitive costs for crf-based tracking by detection. In *European Conference on Computer Vision*, pages 43–51. Springer, 2016.
- [38] L. Leal-Taixé, C. Canton-Ferrer, and K. Schindler. Learning by tracking: Siamese cnn for robust target association. arXiv preprint arXiv:1604.07866, 2016. 2, 8
- [39] L. Leal-Taixé, A. Milan, I. Reid, S. Roth, and K. Schindler. MOTChallenge 2015: Towards a benchmark for multitarget tracking. arXiv:1504.01942 [cs], Apr. 2015. arXiv: 1504.01942. 2, 5, 6, 7
- [40] B. Leibe, K. Schindler, N. Cornelis, and L. Van Gool. Coupled object detection and tracking from static cameras and moving vehicles. *Pattern Analysis and Machine Intelligence*, *IEEE Transactions on*, 30(10):1683–1698, 2008. 2
- [41] K. Li, E. D. Miller, M. Chen, T. Kanade, L. E. Weiss, and P. G. Campbell. Cell population tracking and lineage construction with spatiotemporal context. *Medical image analysis*, 12(5):546–566, 2008. 1
- [42] W. Li, R. Zhao, T. Xiao, and X. Wang. Deepreid: Deep filter pairing neural network for person re-identification. In *Proceedings of the IEEE Conference on Computer Vision and Pattern Recognition*, pages 152–159, 2014. 7
- [43] S. Liao, Y. Hu, X. Zhu, and S. Z. Li. Person re-identification by local maximal occurrence representation and metric learning. In *Proceedings of the IEEE Conference on Computer Vision and Pattern Recognition*, pages 2197–2206, 2015. 7
- [44] S. Liao and S. Z. Li. Efficient psd constrained asymmetric metric learning for person re-identification. In *Proceedings* of the IEEE International Conference on Computer Vision, pages 3685–3693, 2015. 7
- [45] C.-W. Lu, C.-Y. Lin, C.-Y. Hsu, M.-F. Weng, L.-W. Kang, and H.-Y. M. Liao. Identification and tracking of players

in sport videos. In *Proceedings of the Fifth International Conference on Internet Multimedia Computing and Service*, pages 113–116. ACM, 2013. 1

- [46] W. Luo, T.-K. Kim, B. Stenger, X. Zhao, and R. Cipolla. Bilabel propagation for generic multiple object tracking. In *Proceedings of the IEEE Conference on Computer Vision* and Pattern Recognition, pages 1290–1297, 2014. 1
- [47] E. Meijering, O. Dzyubachyk, I. Smal, and W. A. van Cappellen. Tracking in cell and developmental biology. In *Seminars in cell & developmental biology*, volume 20, pages 894– 902. Elsevier, 2009. 1
- [48] A. Milan, L. Leal-Taixe, I. Reid, S. Roth, and K. Schindler. Mot16: A benchmark for multi-object tracking. arXiv preprint arXiv:1603.00831, 2016. 2, 6
- [49] A. Milan, S. Roth, and K. Schindler. Continuous energy minimization for multitarget tracking. *IEEE transactions on pattern analysis and machine intelligence*, 36(1):58–72, 2014. 2
- [50] P. Mordohai and G. Medioni. Dimensionality estimation, manifold learning and function approximation using tensor voting. *Journal of Machine Learning Research*, 11(Jan):411–450, 2010. 2
- [51] J. Munkres. Algorithms for the assignment and transportation problems. *Journal of the society for industrial and applied mathematics*, 5(1):32–38, 1957. 3
- [52] H. Nam and B. Han. Learning multi-domain convolutional neural networks for visual tracking. In *Proceedings of the IEEE Conference on Computer Vision and Pattern Recognition*, pages 4293–4302, 2016. 2
- [53] P. Nillius, J. Sullivan, and S. Carlsson. Multi-target trackinglinking identities using bayesian network inference. In *Computer Vision and Pattern Recognition*, 2006 IEEE Computer Society Conference on, volume 2, pages 2187–2194. IEEE, 2006. 1
- [54] K. Okuma, A. Taleghani, N. De Freitas, J. J. Little, and D. G. Lowe. A boosted particle filter: Multitarget detection and tracking. In *Computer Vision-ECCV 2004*, pages 28–39. Springer, 2004. 2
- [55] S. Oron, A. Bar-Hille, and S. Avidan. Extended lucaskanade tracking. In *European Conference on Computer Vi*sion, pages 142–156. Springer, 2014. 2
- [56] S. Oron, A. Bar-Hillel, and S. Avidan. Real-time trackingwith-detection for coping with viewpoint change. *Machine Vision and Applications*, 26(4):507–518, 2015. 2
- [57] S. Pellegrini, A. Ess, K. Schindler, and L. Van Gool. You'll never walk alone: Modeling social behavior for multi-target tracking. In *Computer Vision, 2009 IEEE 12th International Conference on*, pages 261–268. IEEE, 2009. 1, 2
- [58] S. Pellegrini, A. Ess, and L. Van Gool. Improving data association by joint modeling of pedestrian trajectories and groupings. In *European Conference on Computer Vision*, pages 452–465. Springer, 2010. 1, 2
- [59] A. Petrovskaya and S. Thrun. Model based vehicle detection and tracking for autonomous urban driving. *Autonomous Robots*, 26(2-3):123–139, 2009. 1
- [60] E. Ristani, F. Solera, R. Zou, R. Cucchiara, and C. Tomasi. Performance measures and a data set for multi-target, multicamera tracking. In *European Conference on Computer Vi*sion, pages 17–35. Springer, 2016. 8

- [61] E. Ristani and C. Tomasi. Tracking multiple people online and in real time. In Asian Conference on Computer Vision, pages 444–459. Springer, 2014. 2
- [62] A. Robicquet, A. Sadeghian, A. Alahi, and S. Savarese. Learning social etiquette: Human trajectory understanding in crowded scenes. In *European Conference on Computer Vision*, pages 549–565. Springer, 2016. 2, 6, 8
- [63] M. Rodriguez, S. Ali, and T. Kanade. Tracking in unstructured crowded scenes. In 2009 IEEE 12th International Conference on Computer Vision, pages 1389–1396. IEEE, 2009. 2
- [64] R. Sanchez-Matilla, F. Poiesi, and A. Cavallaro. Online multi-target tracking with strong and weak detections. In *European Conference on Computer Vision*, pages 84–99. Springer, 2016. 1, 8
- [65] P. Scovanner and M. F. Tappen. Learning pedestrian dynamics from the real world. In *Computer Vision, 2009 IEEE 12th International Conference on*, pages 381–388. IEEE, 2009. 2
- [66] K. Shafique, M. W. Lee, and N. Haering. A rank constrained continuous formulation of multi-frame multi-target tracking problem. In *Computer Vision and Pattern Recognition*, 2008. *CVPR 2008. IEEE Conference on*, pages 1–8. IEEE, 2008. 2
- [67] G. Shu, A. Dehghan, O. Oreifej, E. Hand, and M. Shah. Partbased multiple-person tracking with partial occlusion handling. In *Computer Vision and Pattern Recognition (CVPR)*, 2012 IEEE Conference on, pages 1815–1821. IEEE, 2012. 1, 3
- [68] F. Solera, S. Calderara, E. Ristani, C. Tomasi, and R. Cucchiara. Tracking social groups within and across cameras. *IEEE Transactions on Circuits and Systems for Video Technology*. 2
- [69] C. Spampinato, Y.-H. Chen-Burger, G. Nadarajan, and R. B. Fisher. Detecting, tracking and counting fish in low quality unconstrained underwater videos. *VISAPP* (2), 2008:514– 519, 2008. 1
- [70] C. Spampinato, S. Palazzo, D. Giordano, I. Kavasidis, F.-P. Lin, and Y.-T. Lin. Covariance based fish tracking in reallife underwater environment. In *VISAPP (2)*, pages 409–414, 2012. 1
- [71] S. Tang, B. Andres, M. Andriluka, and B. Schiele. Multiperson tracking by multicut and deep matching. In *European Conference on Computer Vision*, pages 100–111. Springer, 2016. 2
- [72] R. R. Varior, B. Shuai, J. Lu, D. Xu, and G. Wang. A siamese long short-term memory architecture for human reidentification. In *European Conference on Computer Vision*, pages 135–153. Springer, 2016. 7
- [73] B. Wang, G. Wang, K. L. Chan, and L. Wang. Tracklet association by online target-specific metric learning and coherent dynamics estimation. *IEEE transactions on pattern analysis* and machine intelligence, 2016. 8
- [74] B. Wang, L. Wang, B. Shuai, Z. Zuo, T. Liu, K. Luk Chan, and G. Wang. Joint learning of convolutional neural networks and temporally constrained metrics for tracklet association. In *Proceedings of the IEEE Conference on Computer Vision and Pattern Recognition Workshops*, pages 1–8, 2016.

- [75] F. Wang, W. Zuo, L. Lin, D. Zhang, and L. Zhang. Joint learning of single-image and cross-image representations for person re-identification. In *Proceedings of the IEEE Conference on Computer Vision and Pattern Recognition*, pages 1288–1296, 2016. 7
- [76] L. Wen, Z. Lei, S. Lyu, S. Z. Li, and M.-H. Yang. Exploiting hierarchical dense structures on hypergraphs for multi-object tracking. *IEEE transactions on pattern analysis and machine intelligence*, 38(10):1983–1996, 2016. 2
- [77] Z. Wu, A. Thangali, S. Sclaroff, and M. Betke. Coupling detection and data association for multiple object tracking. In *Computer Vision and Pattern Recognition (CVPR), 2012 IEEE Conference on*, pages 1948–1955. IEEE, 2012. 2
- [78] Y. Xiang, A. Alahi, and S. Savarese. Learning to track: Online multi-object tracking by decision making. In *Proceed*ings of the IEEE International Conference on Computer Vision, pages 4705–4713, 2015. 1, 2, 5, 6, 8
- [79] J. Xing, H. Ai, L. Liu, and S. Lao. Multiple player tracking in sports video: A dual-mode two-way bayesian inference approach with progressive observation modeling. *Image Processing, IEEE Transactions on*, 20(6):1652–1667, 2011.
- [80] K. Yamaguchi, A. C. Berg, L. E. Ortiz, and T. L. Berg. Who are you with and where are you going? In *Computer Vision* and Pattern Recognition (CVPR), 2011 IEEE Conference on, pages 1345–1352. IEEE, 2011. 1, 2, 6
- [81] B. Yang and R. Nevatia. Multi-target tracking by online learning of non-linear motion patterns and robust appearance models. In *Computer Vision and Pattern Recognition (CVPR), 2012 IEEE Conference on*, pages 1918–1925. IEEE, 2012. 2, 8
- [82] B. Yang and R. Nevatia. An online learned crf model for multi-target tracking. In *Computer Vision and Pattern Recognition (CVPR), 2012 IEEE Conference on*, pages 2034–2041. IEEE, 2012. 2, 8
- [83] M. Yang and Y. Jia. Temporal dynamic appearance modeling for online multi-person tracking. *Computer Vision and Image Understanding*, 153:16–28, 2016. 8
- [84] J. H. Yoon, M.-H. Yang, J. Lim, and K.-J. Yoon. Bayesian multi-object tracking using motion context from multiple objects. In 2015 IEEE Winter Conference on Applications of Computer Vision, pages 33–40. IEEE, 2015. 8
- [85] Q. Yu, G. Medioni, and I. Cohen. Multiple target tracking using spatio-temporal markov chain monte carlo data association. In 2007 IEEE Conference on Computer Vision and Pattern Recognition, pages 1–8. IEEE, 2007. 2
- [86] A. R. Zamir, A. Dehghan, and M. Shah. Gmcp-tracker: Global multi-object tracking using generalized minimum clique graphs. In *Computer Vision–ECCV 2012*, pages 343– 356. Springer, 2012. 2
- [87] M. Zhai, M. J. Roshtkhari, and G. Mori. Deep learning of appearance models for online object tracking. *arXiv preprint* arXiv:1607.02568, 2016. 2
- [88] B. Zhan, D. N. Monekosso, P. Remagnino, S. A. Velastin, and L.-Q. Xu. Crowd analysis: a survey. *Machine Vision* and Applications, 19(5-6):345–357, 2008. 2
- [89] L. Zhang, Y. Li, and R. Nevatia. Global data association for multi-object tracking using network flows. In *Computer Vi-*

sion and Pattern Recognition, 2008. CVPR 2008. IEEE Conference on, pages 1–8. IEEE, 2008. 1, 3

- [90] L. Zhang, T. Xiang, and S. Gong. Learning a discriminative null space for person re-identification. In *Proceedings of the IEEE Conference on Computer Vision and Pattern Recognition*, pages 1239–1248, 2016. 7
- [91] Y. Zhang, B. Li, H. Lu, A. Irie, and X. Ruan. Samplespecific svm learning for person re-identification. In *Proceedings of the IEEE Conference on Computer Vision and Pattern Recognition*, pages 1278–1287, 2016. 7
- [92] W. L. R. Zhao, T. Xiao, and X. Wang. Deepreid: Deep filter pairing neural network for person re-identification. 8
- [93] X. Zhao, D. Gong, and G. Medioni. Tracking using motion patterns for very crowded scenes. In *Computer Vision–ECCV* 2012, pages 315–328. Springer, 2012. 2
- [94] L. Zheng, L. Shen, L. Tian, S. Wang, J. Wang, and Q. Tian. Scalable person re-identification: A benchmark. In *Proceedings of the IEEE International Conference on Computer Vision*, pages 1116–1124, 2015. 7