

# FC<sup>4</sup>: Fully Convolutional Color Constancy with Confidence-weighted Pooling

# Yuanming Hu<sup>1\*</sup> Baoyuan Wang<sup>2</sup> Stephen Lin<sup>2</sup> <sup>1</sup>Tsinghua University, <sup>2</sup>Microsoft Research

yuanmhu@gmail.com, {baoyuanw, stevelin}@microsoft.com

# **Abstract**

Improvements in color constancy have arisen from the use of convolutional neural networks (CNNs). However, the patch-based CNNs that exist for this problem are faced with the issue of estimation ambiguity, where a patch may contain insufficient information to establish a unique or even a limited possible range of illumination colors. Image patches with estimation ambiguity not only appear with great frequency in photographs, but also significantly degrade the quality of network training and inference. To overcome this problem, we present a fully convolutional network architecture in which patches throughout an image can carry different confidence weights according to the value they provide for color constancy estimation. These confidence weights are learned and applied within a novel pooling layer where the local estimates are merged into a global solution. With this formulation, the network is able to determine "what to learn" and "how to pool" automatically from color constancy datasets without additional supervision. The proposed network also allows for end-to-end training, and achieves higher efficiency and accuracy. On standard benchmarks, our network outperforms the previous state-of-the-art while achieving 120× greater efficiency.

#### 1. Introduction

Computational color constancy is a longstanding problem, where the goal is to remove illumination color casts in images. This form of color correction can benefit downstream applications such as visual recognition, where color is an important feature for distinguishing objects. Despite various needs for accurate color constancy, there remains much room for improvement among current algorithms due to the significant challenges that this task presents.

State-of-the-art techniques [38, 6, 7, 31, 5] have harnessed the power of convolutional neural networks (CNNs) to learn color constancy models from large training sets,




Figure 1: The problem (top), the challenge (middle), and our solution (bottom). Some images are from the Color Checker Dataset [21].

composed of photographs and their associated labels for illumination color. Many of these networks operate on sampled image patches as input, and produce corresponding local estimates that are subsequently pooled into a global result.

A major challenge of this patch-based approach is that there commonly exists ambiguity in local estimates, as illustrated in Figure 1 (middle). When inferring the illumination color in a patch, or equivalently the reflectance colors within the local scene area, it is often the case that the patch contains little or no semantic context to help infer its

<sup>\*</sup>This work was done when Yuanming Hu was an intern at Microsoft Research.

reflectance or illumination. If the classes of objects within a patch can be of arbitrary reflectance (such as a painted wall), then there may be a broad range of illuminations that can plausibly explain the patch's appearance in an image. On the other hand, patches containing objects that have an innate color (such as bananas) provide cues that are much more informative for color constancy estimation. In patchbased CNNs, these two types of patches are treated equally, even though patches that are ambiguous for color constancy provide little or no value, and furthermore inject noise into both CNN training and inference. Noisy data adversely affects CNN-based estimation, as noted in recent works on object recognition [34] and image classification [41, 43]. For color constancy, noise is an especially concerning issue, since ambiguous patches occur at high frequency within many photographs and may diminish the influence of more valuable patches.

To address this problem, we propose a fully convolutional network, called FC<sup>4</sup>, where the patches in an input image can differ in influence over the color constancy estimation. This influence is formulated as a confidence weight that reflects the value of a patch for inferring the illumination color. The confidence weights are integrated into a novel pooling layer where they are applied to local patch estimates in determining a global color constancy result. In contrast to existing patch-based CNNs for this problem, which process patches sequentially and individually, FC<sup>4</sup> considers all of the image patches together at the same time, which allows the usefulness of patches to be compared and learned during training. In this way, the network can learn from color constancy datasets about which local areas in an image are informative for color constancy and how to combine their information to produce a final estimation result.

This network design with joint patch processing and confidence-weighted pooling not only distinguishes between useful and noisy data in both the training and evaluation phases, but also confers other advantages including end-to-end training, direct processing of images with arbitrary size, and much faster computation. Our experiments show that FC<sup>4</sup> compares favorably in performance to state-of-the-art techniques, and is also less prone to large estimation errors. Aside from its utility for color constancy, the proposed scheme for learning and pooling confidence weights may moreover be useful for other vision problems in which a global estimate is determined from aggregated local inferences.

#### 2. Related Work

**Color constancy** Methods for computational color constancy fall mainly into two categories: statistics-based and learning-based. The former assumes certain statistical properties of natural scenes, such as an average surface reflectance of gray [11], and solves for an illumination color

that explains the deviation of an image from that property. A unified model for various statistics-based methods was presented by Van De Weijer *et al.* [42].

Learning-based techniques estimate illumination color using a model learned from training data. This approach has become prevalent because of its generally higher accuracy relative to statistics-based methods. Many of these techniques employ models based on handcrafted features [12, 18, 20, 35, 15], while the most recent works learn features using convolutional neural networks [6, 31, 5, 7, 38]. Here, we will review these latter works, which yield the highest performance and are the most relevant to ours. We refer readers to the surveys in [24] and [23] for additional background.

Among the CNN-based approaches, there are those that operate on local patches as input [38, 6, 7], while others directly take full image data [5, 31]. In the work of Barron [5]<sup>1</sup>, the full image data is in the form of various chroma histograms, for which convolutional filters are learned to discriminatively evaluate possible illumination color solutions in the chroma plane. As spatial information is only weakly encoded in these histograms, semantic context is largely ignored. The method of Lou et al. [31] instead uses the image itself as input. It thus considers semantic information at a global level, where the significance of semantically valuable local regions is difficult to discern. The learning is further complicated by the limited number of full images for color constancy training. Also, as their CNN is not fully convolutional, test images need to be resized to predefined dimensions, which may introduce spatial distortions of image content. While our network also takes a full image as input, it does not suffer from these limitations, as its estimation is based on windows within the image, and the network is formulated in a fully convolutional structure.

Patch-based CNNs were first used for color constancy by Bianco *et al.*, where a conventional convolutional network is used to extract local features which are then pooled [6] or passed to a support vector regressor [7] to estimate illumination color. Later, Shi *et al.* [38] proposed a more advanced network to deal with estimation ambiguities, where multiple illumination hypotheses are generated for each patch in a two-branch structure, and a selection sub-network adaptively chooses an estimate from among the hypotheses. Our work also employs a selection mechanism, but instead selects which patches in an image are used for estimation. Learning the semantic value of local regions makes our approach more robust to the estimation ambiguities addressed in [38], as semantically ambiguous patches can then be prevented from influencing the illumination estimation.

Related to patch-based CNNs is the method of Bianco and Schettini [8, 9], which focuses specifically on face re-

<sup>&</sup>lt;sup>1</sup>Though the system in [5] utilizes only a single convolutional layer, we include it in our discussion of CNN-based methods.

	Patch-based	Image-based	Histograms	Ours
	[38, 6, 7]	[31]	[5]	
Ample training data	✓	×	✓	<b>√</b>
Semantic info.	✓	only global	×	$\checkmark$
End-to-end	×	✓	×	$\checkmark$
Arbitrary-sized input	✓	×	✓	$\checkmark$
Noisy data masking	×	-	-	$\checkmark$

Table 1: Properties of different CNN-based methods for color constancy.

gions for color constancy. Our network also takes advantage of human faces, but in an implicit manner by learning to treat them as high-confidence regions.

The merits of different types of CNN-based methods are summarized in Table 1. We note that in comparison to the small patches used in [38, 6, 7], our network processes larger patches which can potentially carry more semantic value, since they can better encompass scene areas at an object level.

Noisy data handling in CNNs Only recently has the problem of noisy data been directly addressed in deep learning. The work that exists on this problem focuses on noise in label data for recognition and classification [34, 41, 43], which may be caused by mislabeled image tags and erroneous search results. To deal with this noise, methods have been presented based on prediction consistency among similar images [34], adapting network outputs to match the label noise distribution [41], and learning probabilistic models of the relationships between images, labels and noise [43]. Different from the noisy labels of classification and recognition, the noise in color constancy is due to patches for which an estimate cannot reliably be determined from the information it contains. Our network learns to identify such noise using datasets for color constancy, without the need for extra supervision.

Fully convolutional structures Since its successful adoption for semantic segmentation [30, 36], fully convolutional networks (FCNs) have been used for many tasks that require pixel-wise output. In our work, we present a fully convolutional structure that differs from conventional FCNs in that the upsampling to produce pixel-wise output is replaced with a novel pooling layer that fuses the feature map into a single output. With its confidence-weighted pooling layer, the network is able to smartly combine local estimates into a global one, and also dispatch supervisory signals only to semantically valuable regions during training. In short, it learns "what to learn" and "how to pool".

Fully convolutional networks are conventionally trained with pixel-level annotations. To relax this need for full supervision, recent methods for semantic segmentation have instead been formulated for weak supervision using imagelevel tags, which constrain the pixel-level loss with respect to a latent distribution of pixel labels [32] or simply a multiclass label set [33]. Our fully convolutional network, by contrast, enforces image-level labels on a global loss function defined through weighted pooling. In addition, the image-level labels are used not only to guide the network toward producing a certain output, but also to learn what parts of an input image should be used for inference.

# 3. Fully Convolutional Color Constancy

**Problem formulation** Given an RGB image I, our goal is to estimate its global illumination color  $\mathbf{p}_{\mathrm{g}}=(r,g,b)$  so that its color cast can be removed from the image, by replacing the normalized illumination color  $\hat{\mathbf{p}}_{\mathrm{g}}=\frac{\mathbf{p}_{\mathrm{g}}}{\|\mathbf{p}_{\mathrm{g}}\|_{2}}$  with a canonical light source color, usually pure white,  $\left(\frac{1}{\sqrt{3}},\frac{1}{\sqrt{3}},\frac{1}{\sqrt{3}}\right)^{T}$ . While there can be multiple illuminants in a scene, we focus in this work on the traditional problem of estimating a single global illumination color.

**Method overview** Our approach is to find a function  $f_{\theta}$ , so that  $f_{\theta}(I) = \hat{\mathbf{p}}_{\mathbf{g}}$  is as close to the ground truth as possible. In the context of deep learning,  $f_{\theta}$  is typically represented as a convolutional neural network parameterized by  $\theta$ . Let us denote  $\hat{\mathbf{p}}_{\mathbf{g}}^*$  as the normalized ground truth illumination color. Then  $f_{\theta}$  is learned by minimizing a loss function, defined as the angular error (in degrees) between its estimate  $\hat{\mathbf{p}}_{\mathbf{g}}$  and the ground truth  $\hat{\mathbf{p}}_{\mathbf{g}}^*$ :

$$L(\hat{\mathbf{p}}_{g}) = \frac{180}{\pi} \arccos\left(\hat{\mathbf{p}}_{g} \cdot \hat{\mathbf{p}}_{g}^{*}\right). \tag{1}$$

As discussed before, the ideal color constancy function  $f_{\theta}$  should encourage all the semantically informative regions while suppressing the negative impact of ambiguous ones. Therefore, we have to (1) find a way to output the estimate for each local region within I, and (2) aggregate those local estimates into a global one in an adaptive manner. Suppose  $R = \{R_1, R_2, \dots, R_n\}$  is a set of overlapping local regions in I, and function  $g(R_i)$  outputs the regional light color estimate for  $R_i$ . Then for  $f_{\theta}$  to effectively aggregate all the  $g(R_i)$  to generate the final result, we define

$$f_{\theta}(I) = \hat{\mathbf{p}}_{g} = \text{normalize}\left(\sum_{i \in R} c(R_{i})g(R_{i})\right)$$
 (2)

where  $c(R_i)$  is a weighting function that represents the confidence value of  $R_i$ . Intuitively, if  $R_i$  is a local region that contains useful semantic context for illumination estimation, then  $c(R_i)$  should be large.

In this paper, we propose an end-to-end deep learning system that can naturally embed both g and c into f, even

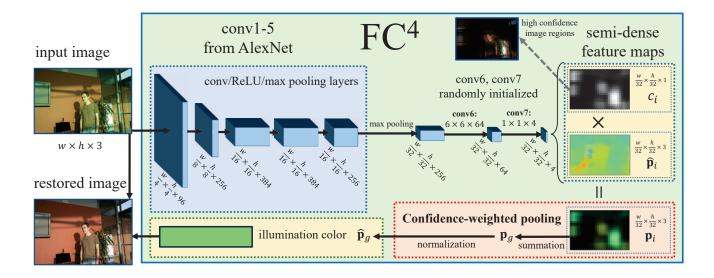


Figure 2: The architecture of AlexNet-FC<sup>4</sup>. Replacing AlexNet (conv1-conv5) with SqueezeNet v1.1 (conv1-fire8 plus an extra  $2 \times 2$  pooling) yields SqueezeNet-FC<sup>4</sup>.

though we have no explicit supervision for either g or c. The network should learn to fuse optimal combinations of local estimates, through adaptive use of the corresponding g and c for each local region such that the impact of ambiguous patches will be suppressed. Toward this end, we propose a novel architecture based on a fully convolutional network (FCN) and a weighted pooling layer that are tailored for the color constancy problem. Figure 2 shows the architecture of our network.

# 3.1. Fully Convolutional Architecture

Following the observation that mid-level semantic information provides more clues for illumination estimation, we extract medium-sized window regions  $R = \{R_i\}$  from I as square subsets of the image. For each region, the estimate made by function  $g(R_i)$  is denoted as  $\hat{\mathbf{p}}_i$ . Unlike previous patch-based methods, such as [7], which treat each  $R_i$  independently over an image and use a CNN to learn g, we instead consider all of the local patches within the same image jointly so that their relative importance for estimating the global illumination color can be well explored. Therefore, given an image, we wish to determine the local estimates simultaneously. Fortunately, a fully convolutional network can accomplish our goal by sharing all the convolution computations in a natural way and predicting all the spatially local estimates at the same time. In addition, an FCN can take an input of any size, which avoids distortions of semantic information that may occur with CNN methods that employ resizing [31].

We design our fully convolutional network as shown in Figure 2. As our basic model for extracting semantic fea-

tures for each patch, we adapt all the layers up to **conv5** of AlexNet [29], which are pretrained on ImageNet [16]. A relatively large **conv6** ( $6 \times 6 \times 64$ ) and subsequent **conv7** ( $1 \times 1 \times 4$  for dimensionality reduction) are further used in extracting semi-dense feature maps. Those feature maps are passed to a weighted pooling layer to aggregate from local to global to generate the final color constancy estimate as described in Eqn. 2.

Note that, within the four channels in the semi-dense feature maps, we force the first three channels to represent the color triplet  $\hat{\mathbf{p}}_i = g(R_i)$  estimated from each corresponding patch, while the last one represents its confidence  $c_i = c(R_i)$  in contributing to the final global estimation. The four channels are passed through a ReLU layer to avoid negative values, and the final estimated RGB channels are  $l_2$ -normalized per pixel. We define the **weighted estimate**  $\mathbf{p}_i$  as  $c_i\hat{\mathbf{p}}_i$ .

**Discussion** Theoretically, either shallower (*i.e.* [38]) or deeper networks (*i.e.*, VGG-16 [39] or [2]) could be used to replace AlexNet in our system. However, due to the nature of the color constancy problem, the best model is constrained by at least two important properties: (1) the network should be able to extract sufficient semantic features to discriminate ambiguous patches (such as textureless walls) for illumination estimation, and (2) the network should not be illumination invariant, but rather it should be sensitive to different lighting colors. As we can see, the second requirement violates the knowledge embedded in networks trained on classification tasks, since lighting conditions should not affect the class of an object. Unfortunately, networks with

strong ability to extract semantic information are usually also insensitive to changing lighting conditions, meaning that the extracted features are invariant to illumination color.

To find a good balance between the two aforementioned properties, we experimented with different network configurations. We tried a shallower version of AlexNet with **conv4** and/or **conv5** removed, and found that the performance becomes worse, perhaps due to insufficient ability for semantic feature extraction. In addition, we tried other kernel sizes for **conv6**, including  $1 \times 1$ ,  $3 \times 3$  and  $10 \times 10$ , but found that  $6 \times 6$ , which is the original output size of AlexNet after the convolution layers, leads to the best results. To reduce model size, we experimented with SqueezeNet [25] v1.1 and found that it also leads to good results.

# 3.2. Confidence-weighted Pooling Layer

As explained earlier, different local regions may differ in value for illumination estimation based on their semantic content. To treat these patches differently, a function  $c(R_{\rm i})$  is regressed to output the confidence values of the corresponding estimates. Although a function c could be modeled as a separate fully convolutional branch originating from  ${\bf conv5}$  or even lower layers, it is more straightforward to implement it jointly as a fourth channel that is included with the three color channels of each local illumination estimate. The final result is simply a weighted-average pooling of all the local estimates, as expressed in Eqn. 3 and 4.

Note that patch based training with average pooling can be regarded as a special case of our network by setting each  $c(R_i) = 1$ . In our network, thanks to the FCN architecture, convolutional operations are shared among patches within the same image, while for the patch-based CNNs each patch needs to go through the same network sequentially. There also exist other pooling methods, such as fully connected pooling or max-pooling; however, they either lack flexibility (i.e., require a specific input image size) or have been shown to be not very effective for color constancy estimation. Median pooling does a better job according to [38], as it prevents outliers from contributing directly to the global estimation, but it does not completely eliminate their impact when a significant proportion of the estimates are noisy. Furthermore, even if we incorporate it in an end-toend training pipeline, the loss can only back-propagate to a single (median) patch in the image each time, ignoring pairwise dependencies among the patches. For a comparison of different pooling methods, please refer to Table 2.

**Mathematical analysis** Here we show where the ability of learning the confidence comes from, by a more rigid mathematical analysis. During back-propagation, this pooling layer serves as a "gradient dispatcher" which back-propagates gradients to local regions with respect to their

confidence. Let us take a closer look at the pooling layer by differentiating the loss function with respect to a local estimate  $\hat{\mathbf{p}}_i$  and confidence  $c(R_i)$  (denoted as  $c_i$  in the following for simplicity). The weighted pooling is defined as

$$\mathbf{p}_{g} = \sum_{i \in R} c_{i} \hat{\mathbf{p}}_{i}, \tag{3}$$

$$\hat{\mathbf{p}}_{g} = \frac{\mathbf{p}_{g}}{\|\mathbf{p}_{g}\|_{2}} = \frac{1}{\|\mathbf{p}_{g}\|_{2}} \sum_{i \in \mathbb{R}} c_{i} \hat{\mathbf{p}}_{i}.$$
 (4)

Then by the chain rule, we get

$$\frac{\partial L(\hat{\mathbf{p}}_{g})}{\partial \hat{\mathbf{p}}_{i}} = \frac{c_{i}}{\|\mathbf{p}_{g}\|_{2}} \cdot \frac{\partial L(\hat{\mathbf{p}}_{g})}{\partial \hat{\mathbf{p}}_{g}}.$$
 (5)

From the above, it can be seen that among the estimates  $\hat{\mathbf{p}}_i$ , their gradients all share the same direction but have different magnitudes that are proportional to  $c_i$ , the confidence. So for the local estimates, the confidence serves as a mask for the supervision signal, which prevents our network from learning noisy data.

Similarly, for confidence  $c_i$ , we have

$$\frac{\partial L(\hat{\mathbf{p}}_{g})}{\partial c_{i}} = \frac{1}{\|\mathbf{p}_{g}\|_{2}} \cdot \frac{\partial L(\hat{\mathbf{p}}_{g})}{\partial \hat{\mathbf{p}}_{g}} \cdot \hat{\mathbf{p}}_{i}. \tag{6}$$

Intuitively, as long as a local estimate helps the global estimation get closer to the ground truth, the network increases the corresponding confidence. Otherwise, the confidence will be reduced. This is exactly how the confidence should be learned. Please refer to the supplementary material for a more detailed deduction and illustration of the training cycle.

# 4. Experimental Results

#### 4.1. Settings

**Implementation and Training** Our network was implemented in TensorFlow [1]. Explicitly outputting  $c_i$  and  $\hat{\mathbf{p}}_i$  after **conv7** is mathematically clearer, and in practice we found that directly outputting the weighted estimate  $\mathbf{p}_i$  instead, where  $c_i$  and  $\hat{\mathbf{p}}_i$  are implicitly the norm and direction of  $\mathbf{p}_i$ , leads to similar accuracy and also a simpler implementation.

We trained our network end-to-end by back-propagation. For optimization, Adam [28] is employed with a batch size of 16 and a base learning rate of  $1 \times 10^{-4}$  for AlexNet and  $3 \times 10^{-4}$  for SqueezeNet. We fine-tuned all of the convolutional layers from the pre-trained networks. Since the color constancy task is quite different from the original image classification task, we use the same learning rate for the pre-trained layers as for the last two layers, instead of smaller ones, to expedite their adaptation to color constancy. We also include a dropout [40] probability of 0.5 for **conv6** and a weight decay of  $5 \times 10^{-5}$  for all layers to help prevent overfitting.

Data augmentation and preprocessing Considering the relatively small size of color constancy datasets, we augmented the data aggressively on-the-fly. To facilitate this augmentation, we use square crops of the images, which are initially obtained by first randomly choosing a side length that is  $0.1 \sim 1$  times the shorter edge of the original image, and then randomly selecting the upper-left corner of the square. The crop is rotated by a random angle between  $-30^{\circ} \sim +30^{\circ}$ , and is left-right flipped with a probability of 0.5. When training SqueezeNet-FC<sup>4</sup> on [37], we rescale images and ground truth by random RGB values in [0.6, 1.4]. Finally, we resize the crop to  $512 \mathrm{px} \times 512 \mathrm{px}$  and feed a batch of them to the network for training. In testing, the images are downsampled to 50% for faster processing.

Since AlexNet and SqueezeNet are pretrained on ImageNet [16], where images are gamma-corrected for display, we apply a gamma correction of  $\gamma=1/2.2$  on linear RGB images to make them more similar to those in ImageNet.

**Datasets** Two standard datasets are used for benchmarking: the reprocessed [37] Color Checker Dataset [21] and the NUS 8-Camera Dataset [14]. These datasets contain 568 and 1736 raw images, respectively. In the NUS 8-Camera Dataset, the images are divided into 8 subsets of about 210 images for each camera. As a result, although the total number of images is larger, each independent experiment on the NUS 8-Camera Dataset involves only about 1/3 the number of images in the reprocessed Color Checker Dataset. For images in both datasets, a Macbeth Color Checker (MCC) is present for obtaining the ground truth illumination color. The corners of the MMCs are provided by the datasets, and we mask the MCCs by setting the enclosed image regions to RGB = (0, 0, 0) for both training and testing. No other special processing was done for these regions. Both datasets contain photos of different orientations, and the Color Checker Dataset has photos of different sizes from two cameras. Our fully convolutional networks naturally handle these arbitrary-sized inputs.

Following previous work, three-fold cross validation is used for both datasets. Several standard metrics are reported in terms of angular error in degrees: mean, median, tri-mean of all the errors, mean of the lowest 25% of errors, and mean of the highest 25% of errors. For the reprocessed Color Checker Dataset, we additionally report the  $95^{th}$  percentile error. For the NUS dataset, we also report the geometric mean (G.M. in Table 5) of the other five metrics.

#### 4.2. Internal comparisons

We compare FC<sup>4</sup> with variants of itself that employ other combinations of pooling layers and network inputs. This evaluation of accuracy and speed is performed on the reprocessed Color Checker Dataset, and the results are shown in Table 3.

	FC layer	average	median	weighted
End-to-end training	**	**	*	**
Arbitrary-sized input		*	*	*
Noisy data masking	*		**	***
Parameter-free		*	*	*

Table 2: Comparison of different pooling methods. More stars stands for stronger property.

**Pooling layers** To examine the improvements induced by confidence-weighted pooling, we experimentally compare it to the following alternatives:

- Fully connected (FC) layer, which takes the feature map from the last convolutional layer as input, and outputs RGB values. This is very similar to traditional C-NNs which are not fully convolutional. Note that one drawback of FC layers is their fixed input size, which requires rescaling or trimming of images. Because of its learnable parameters, an FC layer introduces extra network complexity which may worsen overfitting, especially on small datasets.
- Average pooling, which is equivalent to equallyweighted pooling where all regions, regardless of estimation value for color constancy, are treated the same.

We note that median pooling is also a popular alternative that has been used in previous techniques [38, 7]. However, since its gradient is not usually considered to be computable, end-to-end training cannot be easily performed so we omit it from this experiment. Median pooling, along with the other pooling schemes, is nevertheless included in the pooling comparison of Table 2.

**Network inputs** We also compare our use of arbitrarysized images (full images without resizing) to other types of network input:

- Patches, which are commonly used in previous methods [38, 6, 7]. Here we extract random patches of size 512px×512px from the image. There exists a tradeoff between patch coverage and efficiency. With more patches there is higher coverage and thus better accuracy, but lower efficiency. Note that additional pooling is needed to combine patch-based estimates for global estimation.
- Full image with resizing, where both scale and aspect ratio are adjusted to fit a certain input size. Resizing can potentially distort semantic information.

We tested all the combinations of pooling layers and network inputs. The results are listed in Table 3.

<sup>&</sup>lt;sup>2</sup>All the experiments in this work were done on NVIDIA GTX TITAN X (Maxwell) GPUs.




Figure 3: Examples of outputs by our network. Note that noisy estimates in regions of little semantic value are masked by the confidence map, resulting in more robust estimation. The angular errors are 0.54, 4.63, 1.78 and 4.76 degrees, respectively.

Method	Mean	Med.	Tri.	Best 25%	Worst 25%	95 <sup>th</sup> Pct.	Eval.	Method	Mean	Med.	Tri.	Best 25%		95% Quant.
A, FC, 8 p, avg.	1.97	1.25	1.41	0.37	4.84	6.11	0.053	White-Patch [10]	7.55	5.68	6.35	1.45	16.12	-
A, FC, 8 p, med.	2.01	1.25	1.41	0.37	4.96	6.18	0.054	Edge-based Gamut [3]	6.52	5.04	5.43	1.90	13.58	-
A, FC, resized	1.91	1.27	1.40	0.35	4.62	5.67	0.010	Gray-World [11]	6.36	6.28	6.28	2.33	10.58	
A, average, 8 p, avg.	1.94	1.23	1.39	0.40	4.67	5.88	0.052	1st-order Gray-Edge [42]	5.33	4.52	4.73	1.86	10.03	11.0
A, average, 8 p, med.	1	1.29	1.43	0.39	4.74	5.99	0.052	2nd-order Gray-Edge [42] Shades-of-Gray [19]	5.13	4.44 4.01	4.62 4.23	2.11 1.14	9.26 10.20	11.0
A, average, resized	1.96	1.35	1.47	0.38	4.66	5.73	0.010	Bayesian [21]	4.93	3.46	3.88	1.14	10.20	11.9
A, average, original	1.91	1.34	1.44	0.42	4.44	5.97	0.025	General Gray-World [4]	4.66	3.48	3.81	1.00	10.49	-
A, weighted, 1 p	1.94	1.28	1.40	0.37	4.68	6.08	0.008	Intersection-based Gamut [3]	4.20	2.39	2.93	0.51	10.70	_
A, weighted, 2 p, avg.	1.89	1.20	1.33	0.36	4.64	5.57	0.014	Pixel-based Gamut [3]	4.20	2.33	2.91	0.50	10.72	14.1
A, weighted, 4 p, avg.	1.92	1.16	1.32	0.37	4.79	6.34	0.026	Natural Image Statistics [22]	4.19	3.13	3.45	1.00	9.22	11.7
A, weighted, 8 p, avg.	1.83	1.15	1.32	0.34	4.43	5.80	0.052	Bright Pixels [27]	3.98	2.61	-	-	-	-
A, weighted, 8 p, med.	1.88	1.17	1.33	0.36	4.59	5.64	0.052	Spatio-spectral (GenPrior) [13]	3.59	2.96	3.10	0.95	7.61	-
A, weighted, 16 p, avg.	1.85	1.17	1.33	0.35	4.51	5.92	0.102	Cheng et al. 2014 [14]	3.52	2.14	2.47	0.50	8.74	-
A, weighted, 16 p, med.	1.86	1.20	1.32	0.35	4.48	5.52	0.105	Corrected-Moment (19 Color) [17]	3.50	2.60	-	-	-	8.60
A, weighted, 32 p, avg.	1.83	1.18	1.32	0.35	4.46	5.66	0.204	Exemplar-based [26]	3.10	2.30	-	-	-	-
A, weighted, 32 p, med.	1.85	1.17	1.32	0.34	4.48	5.55	0.204	Corrected-Moment (19 Color)* [17] Corrected-Moment (19 Edge) [17]	2.96 2.80	2.15 2.00	2.37	0.64	6.69	8.23 6.90
A, weighted, 64 p, avg.	1.84	1.14	1.30	0.35	4.49	5.72	0.408	Corrected-Moment (19 Edge) [17]	3.12	2.38	2.59	0.90	6.46	7.80
A, weighted, 64 p, med.	1.84	1.14	1.29	0.36	4.50	5.56	0.410	Regression Tree [15]	2.42	1.65	1.75	0.38	5.87	7.00
A, weighted, resized	1.89	1.30	1.44	0.38	4.44	5.64	0.010	CNN [7]	2.36	1.98	-	-	-	_
A, weighted, original	1.77	1.11	1.29	0.34	4.29	5.44	0.025	CCC (dist+ext) [5]	1.95	1.22	1.38	0.35	4.76	5.85
S, FC, resized	1.84	1.27	1.39	0.46	4.20	5.46	0.012	DS-Net (HypNet+SelNet) [38]	1.90	1.12	1.33	0.31	4.84	5.99
S, average, original	1.81	1.32	1.42	0.42	4.13	5.26	0.030	AlexNet-FC <sup>4</sup>	1.77	1.11	1.29	0.34	4.29	5.44
S, weighted, original	1.65	1.18	1.27	0.38	3.78	4.73	0.030	SqueezeNet-FC <sup>4</sup>	1.65	1.18	1.27	0.38	3.78	4.73

Table 3: Accuracy and inference speed<sup>2</sup> of variants of our method on the reprocessed Color Checker Dataset. AlexNet and SqueezeNet are denoted by "A" and "S", respectively. For weighted pooling with patch based inference, we show results with different numbers of patches, denoted as x p. When there are eight or more patches, we compare average and median pooling of local estimates.

Table 4: Results on the reprocessed Color Checker Dataset. For each metric, the top three results are highlighted with increasingly dark backgrounds for better results. For metric values not reported in the literature, their entries are left blank. The Corrected-Moment [17] results with asterisks were obtained from [5].

**Discussion** The results make evident the importance of weighted pooling and using original images as network in-

Method	Mean	Med.	Tri.	$_{25\%}^{\rm Best}$	Worst 25%	G.M.
White-Patch [10]	10.62	10.58	10.49	1.86	19.45	8.43
Edge-based Gamut [3]	8.43	7.05	7.37	2.41	16.08	7.01
Pixel-based Gamut [3]	7.70	6.71	6.90	2.51	14.05	6.60
Intersection-based Gamut [3]	7.20	5.96	6.28	2.20	13.61	6.05
Gray-World [11]	4.14	3.20	3.39	0.90	9.00	3.25
Bayesian [21]	3.67	2.73	2.91	0.82	8.21	2.88
Natural Image Statistics [22]	3.71	2.60	2.84	0.79	8.47	2.83
Shades-of-Gray [19]	3.40	2.57	2.73	0.77	7.41	2.67
Spatio-spectral (ML) [13]	3.11	2.49	2.60	0.82	6.59	2.55
General Gray-World [4]	3.21	2.38	2.53	0.71	7.10	2.49
2nd-order Gray-Edge [42]	3.20	2.26	2.44	0.75	7.27	2.49
Bright Pixels [27]	3.17	2.41	2.55	0.69	7.02	2.48
1st-order Gray-Edge [42]	3.20	2.22	2.43	0.72	7.36	2.46
Spatio-spectral (GenPrior) [13]	2.96	2.33	2.47	0.80	6.18	2.43
Corrected-Moment* (19 Edge) [17]	3.03	2.11	2.25	0.68	7.08	2.34
Corrected-Moment* (19 Color) [17]	3.05	1.90	2.13	0.65	7.41	2.26
Cheng et al. [14]	2.92	2.04	2.24	0.62	6.61	2.23
CCC (dist+ext) [5]	2.38	1.48	1.69	0.45	5.85	1.74
Regression Tree [15]	2.36	1.59	1.74	0.49	5.54	1.78
DS-Net (HypNet+SelNet) [38]	2.24	1.46	1.68	0.48	6.08	1.74
AlexNet-FC <sup>4</sup>	2.12	1.53	1.67	0.48	4.78	1.66
SqueezeNet-FC <sup>4</sup>	2.23	1.57	1.72	0.47	5.15	1.71

Table 5: Results on the NUS 8-Camera Dataset. Background colors and asterisks are used in the same way as in Table 4.

put. Given the same type of input, enabling weighted pooling yields clear improvements over FC and average pooling. Extracting more patches was found to reduce errors to some extent, but with increasing evaluation times that greatly exceed using original or resized images. The differences between average and median pooling of patch estimates are subtle. Resized input images allow for one-pass inference, but their image distortions may limit accuracy. In short, weighted pooling with original images as input leads to the highest accuracy and efficiency simultaneously.

#### 4.3. External comparisons

On both datasets, we compare FC<sup>4</sup> to previous state-of-the-art methods. Results are listed in Table 4 and Table 5. Some visualizations of testing outputs are presented in Figure 3, and more are contained in the supplementary material. On the NUS Dataset, we benchmark our algorithm for each performance metric by taking its geometric mean over the eight image subsets, as done in previous works. For most metrics, FC<sup>4</sup> outperforms the previous state-of-the-art, e.g. CCC [5] and DS-Net [38]. On the reprocessed Color Checker Dataset, the margins are generally larger, likely because our network is deeper than that of CCC and DS-Net and thus benefits more from the greater data. Collecting bigger datasets will further exploit the learning capability.

**Robustness** Another fact reflected by the performance metrics is that  $FC^4$  is more robust than the previous methods. On both datasets, significant improvements are obtained on worst-case metrics (worst-25% and 95<sup>th</sup> percentile), like-

ly because of the automatic masking of estimates from semantically ambiguous regions. By combining only high confidence (and thus lower variance) local estimates, there is greater stability in global estimation.

Efficiency Since color constancy can be used as preprocessing for many other computer vision algorithms, as well as for white balance on mobile devices with limited computational resources, making this process fast is important. Our method was found to be two orders of magnitude faster than the previous state-of-the-art [38]. An unoptimized GPU version of our algorithm takes 0.025s per image, compared to 3 seconds for [38]. This efficiency can be attributed to our network's fully convolutional structure, in which convolution results are shared among local regions, and our novel pooling layer which enables arbitrary-sized inputs and one-pass full image inference. An optimized implementation that maximizes GPU throughput would further boost efficiency.

What is learned The confidence map not only masks out noisy patches, but also makes it easier to understand what the network learns. Specifically, we find that faces, surfaces with rich texture, bright patches, specular reflections and objects with a restricted range of innate colors (especially achromatic ones) generally lead to high confidence. Equally important to identifying high confidence regions is to exclude low confidence regions, such as solid-colored patches, which would contribute noisy estimates. Several typical confidence maps are illustrated in Figure 2 and 3, and more visualizations are provided in the supplemental document.

The average values of learned confidence maps can serve as the "confidence" of  $FC^4$ . Higher confidence is associated with lower average error, and confidence values are meaningful not only within a single image, but also across different images, as shown in the supplemental document, Figure 10. Using even more robust (but not necessarily as accurate) methods as a fail-safe when the confidence is low would be interesting for future study.

#### **5.** Conclusion

In this paper, we proposed the notion of distinguishing between semantically valuable and semantically ambiguous local regions for illumination color estimation. Based on this idea, we developed a novel CNN architecture for color constancy that learns this distinction among image patches, as well as how to use this information for training and inference. We believe that this network architecture could be useful for other applications in which estimation quality is affected by local context, such as patch-based image classification. Adapting our network to such problems is a potential direction for future work.

#### References

- [1] M. Abadi, A. Agarwal, P. Barham, E. Brevdo, Z. Chen, C. Citro, G. S. Corrado, A. Davis, J. Dean, M. Devin, S. Ghemawat, I. Goodfellow, A. Harp, G. Irving, M. Isard, Y. Jia, R. Jozefowicz, L. Kaiser, M. Kudlur, J. Levenberg, D. Mané, R. Monga, S. Moore, D. Murray, C. Olah, M. Schuster, J. Shlens, B. Steiner, I. Sutskever, K. Talwar, P. Tucker, V. Vanhoucke, V. Vasudevan, F. Viégas, O. Vinyals, P. Warden, M. Wattenberg, M. Wicke, Y. Yu, and X. Zheng. Tensor-Flow: Large-scale machine learning on heterogeneous systems, 2015. Software available from tensorflow.org. 5
- [2] A. Alemi. Improving inception and image classification in tensorflow. https://research.googleblog.com/ 2016/08/improving-inception-and-image. html. 4
- [3] K. Barnard. Improvements to gamut mapping colour constancy algorithms. In *European Conference on Computer Vision*, pages 390–403. Springer, 2000. 7, 8
- [4] K. Barnard, L. Martin, A. Coath, and B. Funt. A comparison of computational color constancy algorithms. ii. experiments with image data. *IEEE Transactions on Image Processing*, 11(9):985–996, 2002. 7, 8
- [5] J. T. Barron. Convolutional color constancy. In *International Conference on Computer Vision*, pages 379–387, 2015. 1, 2, 3, 7, 8
- [6] S. Bianco, C. Cusano, and R. Schettini. Color constancy using cnns. In *Computer Vision and Pattern Recognition Workshops*, pages 81–89, 2015. 1, 2, 3, 6
- [7] S. Bianco, C. Cusano, and R. Schettini. Single and multiple illuminant estimation using convolutional neural networks. *ArXiv e-prints*, *1508.00998*, 2015. 1, 2, 3, 4, 6, 7
- [8] S. Bianco and R. Schettini. Color constancy using faces. In Computer Vision and Pattern Recognition, pages 65–72. IEEE, 2012. 2
- [9] S. Bianco and R. Schettini. Adaptive color constancy using faces. *IEEE Transactions on Pattern Analysis and Machine Intelligence*, 36(8):1505–1518, 2014. 2
- [10] D. H. Brainard and B. A. Wandell. Analysis of the retinex theory of color vision. *JOSA A*, 3(10):1651–1661, 1986. 7,
- [11] G. Buchsbaum. A spatial processor model for object colour perception. *Journal of the Franklin Institute*, 310(1):1–26, 1980. 2, 7, 8
- [12] V. C. Cardei, B. Funt, and K. Barnard. Estimating the scene illumination chromaticity by using a neural network. *JOSA A*, 19(12):2374–2386, 2002. 2
- [13] A. Chakrabarti, K. Hirakawa, and T. Zickler. Color constancy with spatio-spectral statistics. *IEEE Transactions on Pattern Analysis and Machine Intelligence*, 34(8):1509–1519, 2012. 7, 8
- [14] D. Cheng, D. K. Prasad, and M. S. Brown. Illuminant estimation for color constancy: why spatial-domain methods work and the role of the color distribution. *JOSA A*, 31(5):1049–1058, 2014. 6, 7, 8
- [15] D. Cheng, B. Price, S. Cohen, and M. S. Brown. Effective learning-based illuminant estimation using simple features.

- In Computer Vision and Pattern Recognition, pages 1000–1008, 2015. 2, 7, 8
- [16] J. Deng, W. Dong, R. Socher, L.-J. Li, K. Li, and L. Fei-Fei. Imagenet: A large-scale hierarchical image database. In Computer Vision and Pattern Recognition, pages 248–255. IEEE, 2009. 4, 6
- [17] G. D. Finlayson. Corrected-moment illuminant estimation. In *International Conference on Computer Vision*, pages 1904–1911, 2013. 7, 8
- [18] G. D. Finlayson, S. D. Hordley, and P. M. Hubel. Color by correlation: A simple, unifying framework for color constancy. *IEEE Transactions on Pattern Analysis and Machine Intelligence*, 23(11):1209–1221, 2001. 2
- [19] G. D. Finlayson and E. Trezzi. Shades of gray and colour constancy. In *Color and Imaging Conference*, volume 2004, pages 37–41. Society for Imaging Science and Technology, 2004. 7, 8
- [20] B. Funt and W. Xiong. Estimating illumination chromaticity via support vector regression. In *Color and Imaging Conference*, volume 2004, pages 47–52. Society for Imaging Science and Technology, 2004. 2
- [21] P. V. Gehler, C. Rother, A. Blake, T. Minka, and T. Sharp. Bayesian color constancy revisited. In *Computer Vision and Pattern Recognition*, pages 1–8. IEEE, 2008. 1, 6, 7, 8
- [22] A. Gijsenij and T. Gevers. Color constancy using natural image statistics and scene semantics. *IEEE Transactions on Pattern Analysis and Machine Intelligence*, 33(4):687–698, 2011. 7, 8
- [23] A. Gijsenij, T. Gevers, and J. Van De Weijer. Computational color constancy: Survey and experiments. *IEEE Transac*tions on Image Processing, 20(9):2475–2489, 2011. 2
- [24] S. D. Hordley. Scene illuminant estimation: past, present, and future. *Color Research & Applications*, 31(4):303–314, 2006. 2
- [25] F. N. Iandola, S. Han, M. W. Moskewicz, K. Ashraf, W. J. Dally, and K. Keutzer. Squeezenet: Alexnet-level accuracy with 50x fewer parameters and < 0.5 mb model size. *ArXiv e-prints*, 1602.07360, 2016. 5
- [26] H. R. V. Joze and M. S. Drew. Exemplar-based color constancy and multiple illumination. *IEEE Transactions on Pattern Analysis and Machine Intelligence*, 36(5):860–873, 2014. 7
- [27] H. R. V. Joze, M. S. Drew, G. D. Finlayson, and P. A. T. Rey. The role of bright pixels in illumination estimation. In *Color and Imaging Conference*, volume 2012, pages 41–46. Society for Imaging Science and Technology, 2012. 7, 8
- [28] D. Kingma and J. Ba. Adam: A method for stochastic optimization. In *International Conference on Learning Representations*, 2015. 5
- [29] A. Krizhevsky, I. Sutskever, and G. E. Hinton. Imagenet classification with deep convolutional neural networks. In Advances in Neural Information Processing Systems, pages 1097–1105, 2012. 4
- [30] J. Long, E. Shelhamer, and T. Darrell. Fully convolutional networks for semantic segmentation. In *Computer Vision and Pattern Recognition*, pages 3431–3440, 2015. 3
- [31] Z. Lou, T. Gevers, N. Hu, and M. P. Lucassen. Color constancy by deep learning. In *British Machine Vision Conference*, 2015. 1, 2, 3, 4

- [32] D. Pathak, P. Krahenbuhl, and T. Darrell. Constrained convolutional neural networks for weakly supervised segmentation. In *International Conference on Computer Vision*, 2015.
- [33] D. Pathak, E. Shelhamer, J. Long, and T. Darrell. Fully convolutional multi-class multiple instance learning. In *International Conference on Learning Representations*, 2015. 3
- [34] S. E. Reed, H. Lee, D. Anguelov, C. Szegedy, D. Erhan, and A. Rabinovich. Training deep neural networks on noisy labels with bootstrapping. In *International Conference on Learning Representations*, 2015. 2, 3
- [35] C. Rosenberg, M. Hebert, and S. Thrun. Color constancy using kl-divergence. In *International Conference on Computer Vision*, volume 1, pages 239–246. IEEE, 2001. 2
- [36] E. Shelhamer, J. Long, and T. Darrell. Fully convolutional networks for semantic segmentation. *IEEE Transactions on Pattern Analysis and Machine Intelligence*, 39(4):640–651, 2017. 3
- [37] L. Shi and B. Funt. Re-processed version of the gehler color constancy dataset of 568 images. http://www.cs.sfu. ca/~colour/data/. 6
- [38] W. Shi, C. C. Loy, and X. Tang. Deep specialized network for illuminant estimation. In *European Conference on Computer Vision*, pages 371–387. Springer, 2016. 1, 2, 3, 4, 5, 6, 7, 8
- [39] K. Simonyan and A. Zisserman. Very deep convolutional networks for large-scale image recognition. In *International Conference on Learning Representations*, 2015. 4
- [40] N. Srivastava, G. E. Hinton, A. Krizhevsky, I. Sutskever, and R. Salakhutdinov. Dropout: a simple way to prevent neural networks from overfitting. *Journal of Machine Learning Research*, 15(1):1929–1958, 2014. 5
- [41] S. Sukhbaatar, J. Bruna, M. Paluri, L. Bourdev, and R. Fergus. Training convolutional networks with noisy labels. In *International Conference on Learning Representations*, 2015. 2, 3
- [42] J. Van De Weijer, T. Gevers, and A. Gijsenij. Edge-based color constancy. *IEEE Transactions on Image Processing*, 16(9):2207–2214, 2007. 2, 7, 8
- [43] T. Xiao, T. Xia, Y. Yang, C. Huang, and X. Wang. Learning from massive noisy labeled data for image classification. In *Computer Vision and Pattern Recognition*, 2015. 2, 3