

Learning Continuous Image Representation with Local Implicit Image Function

Yinbo Chen Sifei Liu Xiaolong Wang UC San Diego NVIDIA UC San Diego

Abstract

How to represent an image? While the visual world is presented in a continuous manner, machines store and see the images in a discrete way with 2D arrays of pixels. In this paper, we seek to learn a continuous representation for images. Inspired by the recent progress in 3D reconstruction with implicit neural representation, we propose Local Implicit Image Function (LIIF), which takes an image coordinate and the 2D deep features around the coordinate as inputs, predicts the RGB value at a given coordinate as an output. Since the coordinates are continuous, LIIF can be presented in arbitrary resolution. To generate the continuous representation for images, we train an encoder with LIIF representation via a self-supervised task with superresolution. The learned continuous representation can be presented in arbitrary resolution even extrapolate to ×30 higher resolution, where the training tasks are not provided. We further show that LIIF representation builds a bridge between discrete and continuous representation in 2D, it naturally supports the learning tasks with size-varied image ground-truths and significantly outperforms the method with resizing the ground-truths. Our project page with code is at https://yinboc.github.io/liif/.

1. Introduction

Our visual world is continuous. However, when a machine tries to process a scene, it will usually need to first store and represent the images as 2D arrays of pixels, where the trade-off between complexity and precision is controlled by resolution. While the pixel-based representation has been successfully applied in various computer vision tasks, they are also constrained by the resolution. For example, a dataset is often presented by images with different resolutions. If we want to train a convolutional neural network, we will usually need to resize the images to the same size, which may sacrifice fidelity. Instead of representing an image with a fixed resolution, we propose to study a continuous representation for images. By modeling an image as a function defined in a continuous domain, we can restore and generate the image in arbitrary resolution if needed.

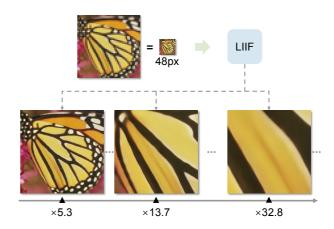


Figure 1: Local Implicit Image Function (LIIF) represents an image in continuous domain, which can be presented in arbitrary high resolution.

How do we represent an image as a continuous function? Our work is inspired by the recent progress in implicit neural representation [34, 27, 6, 38, 18, 41] for 3D shape reconstruction. The key idea of implicit neural representation is to represent an object as a function that maps coordinates to the corresponding signal (e.g. signed distance to a 3D object surface, RGB value in an image), where the function is parameterized by a deep neural network. To share knowledge across instances instead of fitting individual functions for each object, encoder-based methods [27, 6, 41] are proposed to predict latent codes for different objects, then a decoding function is shared by all the objects while it takes the latent code as an additional input to the coordinates. Despite its success in 3D tasks [38, 39], previous encoderbased methods of implicit neural representation only succeeded in representing simple images such as digits [6], but failed to represent natural images with high fidelity [41].

In this paper, we propose the Local Implicit Image Function (LIIF) for representing natural and complex images in a continuous manner. In LIIF, an image is represented as a set of latent codes distributed in spatial dimensions. Given a coordinate, the decoding function takes the coordinate information and queries the local latent codes around the coordinate as inputs, then predicts the RGB value at the given

coordinate as an output. Since the coordinates are continuous, LIIF can be presented in arbitrary resolution.

To generate such continuous representation for pixelbased images, since we hope the generated continuous representation can generalize to higher precision than the input image, we train an encoder with the LIIF representation via a self-supervised task with super-resolution, where the input and ground-truth are provided in continuously changing up-sampling scales. In this task, take a pixelbased image as an input, the encoded LIIF representation is trained to predict a higher resolution counterpart of the input. While most of the previous works on image superresolution [10, 23, 24, 22] focus on learning an up-sampling function for specific scales in a convolution-deconvolution framework, LIIF representation is continuous, and we show it can be presented in arbitrary high resolution, that can even extrapolate to ×30 higher resolution where the training tasks are not provided.

We further demonstrate that LIIF builds a bridge between discrete and continuous representation in 2D. In the learning tasks with size-varied image ground-truths, LIIF can naturally exploit the information provided in different resolutions. Previous methods with fixed-size output usually need to resize all the ground-truths to the same size for training, which may sacrifice fidelity. Since the LIIF representation can be presented in arbitrary resolution, it can be trained in an end-to-end manner without resizing ground-truths, which achieves significantly better results than the method with resizing the ground-truths.

Our contributions include: (i) A novel method for representing natural and complex images continuously; (ii) LIIF representation allows extrapolation to even $\times 30$ higher resolution which is not presented during training time; (iii) We show LIIF representation is effective for the learning tasks with size-varied image ground-truths.

2. Related Work

Implicit neural representation. In implicit neural representation, an object is usually represented as a multi-layer perceptron (MLP) that maps coordinates to signal. This idea has been widely applied in modeling 3D object shapes [6, 28, 2, 13], 3D surfaces of the scene [42, 18, 36, 4] as well as the appearance of the 3D structure [33, 32, 29]. For example, Mildenhall et al. [29] propose to perform novel view synthesis by learning an implicit representation for a specific scene using multiple image views. Comparing to explicit 3D representations such as voxel, point cloud, and mesh, the continuous implicit representation can capture the very fine details of the shape with a small number of parameters. Its differentiable property also allows backpropagation through the model for neural rendering [42].

Learning implicit function space. Instead of learning an independent implicit neural representation for each ob-

ject, recent works share a function space for the implicit representations of different objects. Typically, a latent space is defined where each object corresponds to a latent code. The latent code can be obtained by optimization with an auto-decoder [34, 6]. For example, Park et al. [34] propose to learn a Signed Distance Function (SDF) for each object shape and different SDFs can be inferred by changing the input latent codes. Recent work from Sitzmann et al. [40] also proposes a meta-learning-based method for sharing the function space. Instead of using auto-decoder, our work adopts the auto-encoder architecture [27, 6, 38, 39, 47], which gives an efficient and effective manner for sharing knowledge between a large variety of samples. For example, Mescheder et al. [27] propose to estimate a latent code given an image as input, and use an occupancy function conditioning on this latent code to perform 3D reconstruction for the input object.

Despite the success of implicit neural representation in 3D tasks, its applications in representing images are relatively underexplored. Early works [43, 30] parameterize 2D images with compositional pattern producing networks. Chen et al. [6] explore 2D shape generation from latent space for simple digits. Recently, Sitzmann et al. [41] observe that previous implicit neural representation parameterized by MLP with ReLU [31] is incapable of representing fine details of natural images. They replace ReLU with periodic activation functions (sinusoidal) and demonstrates it can model the natural images in higher quality. However, none of these approaches can represent natural and complex images with high fidelity when sharing the implicit function space, while it is of limited generalization to higher precision if not to share the implicit function space. Related to recent works [38, 11, 7, 37, 18] on 3D implicit neural representation, LIIF representation is based on local latent codes, which can recover the fine details of natural and complex images. Similar formulations have been recently proposed for 3D reconstruction [18] and superresolving physics-constrained solution [19]. Different from these works, LIIF focuses on learning continuous image representation and has image-specific design choices (e.g. cell decoding).

Image generation and super-resolution. Our work is related to the general image-to-image translation tasks [50, 17, 52, 14, 8], where one image is given as input and it is translated to a different domain or format. For example, Isola et al. [17] propose conditional GANs [12] to perform multiple image translation tasks. Unlike the deconvolution-based approaches, LIIF representation supports performing realistic and high-resolution image generation by independently querying the pixels at different coordinates from the generated implicit representation. While LIIF is useful for general purposes, in this paper, we perform experiments on generating high-resolution images given

low-resolution inputs, which is related to the image superresolution tasks [5, 46, 44, 9, 23, 24, 22, 51, 49]. For example, Lai et al. [22] propose a Laplacian Pyramid Network to progressively reconstruct the image. While related, we stress that this work on learning continuous representation is different from the traditional super-resolution setting. Most previous super-resolution models are designed for upsampling with a specific scale (or a fixed set of scales), while our goal is to learn a continuous representation that can be presented in arbitrary high resolution. In this respect, our work is more related to MetaSR [15] on magnificationarbitrary super-resolution. Their method generates a convolutional up-sampling layer by its meta-network, while it can perform arbitrary up-sampling in its training scales, it has limited performance on generalizing to the larger-scale synthesis that is out of training distribution. LIIF representation, on the other hand, when trained with tasks from $\times 1$ to ×4, can generate ×30 higher resolution image based on the continuous representation in one forward pass.

3. Local Implicit Image Function

In LIIF representation, each continuous image $I^{(i)}$ is represented as a 2D feature map $M^{(i)} \in \mathbb{R}^{H \times W \times D}$. A decoding function f_{θ} (with θ as its parameters) is shared by all the images, it is parameterized as a MLP and takes the form:

$$s = f_{\theta}(z, x),\tag{1}$$

where z is a vector, $x \in \mathcal{X}$ is a 2D coordinate in the continuous image domain, $s \in \mathcal{S}$ is the predicted signal (i.e. the RGB value). In practice, we assume the range of x is [0,2H] and [0,2W] for two dimensions. With a defined f_{θ} , each vector z can be considered as representing a function $f_{\theta}(z,\cdot): \mathcal{X} \mapsto \mathcal{S}$, i.e. a function that maps coordinates to RGB values. We assume the $H \times W$ feature vectors (we call them latent codes from now on) of $M^{(i)}$ are evenly distributed in the 2D space of the continuous image domain of $I^{(i)}$ (e.g. blue circles in Figure 2), then we assign a 2D coordinate to each of them. For the continuous image $I^{(i)}$, the RGB value at coordinate x_q is defined as

$$I^{(i)}(x_q) = f_{\theta}(z^*, x_q - v^*), \tag{2}$$

where z^* is the nearest (Euclidean distance) latent code from x_q in $M^{(i)}$, v^* is the coordinate of latent code z^* in the image domain. Take Figure 2 as an example, z_{11}^* is the z^* for x_q in our current definition, while v^* is defined as the coordinate for z_{11}^* .

As a summary, with a function f_{θ} shared by all the images, a continuous image is represented as a 2D feature map $M^{(i)} \in \mathbb{R}^{H \times W \times D}$ which is viewed as $H \times W$ latent codes evenly spread in the 2D domain. Each latent code z in $M^{(i)}$ represents a local piece of the continuous image, it is responsible for predicting the signal of the set of coordinates that are closest to itself.

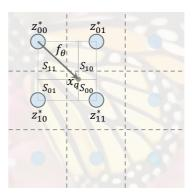


Figure 2: **LHF representation with local ensemble.** A continuous image is represented as a 2D feature map with a decoding function f_{θ} shared by all the images. The signal is predicted by ensemble of the local predictions, which guarantees smooth transition between different areas.

Feature unfolding. To enrich the information contained in each latent code in $M^{(i)}$, we apply feature unfolding to $M^{(i)}$ and get $\hat{M}^{(i)}$. A latent code in $\hat{M}^{(i)}$ is the concatenation of the 3×3 neighboring latent codes in $M^{(i)}$. Formally, the feature unfolding is defined as

$$\hat{M}_{jk}^{(i)} = \text{Concat}(\{M_{j+l,k+m}^{(i)}\}_{l,m\in\{-1,0,1\}}),$$
(3)

where Concat refers to concatenation of a set of vectors, $M^{(i)}$ is padded by zero-vectors outside its border. After feature unfolding, $\hat{M}^{(i)}$ replaces $M^{(i)}$ for any computation. For simplicity, we will only use the notation $M^{(i)}$ in the following sections regardless of feature unfolding.

Local ensemble. An issue in Eq 2 is the discontinuous prediction. Specifically, since the signal prediction at x_q is done by querying the nearest latent code z^* in $M^{(i)}$, when x_q moves in the 2D domain, the selection of z^* can suddenly switch from one to another (i.e. the selection of nearest latent code changes). For example, it happens when x_q crossing the dashed lines in Figure 2. Around those coordinates where the selection of z^* switches, the signal of two infinitely close coordinates will be predicted from different latent codes. As long as the learned function f_θ is not perfect, discontinuous patterns can appear at these borders where z^* selection switches.

To address this issue, as shown in Figure 2, we extend Eq $\frac{2}{2}$ to:

$$I^{(i)}(x_q) = \sum_{t \in \{00,01,10,11\}} \frac{S_t}{S} \cdot f_{\theta}(z_t^*, x_q - v_t^*), \quad (4)$$

where $z_t^*(t \in \{00, 01, 10, 11\})$ are the nearest latent code in top-left, top-right, bottom-left, bottom-right sub-spaces, v_t^* is the coordinate of z_t^* , S_t is the area of the rectangle

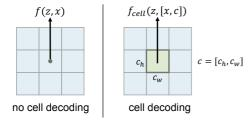


Figure 3: **Cell decoding.** With cell decoding, the decoding function takes the shape of the query pixel as an additional input and predicts the RGB value for the pixel.

between x_q and $v_{t'}^*$ where t' is diagonal to t (i.e. 00 to 11, 10 to 01). The weights are normalized by $S = \sum_t S_t$. We consider the feature map $M^{(i)}$ to be mirror-padded outside the borders, so that the formula above also works for coordinates near the borders.

Intuitively, this is to let the local pieces represented by local latent codes overlap with its neighboring pieces so that at each coordinate there are four latent codes for independently predicting the signal. These four predictions are then merged by voting with normalized confidences, which are proportional to the area of the rectangle between the query point and its nearest latent code's diagonal counterpart, thus the confidence gets higher when the query coordinate is closer. It achieves continuous transition at coordinates where z^* switches (e.g. dashed lines in Figure 2).

Cell decoding. In practice, we want that the LIIF representation can be presented as the pixel-based form in arbitrary resolution. Suppose the desired resolution is given, a straight-forward way is to query the RGB values at the coordinates of pixel centers in the continuous representation $I^{(i)}(x)$. While this can already work well, it may not be optimal since the predicted RGB value of a query pixel is independent of its size, the information in its pixel area is all discarded except the center value.

To address this issue, we add cell decoding as shown in Figure 3. We reformulate f (omit θ) in Eq 1 as f_{cell} with the form

$$s = f_{cell}(z, [x, c]), \tag{5}$$

where $c=[c_h,c_w]$ contains two values that specify the height and width of the query pixel, [x,c] refers to the concatenation of x and c.

The meaning of $f_{cell}(z,[x,c])$ can be interpreted as: what the RGB value should be, if we render a pixel centered at coordinate x with shape c. As we will show in the experiments, having an extra input c can be beneficial when presenting the continuous representation in a given resolution.

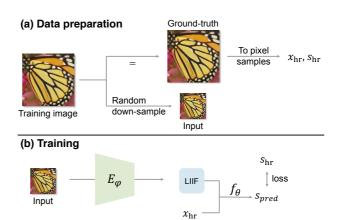


Figure 4: Learning to generate continuous representation for pixel-based images. An encoder is jointly trained with the LIIF representation in a self-supervised superresolution task, in order to encourage the LIIF representation to maintain high fidelity in higher resolution.

4. Learning Continuous Image Representation

In this section, we introduce the method for learning to generate a continuous representation for an image, an overview is demonstrated in Figure 4. Formally, in this task we have a set of images as the training set, the goal is to generate a continuous representation for an unseen image.

The general idea is to train an encoder E_{φ} (with φ as its parameters) that maps an image to a 2D feature map as its LIIF representation, the function f_{θ} shared by all the images is jointly trained. We hope that the generated LIIF representation is not only able to reconstruct its input, but more importantly, as a continuous representation, it should maintain high fidelity even when being presented in higher resolution. Therefore, we propose to train the framework in a self-supervised task with super-resolution.

We first take a single training image as an example, as shown in Figure 4, for a training image, an input is generated by down-sampling the training image with a random scale. A ground-truth is obtained by representing the training image as pixel samples x_{hr} , s_{hr} , where x_{hr} are the center coordinates of pixels in the image domain, $s_{\rm hr}$ are the corresponding RGB values of the pixels. The encoder E_{φ} maps the input image to a 2D feature map as its LIIF representation. The coordinates x_{hr} are then used to query on the LIIF representation, where f_{θ} predicts the signal (RGB value) for each of these coordinates based on LIIF representation. Let s_{pred} denote the predicted signal, a training loss (L1 loss in our experiment) is then computed between s_{pred} and the ground-truth s_{hr} . For batch training, we sample batches from the training set where the loss is the average over instances. We replace x with [x, c] when having cell decoding.




Figure 5: Qualitative comparison of learning continuous representation. The input is a 48×48 patch from images in DIV2K validation set, a red box indicates the crop area for demonstration ($\times 30$). 1-SIREN refers to fitting an independent implicit function for the input image. MetaSR and LIIF are trained for continuous random scales in $\times 1-\times 4$ and tested for $\times 30$ for evaluating the generalization to arbitrary high precision of the continuous representation.

5. Experiments

5.1. Learning continuous image representation

Setup. We use DIV2K dataset [1] of NTIRE 2017 Challenge [45] for experiments on learning continuous image representation. It consists of 1000 images in 2K resolution and provides low-resolution counterparts with downsampling scales $\times 2, \times 3, \times 4$, which are generated by imresize function in Matlab with the default setting of bicubic interpolation. We follow the standard split using 800 images in DIV2K for training. For testing, we report the results on the DIV2K validation set with 100 images which follows prior work [24], and on four standard benchmark datasets: Set5 [3], Set14 [48], B100 [26], and Urban100 [16].

The goal is to generate a continuous representation for a pixel-based image. A continuous representation is expected to have infinite precision that can be presented in arbitrary high resolution while maintaining high fidelity. Therefore, to quantitatively evaluate the effectiveness of the learned continuous representation, besides evaluating the up-sampling tasks of scales that are in training distribution, we propose to also evaluate extremely large up-sampling scales that are *out of training distribution*. Specifically, in training time, the up-sampling scales are uniformly sampled in $\times 1-\times 4$ (continuous range). During test time, the models are evaluated on unseen images with much higher up-sampling scales, namely $\times 6-\times 30$, that are unseen scales during training. The out-of-distribution tasks evaluate whether the continuous representation can gener-

alize to arbitrary precision.

Implementation details. We follow prior work [24] and use 48×48 patches as the inputs for the encoder. Let B denote the batch size, we first sample B random scales $r_{1\sim B}$ in uniform distribution $\mathcal{U}(1,4)$, then we crop B patches with sizes $\{48r_i \times 48r_i\}_{i=1}^B$ from training images. 48×48 inputs are their down-sampled counterpart. For the ground-truths, we converted these images to pixel samples (coordinate-RGB pairs) and we sample 48^2 pixel samples for each of them so that the shapes of ground-truths are the same in a batch.

Our method can be combined with different encoders. We use EDSR-baseline [24] or RDN [51] (without their upsampling modules) as the encoder E_{φ} , they generate a feature map with the same size as the input image. The decoding function f_{θ} is a 5-layer MLP with ReLU activation and hidden dimensions of 256. We follow [24] and use L1 loss. For training, we use bicubic resizing in PyTorch [35] to perform continuous down-sampling. For evaluation of scales $\times 2, \times 3, \times 4$, we use the low resolution inputs provided in DIV2K and benchmark datasets (with border-shaving that follows [24]). For evaluation of scales $\times 6 - \times 30$ we first crop the ground-truths to make their shapes divisible by the scale, then we generate low-resolution inputs by bicubic down-sampling. We use Adam [21] optimizer with an initial learning rate $1 \cdot 10^{-4}$, the models are trained for 1000 epochs with batch size 16, the learning rate decays by factor 0.5 every 200 epochs. The experimental setting of MetaSR

Method	In-distribution			Out-of-distribution				
Wethod	$\times 2$	$\times 3$	$\times 4$	×6	$\times 12$	$\times 18$	$\times 24$	$\times 30$
Bicubic [24]	31.01	28.22	26.66	24.82	22.27	21.00	20.19	19.59
EDSR-baseline [24]	34.55	30.90	28.94	-	-	-	-	-
EDSR-baseline-MetaSR [‡] [15]	34.64	30.93	28.92	26.61	23.55	22.03	21.06	20.37
EDSR-baseline-LIIF (ours)	34.67	30.96	29.00	26.75	23.71	22.17	21.18	20.48
RDN-MetaSR [#] [15]	35.00	31.27	29.25	26.88	23.73	22.18	21.17	20.47
RDN-LIIF (ours)	34.99	31.26	29.27	26.99	23.89	22.34	21.31	20.59

Table 1: Quantitative comparison on DIV2K validation set (PSNR (dB)). \sharp indicates ours implementation. The results that surpass others by 0.05 are bolded. EDSR-baseline trains different models for different scales. MetaSR and LIIF use one model for all scales, and are trained with continuous random scales uniformly sampled in $\times 1-\times 4$.

Dataset	Method	In-	distribut	ion	Out-of-distribution		
Dataset	Method	$\times 2$	$\times 3$	$\times 4$	×6	$\times 8$	
	RDN [51]	38.24	34.71	32.47	-	_	
Set5	RDN-MetaSR [‡] [15]	38.22	34.63	32.38	29.04	26.96	
	RDN-LIIF (ours)	38.17	34.68	32.50	29.15	27.14	
Set14	RDN [51]	34.01	30.57	28.81	-	-	
	RDN-MetaSR [‡] [15]	33.98	30.54	28.78	26.51	24.97	
	RDN-LIIF (ours)	33.97	30.53	28.80	26.64	25.15	
B100	RDN [51]	32.34	29.26	27.72	-	-	
	RDN-MetaSR [‡] [15]	32.33	29.26	27.71	25.90	24.83	
	RDN-LIIF (ours)	32.32	29.26	27.74	25.98	24.91	
Urban100	RDN [51]	32.89	28.80	26.61	-	-	
	RDN-MetaSR [‡] [15]	32.92	28.82	26.55	23.99	22.59	
	RDN-LIIF (ours)	32.87	28.82	26.68	24.20	22.79	

Table 2: Quantitative comparison on benchmark datasets (PSNR (dB)). \sharp indicates ours implementation. The results that surpass others by 0.05 are bolded. RDN trains different models for different scales. MetaSR and LIIF use one model for all scales, and are trained with continuous random scales uniformly sampled in $\times 1-\times 4$.

is the same as LIIF, except for replacing LIIF representation with their meta decoder.

Quantitative results. In Table 1 and Table 2, we show a quantitative comparison between our method and: i) EDSRbaseline, RDN: encoders with up-sampling modules, ii) MetaSR [15]: encoders with their meta decoder. EDSRbaseline and RDN reply on up-sampling modules, they are trained with different models for different scales and cannot be tested for out-of-distribution scales. For in-distribution scales, we observe that our method achieves competitive performance to prior works. Note that both EDSR-baseline and RDN are trained and evaluated for a specific scale, thus they may have more advantages on a specific task than our method. For out-of-distribution scales, both EDSR and RDN baselines cannot be directly applied, we observe LIIF outperforms MetaSR, which shows the advantage of using implicit neural representation becomes more obvious when the scale is larger.

Qualitative results. We demonstrate a qualitative comparison in Figure 5. In the figure, 1-SIREN refers to independently fitting a SIREN [41] neural implicit function for

the test image, i.e., one neural network for one image without using an image encoder. MetaSR and LIIF are trained with scales $\times 1{\text -}\times 4$ and are tested for scale $\times 30$. From the visualization, we observe that LIIF is significantly better than other methods. While 1-SIREN is capable of fitting an image as a neural implicit function, it does not share the knowledge across images, therefore its performance in higher precision is limited. MetaSR shows discontinuity, while LIIF is capable of demonstrating visually pleasing results, it maintains high fidelity even in an extreme $\times 30$ scale that is out of training distribution.

5.2. Ablation study

Cell decoding. In cell decoding, we attach the shape of query pixel to the input of decoding function f_{θ} , which allows the implicit function to predict different values for differently sized pixels at the same location. Intuitively, it tells f_{θ} to gather local information for predicting the RGB value for a given query pixel.

By comparing LIIF and LIIF(-c) in Table 3, we first observe that using cell decoding improves the performance for




Figure 6: Qualitative ablation study on cell decoding. The model is trained for $\times 1-\times 4$ and tested for $\times 30$. The annotation 1/k refers to the cell size is 1/k to a pixel in the input image. The pictures demonstrate that the learned cell generalizes to unseen scales, using a proper cell size (1/30 in this case) is less blurry (e.g. the area inside the dashed line).

	In-distribution			Out-of-distribution				
	$\times 2$	$\times 3$	$\times 4$	×6	$\times 12$	$\times 18$	$\times 24$	$\times 30$
LIIF	34.67	30.96	29.00	26.75	23.71	22.17	21.18	20.48
LIIF(-c)	34.53	30.92	28.97	26.73	23.72	22.19	21.19	20.51
LIIF(-u)	34.64	30.94	28.98	26.73	23.69	22.16	21.17	20.47
LIIF(-e)	34.63	30.95	28.97	26.72	23.66	22.13	21.14	20.45
LIIF(-d)	34.65	30.94	28.98	26.71	23.64	22.10	21.12	20.42

Table 3: **Quantitative ablation study on design choices of LHF.** Evaluated on the DIV2K validation set (PSNR (dB)). -c/u/e refers to removing cell decoding, feature unfolding, and local ensemble correspondingly. -d refers to reducing the depth of the decoding function.

scales $\times 2, \times 3, \times 4$, which is expected according to our motivation. However, as the scale goes up, when LIIF is presented in out-of-distribution high resolution, it seems that cell decoding can hurt the performance of the PSNR value. Is this indicating that the learned cell does not generalize to out-of-distribution scales?

To have a closer look, we perform a qualitative study in Figure 6. The pictures are generated in a task of $\times 30$ up-sampling scale, where the model is trained for $\times 1-\times 4$. Cell-1/k refers to using the cell size that is 1/k to a pixel in the input image. Therefore, cell-1/30 is the one that should be used for $\times 30$ representation. From the figure, we can see that cell-1/30 displays much clearer edges than cell 1/1, cell-1/2, and no-cell. This is expected if we make an approximation that we assume the cell query is simply taking the average value of the image function $I^{(i)}(x)$ in the query pixel, decoding by a cell that is larger than the actual pixel size is similar to having a "large averaging filter" on the image. Similar reasons also apply to no-cell, since it is trained with scales $\times 1-\times 4$, it may implicitly learn a cell size for $\times 1-\times 4$ during training, which makes it blurry in $\times 30$.

In summary, we observe that using cell decoding consistently improves the visual results for all the scales. For the PSNR metric, we see that cell decoding achieves significantly better performance in relatively small scales, but does not improve in extremely large scales. We hypothesize

this is because the PSNR is evaluated towards the "ground-truth" we provided, which is not the unique counterpart, and the uncertainty gets much higher in large scales, thus could be less conclusive than the visual results.

Other design choices. In Table 3 we have an ablation study on other design choices. We find feature unfolding mainly helps representation in moderate scales in the comparison between LIIF and LIIF(-u). By comparing LIIF with LIIF(-e), we observe that the local ensemble consistently improves the quality of the continuous representation, which demonstrates its effectiveness. To confirm the benefits of using a deep decoding function, we compare LIIF to LIIF(-d), which reduces 5 layers to 3 layers. It turns out that having a deep decoding function is beneficial for in-distribution scales and also generalizes better to out-of-distribution scales.

5.3. Learning with size-varied ground-truths

In this section, we introduce further applications of LIIF continuous representation. Since LIIF representation is resolution-free, it can be compared with *arbitrarily sized* ground-truths. Specifically, in the tasks where the ground-truths are images in different resolutions (which is common in practice), suppose we have a model that generates a feature map with a fixed size, we do not need to resize the

Task	Method	PSNR (dB)
L = 64	Up-sampling modules [24]	34.78
H = 128	LIIF (ours)	35.96
L = 32,	Up-sampling modules [24]	27.56
H = 256	LIIF (ours)	27.74

Table 4: Comparison of learning with size-varied ground-truths. Evaluated on the CelebAHQ dataset. The task is to map a face image in $L \times L$ resolution to $H \times H$ resolution, where the training images are in resolutions uniformly distributed from $L \times L$ to $H \times H$.

size-varied ground-truth to the same size *which sacrifices data fidelity*. LIIF can naturally build the bridge between the fixed-size feature map and the ground-truths in different resolutions. Below we show an image-to-image task as an example of this application.

Setup. We use CelebAHQ [20] dataset, that has 30,000 high-resolution face images selected from the CelebA [25] dataset. We split 25,000 images as the training set, 5,000 images as the test set (where we use 100 images for model selection). The task is to learn a mapping from a face image in $L \times L$ (low) resolution to its counterpart in $H \times H$ (high) resolution. However, the sizes of images in the training set are uniformed distributed from $L \times L$ to $H \times H$, and for every training image, we have its down-sampled counterpart in $L \times L$ resolution (as input).

We highlight that while this problem is also a superresolution task, it is essentially different from the superresolution task in the previous section of learning continuous representation for pixel-based images. In previous experiments, as we assume the dataset contains general natural scenes (not category-specific), the training can be patched-based. For a specific up-sampling scale, the input and output size can be fixed for a super-resolution model since we can crop patches of any size in an image. However, in this task, we want the model to take the whole face image in $L \times L$ resolution as input to follow the input distribution during test time, instead of training in a patch-based style. Therefore, we will need to address the challenge of sizevaried ground-truths. Note that the input can potentially be any other fixed-size information (e.g. with natural noise and perturbation) for predicting the output image, we choose the input information as a $L \times L$ low-resolution counterpart here for simplicity. In general, this task is framed as an imageto-image task with size-varied ground-truths.

Methods. We compare two end-to-end learning methods for this task. The first is denoted by "Up-sampling modules", where all the ground-truths are resized to $H \times H$ with bicubic resizing, then an encoder is trained with upsampling modules on the top. The second is to use LIIF representation, where we train the same encoder that gen-

erates a feature map, but we take the feature map as LIIF representation and we jointly train the encoder with the decoding function. In this case, since LIIF representation can be presented in arbitrary resolution, all the ground-truths can keep their original resolution for supervision.

Implementation details. The E_{φ} is a EDSR-baseline encoder and f_{θ} is a 5-layer MLP (the same as previous experiments). We follow [24] for up-sampling modules and the training loss is L1 loss. We use Adam [21] optimizer, with initial learning rate $1 \cdot 10^{-4}$, the models are trained for 200 epochs with batch size 16, the learning rate decays by factor 0.1 at epoch 100.

Results. The evaluation results are shown in Table 4. For both tasks of L=64, H=128 and L=32, H=256, we consistently observe that using LIIF representation is significantly better than resizing the ground-truths to the same size and training with classical up-sampling modules. While the resizing operation sacrifices data fidelity, training with LIIF representation can naturally exploit the information provided in ground-truths in different resolutions. The results demonstrate that LIIF provides an effective framework for learning tasks with size-varied ground-truths.

6. Conclusion

In this paper, we presented the Local Implicit Image Function (LIIF) for continuous image representation. In LIIF representation, each image is represented as a 2D feature map, a decoding function is shared by all the images, which outputs the RGB value based on the input coordinate and neighboring feature vectors.

By training an encoder with LIIF representation in a self-supervised task with super-resolution, it can generate continuous LIIF representation for pixel-based images. The continuous representation can be presented in extreme high-resolution, we showed that it can generalize to much higher precision than the training scales while maintaining high fidelity. We further demonstrated that LIIF representation builds a bridge between discrete and continuous representation in 2D, it provides a framework that can naturally and effectively exploit the information from image ground-truths in different resolutions. Better architectures for the decoding function and more applications on other image-to-image tasks may be explored in future work.

Acknowledgements. This work was supported, in part, by grants from DARPA LwLL, NSF 1730158 CI-New: Cognitive Hardware and Software Ecosystem Community Infrastructure (CHASE-CI), NSF ACI-1541349 CC*DNI Pacific Research Platform, and gifts from Qualcomm and TuSimple.

References

- [1] Eirikur Agustsson and Radu Timofte. Ntire 2017 challenge on single image super-resolution: Dataset and study. In *Pro*ceedings of the IEEE Conference on Computer Vision and Pattern Recognition Workshops, pages 126–135, 2017. 5
- [2] Matan Atzmon and Yaron Lipman. Sal: Sign agnostic learning of shapes from raw data. In *Proceedings of the IEEE/CVF Conference on Computer Vision and Pattern Recognition*, pages 2565–2574, 2020.
- [3] Marco Bevilacqua, Aline Roumy, Christine Guillemot, and Marie Line Alberi-Morel. Low-complexity single-image super-resolution based on nonnegative neighbor embedding. 2012. 5
- [4] Rohan Chabra, Jan Eric Lenssen, Eddy Ilg, Tanner Schmidt, Julian Straub, Steven Lovegrove, and Richard Newcombe. Deep local shapes: Learning local sdf priors for detailed 3d reconstruction. arXiv preprint arXiv:2003.10983, 2020. 2
- [5] Hong Chang, Dit-Yan Yeung, and Yimin Xiong. Superresolution through neighbor embedding. In *Proceedings of* the 2004 IEEE Computer Society Conference on Computer Vision and Pattern Recognition, 2004. CVPR 2004., volume 1, pages I–I. IEEE, 2004. 3
- [6] Zhiqin Chen and Hao Zhang. Learning implicit fields for generative shape modeling. In *Proceedings of the IEEE Con*ference on Computer Vision and Pattern Recognition, pages 5939–5948, 2019. 1, 2
- [7] Julian Chibane, Thiemo Alldieck, and Gerard Pons-Moll. Implicit functions in feature space for 3d shape reconstruction and completion. In *Proceedings of the IEEE/CVF Conference on Computer Vision and Pattern Recognition*, pages 6970–6981, 2020. 2
- [8] Emily L Denton, Soumith Chintala, Rob Fergus, et al. Deep generative image models using a laplacian pyramid of adversarial networks. In *Advances in neural information process*ing systems, pages 1486–1494, 2015. 2
- [9] Chao Dong, Chen Change Loy, Kaiming He, and Xiaoou Tang. Learning a deep convolutional network for image super-resolution. In *European conference on computer vi*sion, pages 184–199. Springer, 2014. 3
- [10] Chao Dong, Chen Change Loy, Kaiming He, and Xiaoou Tang. Image super-resolution using deep convolutional networks. *IEEE transactions on pattern analysis and machine* intelligence, 38(2):295–307, 2015.
- [11] Kyle Genova, Forrester Cole, Avneesh Sud, Aaron Sarna, and Thomas Funkhouser. Local deep implicit functions for 3d shape. In *Proceedings of the IEEE/CVF Conference* on Computer Vision and Pattern Recognition, pages 4857– 4866, 2020. 2
- [12] Ian Goodfellow, Jean Pouget-Abadie, Mehdi Mirza, Bing Xu, David Warde-Farley, Sherjil Ozair, Aaron Courville, and Yoshua Bengio. Generative adversarial nets. In *Advances* in neural information processing systems, pages 2672–2680, 2014. 2
- [13] Amos Gropp, Lior Yariv, Niv Haim, Matan Atzmon, and Yaron Lipman. Implicit geometric regularization for learning shapes. arXiv preprint arXiv:2002.10099, 2020. 2

- [14] Judy Hoffman, Eric Tzeng, Taesung Park, Jun-Yan Zhu, Phillip Isola, Kate Saenko, Alexei Efros, and Trevor Darrell. Cycada: Cycle-consistent adversarial domain adaptation. In *International conference on machine learning*, pages 1989– 1998, PMLR, 2018.
- [15] Xuecai Hu, Haoyuan Mu, Xiangyu Zhang, Zilei Wang, Tieniu Tan, and Jian Sun. Meta-sr: A magnification-arbitrary network for super-resolution. In *Proceedings of the IEEE Conference on Computer Vision and Pattern Recognition*, pages 1575–1584, 2019. 3, 5, 6
- [16] Jia-Bin Huang, Abhishek Singh, and Narendra Ahuja. Single image super-resolution from transformed self-exemplars. In Proceedings of the IEEE conference on computer vision and pattern recognition, pages 5197–5206, 2015. 5
- [17] Phillip Isola, Jun-Yan Zhu, Tinghui Zhou, and Alexei A Efros. Image-to-image translation with conditional adversarial networks. CVPR, 2017. 2
- [18] Chiyu Jiang, Avneesh Sud, Ameesh Makadia, Jingwei Huang, Matthias Nießner, and Thomas Funkhouser. Local implicit grid representations for 3d scenes. In *Proceedings of the IEEE/CVF Conference on Computer Vision and Pattern Recognition*, pages 6001–6010, 2020. 1, 2
- [19] Chiyu Max Jiang, Soheil Esmaeilzadeh, Kamyar Azizzadenesheli, Karthik Kashinath, Mustafa Mustafa, Hamdi A Tchelepi, Philip Marcus, Anima Anandkumar, et al. Meshfreeflownet: A physics-constrained deep continuous space-time super-resolution framework. arXiv preprint arXiv:2005.01463, 2020. 2
- [20] Tero Karras, Timo Aila, Samuli Laine, and Jaakko Lehtinen. Progressive growing of gans for improved quality, stability, and variation. *arXiv preprint arXiv:1710.10196*, 2017. 8
- [21] Diederik P Kingma and Jimmy Ba. Adam: A method for stochastic optimization. *arXiv preprint arXiv:1412.6980*, 2014. 5, 8
- [22] Wei-Sheng Lai, Jia-Bin Huang, Narendra Ahuja, and Ming-Hsuan Yang. Deep laplacian pyramid networks for fast and accurate super-resolution. In *Proceedings of the IEEE conference on computer vision and pattern recognition*, pages 624–632, 2017. 2, 3
- [23] Christian Ledig, Lucas Theis, Ferenc Huszár, Jose Caballero, Andrew Cunningham, Alejandro Acosta, Andrew Aitken, Alykhan Tejani, Johannes Totz, Zehan Wang, et al. Photorealistic single image super-resolution using a generative adversarial network. In Proceedings of the IEEE conference on computer vision and pattern recognition, pages 4681–4690, 2017. 2, 3
- [24] Bee Lim, Sanghyun Son, Heewon Kim, Seungjun Nah, and Kyoung Mu Lee. Enhanced deep residual networks for single image super-resolution. In *Proceedings of the IEEE conference on computer vision and pattern recognition workshops*, pages 136–144, 2017. 2, 3, 5, 6, 8
- [25] Ziwei Liu, Ping Luo, Xiaogang Wang, and Xiaoou Tang. Deep learning face attributes in the wild. In *Proceedings of the IEEE international conference on computer vision*, pages 3730–3738, 2015. 8
- [26] David Martin, Charless Fowlkes, Doron Tal, and Jitendra Malik. A database of human segmented natural images

- and its application to evaluating segmentation algorithms and measuring ecological statistics. In *Proceedings Eighth IEEE International Conference on Computer Vision. ICCV 2001*, volume 2, pages 416–423. IEEE, 2001. 5
- [27] Lars Mescheder, Michael Oechsle, Michael Niemeyer, Sebastian Nowozin, and Andreas Geiger. Occupancy networks: Learning 3d reconstruction in function space. In *Proceed*ings of the IEEE Conference on Computer Vision and Pattern Recognition, pages 4460–4470, 2019. 1, 2
- [28] Mateusz Michalkiewicz, Jhony K Pontes, Dominic Jack, Mahsa Baktashmotlagh, and Anders Eriksson. Implicit surface representations as layers in neural networks. In Proceedings of the IEEE International Conference on Computer Vision, pages 4743–4752, 2019. 2
- [29] Ben Mildenhall, Pratul P Srinivasan, Matthew Tancik, Jonathan T Barron, Ravi Ramamoorthi, and Ren Ng. Nerf: Representing scenes as neural radiance fields for view synthesis. arXiv preprint arXiv:2003.08934, 2020. 2
- [30] Alexander Mordvintsev, Nicola Pezzotti, Ludwig Schubert, and Chris Olah. Differentiable image parameterizations. *Distill*, 3(7):e12, 2018. 2
- [31] Vinod Nair and Geoffrey E Hinton. Rectified linear units improve restricted boltzmann machines. In *ICML*, 2010. 2
- [32] Michael Niemeyer, Lars Mescheder, Michael Oechsle, and Andreas Geiger. Differentiable volumetric rendering: Learning implicit 3d representations without 3d supervision. In Proceedings of the IEEE/CVF Conference on Computer Vision and Pattern Recognition, pages 3504–3515, 2020. 2
- [33] Michael Oechsle, Lars Mescheder, Michael Niemeyer, Thilo Strauss, and Andreas Geiger. Texture fields: Learning texture representations in function space. In *Proceedings of the IEEE International Conference on Computer Vision*, pages 4531–4540, 2019. 2
- [34] Jeong Joon Park, Peter Florence, Julian Straub, Richard Newcombe, and Steven Lovegrove. Deepsdf: Learning continuous signed distance functions for shape representation. In Proceedings of the IEEE Conference on Computer Vision and Pattern Recognition, pages 165–174, 2019. 1, 2
- [35] Adam Paszke, Sam Gross, Francisco Massa, Adam Lerer, James Bradbury, Gregory Chanan, Trevor Killeen, Zeming Lin, Natalia Gimelshein, Luca Antiga, Alban Desmaison, Andreas Kopf, Edward Yang, Zachary DeVito, Martin Raison, Alykhan Tejani, Sasank Chilamkurthy, Benoit Steiner, Lu Fang, Junjie Bai, and Soumith Chintala. Pytorch: An imperative style, high-performance deep learning library. In H. Wallach, H. Larochelle, A. Beygelzimer, F. d'Alché-Buc, E. Fox, and R. Garnett, editors, Advances in Neural Information Processing Systems 32, pages 8024–8035. Curran Associates, Inc., 2019. 5
- [36] Songyou Peng, Michael Niemeyer, Lars Mescheder, Marc Pollefeys, and Andreas Geiger. Convolutional occupancy networks. arXiv preprint arXiv:2003.04618, 2020. 2
- [37] Songyou Peng, Michael Niemeyer, Lars Mescheder, Marc Pollefeys, and Andreas Geiger. Convolutional occupancy networks. In *European Conference on Computer Vision* (ECCV), 2020. 2
- [38] Shunsuke Saito, Zeng Huang, Ryota Natsume, Shigeo Morishima, Angioo Kanazawa, and Hao Li. Pifu: Pixel-aligned

- implicit function for high-resolution clothed human digitization. In *Proceedings of the IEEE International Conference on Computer Vision*, pages 2304–2314, 2019. 1, 2
- [39] Shunsuke Saito, Tomas Simon, Jason Saragih, and Hanbyul Joo. Pifuhd: Multi-level pixel-aligned implicit function for high-resolution 3d human digitization. In *Proceedings of the IEEE/CVF Conference on Computer Vision and Pattern Recognition*, pages 84–93, 2020. 1, 2
- [40] Vincent Sitzmann, Eric Chan, Richard Tucker, Noah Snavely, and Gordon Wetzstein. Metasdf: Meta-learning signed distance functions. *Advances in Neural Information Processing Systems*, 33, 2020. 2
- [41] Vincent Sitzmann, Julien Martel, Alexander Bergman, David Lindell, and Gordon Wetzstein. Implicit neural representations with periodic activation functions. *Advances in Neural Information Processing Systems*, 33, 2020. 1, 2, 5, 6
- [42] Vincent Sitzmann, Michael Zollhöfer, and Gordon Wetzstein. Scene representation networks: Continuous 3d-structure-aware neural scene representations. In Advances in Neural Information Processing Systems, pages 1121–1132, 2019. 2
- [43] Kenneth O Stanley. Compositional pattern producing networks: A novel abstraction of development. Genetic programming and evolvable machines, 8(2):131–162, 2007.
- [44] Ying Tai, Jian Yang, Xiaoming Liu, and Chunyan Xu. Memnet: A persistent memory network for image restoration. In Proceedings of the IEEE international conference on computer vision, pages 4539–4547, 2017.
- [45] Radu Timofte, Eirikur Agustsson, Luc Van Gool, Ming-Hsuan Yang, and Lei Zhang. Ntire 2017 challenge on single image super-resolution: Methods and results. In *Proceedings of the IEEE conference on computer vision and pattern recognition workshops*, pages 114–125, 2017. 5
- [46] Radu Timofte, Vincent De Smet, and Luc Van Gool. Anchored neighborhood regression for fast example-based super-resolution. In *Proceedings of the IEEE international* conference on computer vision, pages 1920–1927, 2013. 3
- [47] Qiangeng Xu, Weiyue Wang, Duygu Ceylan, Radomir Mech, and Ulrich Neumann. Disn: Deep implicit surface network for high-quality single-view 3d reconstruction. In Advances in Neural Information Processing Systems, pages 492–502, 2019. 2
- [48] Roman Zeyde, Michael Elad, and Matan Protter. On single image scale-up using sparse-representations. In *International conference on curves and surfaces*, pages 711–730. Springer, 2010. 5
- [49] Kai Zhang, Luc Van Gool, and Radu Timofte. Deep unfolding network for image super-resolution. In *Proceedings of the IEEE/CVF Conference on Computer Vision and Pattern Recognition*, pages 3217–3226, 2020. 3
- [50] Richard Zhang, Phillip Isola, and Alexei A Efros. Colorful image colorization. In *European conference on computer* vision, pages 649–666. Springer, 2016. 2
- [51] Yulun Zhang, Yapeng Tian, Yu Kong, Bineng Zhong, and Yun Fu. Residual dense network for image super-resolution. In *Proceedings of the IEEE conference on computer vision and pattern recognition*, pages 2472–2481, 2018. 3, 5, 6

[52] Jun-Yan Zhu, Taesung Park, Phillip Isola, and Alexei A Efros. Unpaired image-to-image translation using cycle-consistent adversarial networks. In *Proceedings of the IEEE international conference on computer vision*, pages 2223–2232, 2017. 2