This CVPR 2021 paper is the Open Access version, provided by the Computer Vision Foundation. Except for this watermark, it is identical to the accepted version; the final published version of the proceedings is available on IEEE Xplore.

Read and Attend: Temporal Localisation in Sign Language Videos

Gül Varol^{1,2*}

Samuel Albanie^{1*} Liliane Momeni^{1*} Triantafyllos Afouras^{1*} ¹ Visual Geometry Group, University of Oxford, UK ² LIGM, École des Ponts, Univ Gustave Eiffel, CNRS, France

{gul,liliane,albanie,afourast,az}@robots.ox.ac.uk https://www.robots.ox.ac.uk/~vgg/research/bslattend/

Abstract

The objective of this work is to annotate sign instances across a broad vocabulary in continuous sign language. We train a Transformer model to ingest a continuous signing stream and output a sequence of written tokens on a largescale collection of signing footage with weakly-aligned subtitles. We show that through this training it acquires the ability to attend to a large vocabulary of sign instances in the input sequence, enabling their localisation. Our contributions are as follows: (1) we demonstrate the ability to leverage large quantities of continuous signing videos with weakly-aligned subtitles to localise signs in continuous sign language; (2) we employ the learned attention to automatically generate hundreds of thousands of annotations for a large sign vocabulary; (3) we collect a set of 37K manually verified sign instances across a vocabulary of 950 sign classes to support our study of sign language recognition; (4) by training on the newly annotated data from our method, we outperform the prior state of the art on the BSL-1K sign language recognition benchmark.

1. Introduction

Sign languages are visual languages that, for deaf communities, represent the natural means of communication [43]. Our goal in this paper is to identify and temporally localise instances of signs among sequences of continuous sign language. Achieving automatic sign localisation enables a diverse range of practical applications: construction of sign language dictionaries to support language learners, indexing of signing content to enable efficient search and "intelligent fast-forward" to topics of interest, automatic sign language dataset construction, "wakeword" recognition for signers [34] and tools to assist linguistic analysis of large-scale signing corpora.

In recent years, there has been a great deal of progress

"The first plants to choose when planning any garden" Attention score garde plant Time frames

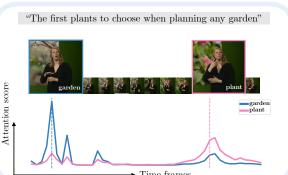
Andrew Zisserman¹

Figure 1. Sign localisation emerges from sequence prediction. In this work, we show that the ability to localise instances of signs emerges naturally by training a Transformer model [45] to perform a sequence prediction task on hundreds of hours of continuous signing videos with weakly-aligned subtitles.

in temporally localising human actions within video streams [39, 51] and spotting words in spoken languages through aural [15] and visual [30, 40] keyword spotting methods. In both cases, a key driver of progress has been the availability of large-scale annotated datasets, enabling the powerful representation learning abilities of convolutional neural networks to be brought to bear on the task.

By contrast, annotated datasets for sign language are limited in scale and typically orders of magnitude smaller than their spoken counterparts [5]. Widely used datasets such as RWTH-PHOENIX [9, 26] and the CSL dataset [23] provide continuous sign annotations in the form of *glosses*¹ or free-form sentences, but lack precise temporal annotations and are limited in content diversity, vocabulary, and scale. Large-scale collections of continuous signing videos exist, but are limited to sparse annotation coverage [2, 36].

In the absence of large-scale annotated training data, in this work we turn to a readily available and large-scale source: sign-interpreted TV broadcast footage together with



^{*}Equal contribution

¹Glosses are atomic lexical units used to annotate sign languages.

subtitles of the corresponding speech in English. We propose to annotate this data with signs by training a Transformer [45] to predict, given input streams of continuous signing, the corresponding subtitles, and then using its trained attention mechanism to perform alignment from English words to signs.

This is a very challenging task: first, subtitles are only *weakly aligned* to the signing content—a sign may appear several seconds before or after its corresponding translated word appears in the subtitles, thus subtitles provide a relatively imprecise cue about the temporal location of a sign. Second, sign interpreters produce a *translation* of the speech that appears in subtitles, rather than a *transcription*—words in the subtitle may not correspond directly to individual signs produced by interpreters, and vice versa. Third, grammatical structures between sign languages and spoken languages differ considerably [43], and consequently the *ordering* of words in the subtitle is typically not preserved in the signing.

The core hypothesis motivating this approach is that *in* order to solve the sequence prediction task, the attention mechanism of the Transformer must be capable of localising sign instances. We demonstrate that by employing recent sign spotting techniques [2, 31] to coarsely align subtitles, sequence prediction is rendered tractable. One of the primary findings of this work is that, when performed at large scale (across hundreds of hours of continuous signing content), the ability to localise signs indeed emerges from the attention patterns of the sequence prediction model (Fig. 1).

We make the following four contributions: (1) by training on an appropriate sequence prediction task, we show that the attention mechanism of the Transformer learns to attend to specific signs, enabling their *localisation*; (2) we employ the learned attention to *automatically* generate hundreds of thousands of annotations for a large sign vocabulary; (3) we collect a set of 37K *manually verified* sign instances across a vocabulary of 950 sign classes to support our study of sign language recognition; (4) by training on the newly annotated data from our method, we outperform the prior state of the art on the BSL-1K sign language recognition benchmark.

2. Related Work

Our approach relates to prior work on sign language recognition, translation, spotting, and in particular automatic annotation of sign language data. We present a discussion of these, followed by a brief overview of Transformers in natural language processing (NLP) and works in other domains using attention mechanisms for localisation. **Sign language recognition and translation.** The computer vision community has a long history of efforts to develop systems for sign language recognition, reaching back to the 1980s [44]. Initial work focused on hand-crafting features [19, 44] to model discriminative shape and motion cues and explored their usage in combination with Hidden-Markov Models [42, 46]. These works were followed by approaches that employed pose estimation as a basis for recognition [32, 33]. The community later transitioned to employing convolutional neural networks (CNNs) for appearance modelling [8]. In particular, the I3D architecture, originally developed for action recognition [12], has proven to be effective for sign recognition [1, 24, 27, 28, 30]—we similarly employ this model in our work.

Continuous sign language recognition entails important challenges compared to *isolated* sign recognition, including epenthesis effects and co-articulation [5] as well as the non-trivial definition of temporal boundaries between signs [6]. Towards dealing with these problems, [14] uses the CTC loss [21] to infer an alignment between sequence-level annotations and visual input and introduces an auxiliary loss to use the alignments as pseudolabels; while [7] proposes a graph convolutional network to automatically segment large sign language video sequences into short sentences, aligned with their subtitle transcription.

Recent works have applied sequence-to-sequence models to sign language translation. Camgöz et al. [9] use a twostage pipeline that translates a video into gloss sequences then those into spoken language. Subsequent work [11] replaces this framework with a Transformer model trained on frame-level features jointly for recognition and translation, while [10] combines multiple articulators including face and upper body pose to train a translation system without gloss annotations. These approaches [9, 10, 11] have shown improvements towards translation in the restricted domain of discourse of the RWTH-PHOENIX-Weather-2014T German Sign Language (DGS) dataset [9]. Ko et al. [25] train a sequence-to-sequence model using keypoint features on Korean Sign Language translation. Although these methods show promising results in constrained conditions, openvocabulary sign language translation in the wild remains largely unsolved.

Automatic annotation of sign language data. Sign language datasets either offer isolated gloss-level annotations of single signs, e.g., MSASL [24], WLASL [27], or are heavily constrained in visual domain and vocabulary, e.g., RWTH-PHOENIX [9, 26], KETI [25] (only 105 sentences). Large-scale continuous sign language datasets, on the other hand, are not exhaustively annotated [2, 35]. The recent efforts of Albanie et al. [2] scale up the automatic annotation of sign language data, and construct the BSL-1K dataset with the help of a visual keyword spotter [30, 41] trained on lip reading to detect instances of mouthed words as a proxy for spotting signs. Sign spotting refers to a specialised form of sign language recognition in which the objective is to find whether and where a given sign has occurred within a sequence of signing. It has emerged as an intermediate step to collect more annotated sign language data. With this goal, Momeni et al. [31] use dictionary lookups in subtitled videos and improve low-shot sign spotting. Other auto-

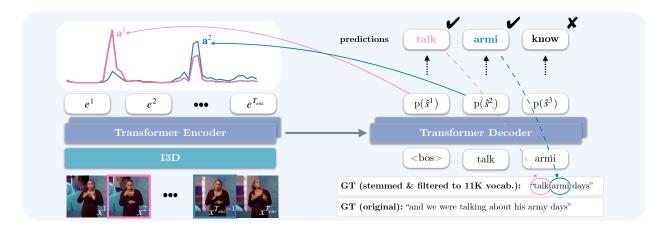


Figure 2. **Pipeline:** We use an I3D model pretrained on sign classification to extract spatio-temporal visual features by using a sliding window. We then train a 2-layer Transformer model to predict stemmed subtitles from the input video feature sequence. We use the learned model's attention vectors to spot new instances of signs by checking which words in the predicted hypothesis overlap with the stemmed subtitle. For example, here the tokens "talk" and "armi", found in the model's hypothesis, also appear in the subtitle and are therefore retained, while "know" does not and is hence discarded. The location of a new spotting is determined by the index at which the corresponding encoder-decoder attention peaks. Note: we omit the sample index, subscript *i*, shared by all variables (described in Sec. 3).

matic annotation approaches include an automatic pipeline for active signer detection and sign language diarisation [1]. While these previous methods are *context-free*, in this work, we introduce a *context-aware* approach that can be used to localise signs automatically. In fact, while we profit from annotations obtained in prior works using mouthing cues [2] and dictionaries [31], our approach differs considerably from theirs in method—we define the supervision directly on subtitles and formulate the problem as a sequenceto-sequence prediction task. We demonstrate the benefits of our approach empirically in Sec. 4.

Transformers in NLP. Incorporating an attention mechanism into encoder-decoder architectures led to a revolution in neural machine translation [4] by reducing dependency on strong text alignment. Vaswani et al. [45] further extended this approach by replacing all recurrent and convolutional components of a sequence-to-sequence model with self-attention. Even though such methods implicitly model source-to-target alignment with attention, their primary focus is on translation performance, rather than wordalignment. [20] further studies how to simultaneously optimise for accurate word-alignment without sacrificing translation performance—we investigate a variant of their approach in Sec. 4.

Attention mechanisms for localisation. Cross-modal attention has been employed in the literature for various localisation problems such as visual grounding in videos [13, 29, 48, 50] or images [17, 49], keyword spotting in audio [38] or visual speech [30, 41] and audio-visual sound source localisation [3, 22, 37]. However, to the best of our knowledge, our work is the first to apply these ideas at large-scale to sign localisation from weakly-aligned subtitles.

3. Sign Localisation with Attention

In this section, we describe how we train a Transformer model on a weakly-supervised sign language sequence-tosequence task and then use the trained model to perform sign localisation (see Fig. 2 for an overview).

Let $\mathcal{X}_{\mathfrak{L}}$ denote the space of sign language video segments \mathfrak{L} , and \mathcal{T} denote the space of subtitle sentences. Further, let $\mathcal{V}_{\mathfrak{L}} = \{1, \ldots, V\}$ represent the *vocabulary* (an enumeration of spoken language tokens that correspond to signs that can be performed in \mathfrak{L}) and let \mathcal{S} denote a subtitled collection of I videos containing continuous signing, $\mathcal{S} = \{(x_i, s_i) : i \in \{1, \ldots, I\}, x_i \in \mathcal{X}_{\mathfrak{L}}, s_i \in \mathcal{T}\}$. Our objective is to localise potential occurrences of signs in \mathcal{S} .

Transformer training with subtitled videos. To address this task, we propose to train a sequence-to-sequence model with attention. Given a video-subtitle pair $(x_i, s_i) \in S$, we train a Transformer [45] to predict the target text sequence $s_i = (s_i^1, s_i^2 \cdots , s_i^{Tec})$ from the source video sequence $x_i = (x_i^1, x_i^2, \cdots , x_i^{Tenc})$, one token at a time. Specifically, the Transformer's encoder transforms x_i into an encoded sequence $enc(x_i) = (e_i^1, e_i^2, \cdots , e_i^{Tenc})$. The decoder then attends on the encoded sequence and predicts the output sequence $\hat{s}_i = (\hat{s}_i^1, \hat{s}_i^2, \cdots , \hat{s}_i^{Tenc})$ auto-regressively, factorising its joint probability into a product of individual conditionals:

$$p(\hat{s}_i|x_i) = \prod_{t=1}^{T_{dec}} p(\hat{s}_i^t|\hat{s}_i^1, \hat{s}_i^2 \cdots \hat{s}_i^{t-1}, enc(x_i)).$$
(1)

Using the target subtitles s_i as the ground truth output sequences, we train the model to maximise their log likelihoods by minimising the following loss:

$$\mathcal{L} = -\mathbb{E}_{(x_i, s_i) \in \mathcal{S}} \log p(s_i | x_i) \tag{2}$$

Note that we assume access to a sparse collection of automatic sign annotations, $\mathcal{N} = \{(x_k, v_k) : k \in$ $\{1,\ldots,K\}, v_k \in \mathcal{V}_{\mathfrak{L}}, x_k \in \mathcal{X}_{\mathfrak{L}}, \exists (x_i, s_i) \in \mathcal{S} \, s.t. \, x_k \subseteq$ x_i , using mouthing cues [2] and dictionaries [31]. In practice, we restrict the Transformer training on a subset of videos $S_A \subseteq S$, containing at least one of these annotations within the subtitle timestamps, formally $S_A = \{(x_a, s_a) :$ $a \in \{1, \ldots, A\}, x_a \in \mathcal{X}_{\mathfrak{L}}, \exists (x_k, s_k) \in \mathcal{N} \ s.t. \ x_k \subseteq x_a\}.$ This ensures approximate alignment between the source video and target subtitle. For arbitrary sequences in S this is not guaranteed due to imperfect synchronisation between subtitles (corresponding to audio) and sign language interpretation. The goal of our training is therefore to exploit the knowledge of the unannotated words in the subtitles in S_A in order to discover a new collection of (x, v) sign-video pairs (that is not included in \mathcal{N}) in the entire set \mathcal{S} .

Localising new sign instances with attention. Next, we describe how we use the Transformer model to look for new sign instances (see Fig. 2). After inputting the video sequence x_i into the trained model, we use a decoding strategy (e.g., greedy) to predict the output sequence \hat{s}_i and corresponding attention vectors $a_i = (\mathbf{a}_i^1, \mathbf{a}_i^2, \cdots \mathbf{a}_i^{T_{dec}}) \in \mathbb{R}^{T_{dec} \times T_{enc}}$. We iterate over the predicted sequence \hat{s}_i and localise new sign instances *only* for the tokens predicted correctly (i.e., appearing in subtile s_i); the video location is determined by the index at which the corresponding attention vector is maximised, to yield sets of (location, sign) pairs of the form: $\{(\operatorname{argmax}_{j \in \{1, 2 \cdots T_{enc}\}} \mathbf{a}_i^t(j), s_i^t) : \hat{s}_i^t = s_i^t, t \in \{1, 2 \cdots T_{dec}\}\}$.

Implementation details. We represent the input video x_i with features extracted using a pretrained spatio-temporal convolutional neural network model, applied in a sliding window manner with a 4-frame stride. In particular, we train an I3D architecture [12] on an extended set of automatic annotations \mathcal{N} that we obtain by combining the methods of [2] and [31], to spot signs via mouthing cues and sign language dictionaries, respectively. We train with a single-sign classification objective and follow the same hyperparameters (e.g., 16-frame inputs) of the sign language recognition models in [2]. The 1024-dimensional video features from I3D are used as input to the Transformer encoder.

To construct ground-truth text labels for our Transformer training, we stem the words in every subtitle under the assumption that variations of a written word could map to the same sign. We note that the many-to-many mapping between words and signs is a complex problem, which we do not explicitly deal with in this work. To establish a tractable problem, we define a vocabulary of 11,515 stems based on their frequency and occurrence within the automatic annotations \mathcal{N} . This is reduced from an original set of 40K words appearing in the full set of subtitles S. We further remove stop words for which there is often no sign correspondence. This approach resembles *glossing* sign language data, i.e., representing sign sequences with word sequences, without

spoken language grammar.

Following common practice in the sequence-to-sequence literature [45], we train the model with teacher forcing [47], i.e. at every decoding step we provide the previous-step's ground truth as input to the decoder. During inference we experiment with three different decoding strategies: autoregressive greedy decoding, left-to-right beam search, and teacher forcing. With greedy decoding, we iterate over the available sequences and for each one, we select as new spottings all the words in the predicted hypothesis that appear in the reference subtitle. For beam search, we iterate over the predictions which overlap with the reference from the multiple returned hypotheses, and select for each predicted word the location with maximum attention score. We show results for another variant of beam search where we choose the hypothesis with the highest recall in the appendix (Sec. C.3). With teacher forcing, we do not use the token predictions of the model, but only the attention scores, which we associate with the next ground-truth word in the subtitle at every decoding step. Since we consider all words in the subtitles, this strategy provides good yield but no notion of the model's confidence. In order to obtain a confidence score we use the following heuristic: For every sequence, a word found in the subtitle is automatically annotated if the attention peak for the corresponding decoding step is higher than a threshold τ .

When using Transformers with multiple attention heads, we obtain single attention scores by averaging the attention vectors of the individual heads. In Sec. 4.3 we discuss results on combining attention from different decoder layers.

4. Experiments

This section is structured as follows: We first present the datasets used as well as the various training and evaluation protocols that we follow in our experiments (Sec. 4.1). Next, we show how we choose our pretrained input video features (Sec. 4.2). Then, we evaluate our Transformer models trained with these features and discuss different strategies for mining new instances to obtain an automatically annotated training set (Sec. 4.3). We show that, when adding our newly mined training samples, we outperform the previous state of the art on sign language recognition (Sec. 4.4). Finally, we provide qualitative results on two datasets (Sec. 4.5) and discuss limitations (Sec. 4.6).

4.1. Data and evaluation protocols

Datasets. We use BSL-1K [2], a large-scale, subtitled and sparsely annotated dataset (for a vocabulary of 1,064 signs) of more than 1000 hours of continuous signing from sign language interpreted BBC television broadcasts. The programs cover a wide range of genres: from medical dramas and nature documentaries to cooking shows. In Sec. 4.5, we show qualitative examples on the RWTH-PHOENIX [9] dataset, which is significantly smaller in size

		$\text{Test}_{2K}^{\text{Rec}}$ [2]				Test ^{Rec} _{37K}			
		2K inst. / 334 cls.			37K inst. / 950 cls.				
Training	g #ann.	per-in top-1	stance top-5	per- top-1	class top-5	per-in top-1	stance top-5	per- top-1	class top-5
M [2]§ D M+D	510K	70.8	89.2 84.9 92.1	52.7	68.1	60.9	80.3	34.7	53.5

Table 1. A new recognition test set Test^{Rec}_{37K} and an improved I3D model: We employ the method of [31] to find signs via automatic dictionary spotting (D), significantly expanding the training and testing data obtained from mouthing cues by [2] (M). We also significantly expand the test set by manually verifying these new automatic annotations from the test partition (Test^{Rec}_{2K} vs Test^{Rec}_{37K}). By training on the extended M+D data, we obtain state-of-theart results, outperforming the previous work of [2] and providing strong I3D features for the subsequent steps of our method. §The slight improvement in the performance of [2] over the original results reported in that work is due to our denser test-time averaging when applying sliding windows (8-frame vs 1-frame stride).

and from weather broadcasts only, restricting the domain of discourse.

Transformer training and evaluation on Test_{7K}^{Loc}. To form the video-subtile training data pairs, we sample 183K (S_A) out of 685K subtiles from the BSL-1K training set (S), in which there exists at least 1 automatic annotation (with a confidence score above 0.7) from the annotations collection \mathcal{N} . \mathcal{N} is formed by applying the method of [2] on a large vocabulary of words beyond 1K to find signs via mouthing cues and applying the method of [31] to find signs via automatic dictionary spotting. See appendix (Sec. C.2) for details on this step. Subtitles originally contain 9.8 words from the initial 40K words vocabulary on average, which is reduced to 4.4 words per subtitle from the 11K stems vocabulary after stemming and filtering. Corresponding videos are tightly extracted according to the subtitle timestamps, and are on average 3.52 seconds long.

For evaluating the localisation capability of the proposed method, we use the automatic annotations \mathcal{N} in the BSL-1K test set whose confidence scores are above 0.9, resulting in 7497 subtitle-video pairs with a total of 7661 annotations, referred to as Test^{Loc}_{7K}. We measure the localisation accuracy for the annotated words in each subtitle and only on the correct predictions: we consider a correct prediction to be also correctly localised if its predicted location lies within 8 frames of the annotation time. We also report recall and precision of the model's predictions for each sequence by measuring the percentage of words in the subtitle that are predicted (recall) and the percentage of predicted words which appear in the subtitle (precision). For all three metrics, we report the average over all sequences in the test set.

Single-sign recognition benchmark. In order to justify the value of our automatic annotation approach with the Transformer model, we evaluate on the proxy task of single-sign

						Loc. Acc. (TF)		
Tr. Re	ecall	Prec.	Att. lay	er 1/2/3	[avg]	Att. layer 1/2/3 [avg]		
1L 1	5.8	36.4		65.9	[65.9]	44.8 [44.8]		
2L 1				3.9/57.8				
3L 1	6.5	36.9	62.5/60).8/16.4	[65.3]	51.4 /38.4/15.7 [46.4]		

Table 2. Localisation performance of attention layers. We evaluate the performance of Transformers on $\text{Test}_{7K}^{\text{Loc}}$ for different number of encoder/decoder layers in the training (different rows). We report the localisation accuracy for the encoder-decoder attention scores from every layer, as well as the average over layers, for both teacher forcing (TF) and greedy decoding (GD) modes.

recognition on trimmed videos by using our localised sign instances from the training set as labels for classification training. Similar to [2, 24, 27], we adopt top-1 and top-5 accuracy metrics reported with and without class-balancing.

We use the BSL-1K manually verified recognition test set with 2K samples [2], which we denote with $\text{Test}_{2K}^{\text{Rec}}$, and significantly extend it to 37K samples as $\text{Test}_{37K}^{\text{Rec}}$. We do this by collecting new annotations from human annotators using the VIA tool [18] with a verification task as in [2]. This extended test set reduces the bias towards signs with easily spotted mouthing cues (since we also include dictionary spottings [30]) and spans a larger fraction of the training vocabulary, i.e. 950 out of 1064 sign classes (vs 334 classes in the original benchmark $\text{Test}_{2K}^{\text{Rec}}$ of [2]).

4.2. Comparison of video features

We first conduct experiments to determine which I3D video features are best suited as input to the Transformer model as described in Sec. 3. In Tab. 1, we demonstrate the benefits of combining annotations from both mouthing (M) [2] and dictionary spottings (D) [31]. We show that our sign classification training using 678K automatic annotations obtains state-of-the-art performance on Test^{Rec}_{2K}, as well as our new and more challenging test set Test^{Rec}_{37K}. We therefore use this M+D model for the rest of our experiments. Note that all three models in Tab. 1 (M, D, M+D) are pretrained on Kinetics [12], followed by video pose distillation as described in [2]. We observed no improvements when initialising M+D training from M-only pretraining.

4.3. Mining training examples through attention

Next, we ablate different design choices for the Transformer model.

Which attention layer for sign-video alignment? Similarly to [20], we conduct an investigation into which decoder layer gives attention scores that are more useful for localising signs. We train three models, with 1, 2 and 3 encoder and decoder layers and report the localisation accuracy when using the attention from each layer separately, or an average of all layers. The results on Test^{Loc}_{7K} in Tab. 2 suggest that averaging the attention scores over all layers gives

the best localisation when using greedy auto-regressive decoding, while using the attention scores from the first decoder layer works best with teacher forcing. We note that this finding stands in contrast to those of [20] which concluded that the penultimate layer works better for word alignment in a machine translation task. We conjecture that the difference results from the different nature of the two domains, i.e., video versus text inputs. In terms of precision and recall, all three models perform similarly with rates at 37% and 16%, respectively. We continue with a 2-layer Transformer model for the rest of the experiments and given the observations in Tab. 2, we use the layer-averaged attention with greedy decoding and the first layer attention with teacher forcing.

Incorporating sparse annotations. As explained in Sec. 3, we make use of the available sparse annotations \mathcal{N} to restrict the training subtitles to those with at least 1 annotation. When removing this constraint, the model does not train as well, and reaches a recall of only 6.8% (vs 16.5%).

Here, we also report some of our findings by employing three additional strategies to improve the Transformer training using the sparse annotations \mathcal{N} . In all three cases, we observe no or minor gains (on Test $_{7K}^{\text{loc}}$), at the cost of a more complex method and the need for annotations. Therefore, we do not integrate them in our final model and provide detailed results in appendix (Sec. C.2).

Alignment loss on sparse annotations: We investigate whether the sparse annotations \mathcal{N} could be used for supervising the sign-video alignment explicitly (similar to [20] in NLP). To this end, we define an additional loss that operates on the encoder-decoder attention to enforce a high response whenever there is known location information. We achieve this via an additional L2 loss term between a 1D gaussian centered around the annotated time frame and the corresponding attention vector. While the localisation performance with teacher-forcing increases (58.7% vs 51.1%), it still remains lower compared to the corresponding greedy decoding result and we observe no significant gains for other metrics measured on the predictions.

Curriculum learning with sparse annotations: To provide warmup for the model training, we start by temporally trimmed video inputs around known sign locations \mathcal{N} . We gradually increase the number of annotations from 1 to 3, before we fully input the subtitle duration to the Transformer. We only observe minor improvements: 16.0% vs 15.8% recall with the 1-layer architecture.

Subtitle alignment through active signer detection and sparse annotations: To overcome the alignment noise present in the data, we apply an algorithm that combines a pose-based active signer detection [1] and the knowledge of sparse annotations \mathcal{N} . Specifically, we apply temporal shifts to subtitles such that their temporal midpoint aligns with the average time of any annotated signs they contain. We then apply affine transformations to the subtitles without annotations such that they fill the regions between those

Spotting mode	#subtitles unannot.			top-1 per-inst	1
$TF (\geq .2)$	114K	290K	97K	22.2	4.7
$\text{TF} (\geq .1)$	408K	1.7M	545K	37.3	13.4
$TF (\ge .05)$	457K	2.3M	754K	38.7	14.4
TF (\geq .05) (align. loss)	457K	2.3M	757K	38.8	14.6
BS (10 best)	109K	329K	166K	49.6	22.7
GD (no subtitle filtering)	480K	1.4M	910K	50.6	22.6
GD (align. loss)	53K	188K	108K	53.6	24.8
GD	53K	188K	107K	53.9	<u>24.7</u>

Table 3. Automatically annotating the training data: We show the yield obtained from various decoding strategies in terms of number of additional annotations (left). Training models only with these annotations, we evaluate the recognition accuracy on $\text{Test}_{37K}^{\text{Rec}}$. Greedy decoding (GD) obtains better results than teacher forcing (TF) even when not filtering the predictions against the ground-truth subtitles. Neither including 10 best predictions from beam search (BS) nor using the model trained with the alignment loss influences the recognition evaluation significantly.

with annotations, subject to the hard constraint that the expansions do not overlap periods of inactive signing. This approach increases the amount of training subtitles with annotations to 230K; however, training with this new set does not improve recall (15.4% vs 16.5% with 2-layers).

Which decoding mechanism? To form a new annotated set for sign recognition training, we apply the trained Transformer models on the whole 685K training video-subtitle pairs of the BSL-1K dataset. In Tab. 3 we summarise and compare the yield of new training samples mined with the different decoding strategies we discussed in Sec. 3. We report the number of previously unannotated subtitles, for which the attention mechanism is able to localise signs, to demonstrate the benefits of our approach. We also report the amount of new annotations for both the full 11K vocabulary and the 1064-subset which is used for the proxy recognition evaluation. We observe that a significant number of new automatic sign annotations are obtained with our approach.

To compare the different decoding strategies, we train recognition models on the resulting training sets containing the new annotations and evaluate them on the proxy sign recognition task. Note that for faster training, we learn a 4-layer MLP architecture on top of the pre-extracted I3D video features (architecture and optimisation details are given in the appendix, see Sec. D).

We observe that greedy decoding with the simple filtering mechanism (checking against ground truth) gives best downstream recognition performance on Test^{Rec}_{37K}. Teacher forcing, beam search and no filtering all yield larger but noisier training sets that result in lower performance. However, we note that the "no subtitle filtering" experiment assumes no access to ground-truth subtitles during annotation mining and uses all the predictions, while providing competitive recognition performance (50.6% vs 53.9%).

		per-in	stance	per-class		
Training	#ann.	top-1	top-5	top-1	top-5	
А	107K	$54.0^{\pm 0.08}$	$67.9^{\pm 0.10}$	$24.8^{\pm0.10}$	$35.5^{\pm0.20}$	
M [2]† M+A	169K 276K	${}^{40.8^{\pm0.17}}_{58.5^{\pm0.17}}$	${}^{62.2^{\pm 0.07}}_{75.5^{\pm 0.02}}$	$21.7^{\pm 0.19}_{$	$\begin{array}{c} 38.5^{\pm 0.29} \\ 45.9^{\pm 0.26} \end{array}$	
D [31]† D+A	510K 276K	${}^{62.1^{\pm 0.24}}_{64.2^{\pm 0.08}}$	$\begin{array}{c} 80.8^{\pm0.10} \\ 81.7^{\pm0.07} \end{array}$	$\begin{array}{c} 35.1^{\pm 0.38} \\ 36.0^{\pm 0.26} \end{array}$	${}^{54.3^{\pm 0.11}}_{54.0^{\pm 0.32}}$	
M+D M+D+A	678K 786K	$\begin{array}{c} 63.5^{\pm 0.28} \\ \textbf{65.0}^{\pm 0.14} \end{array}$	$\begin{array}{c} 82.1^{\pm 0.04} \\ \textbf{82.6}^{\pm 0.02} \end{array}$	$37.2^{\pm 0.12}$ $37.9^{\pm 0.07}$	$\begin{array}{c} \textbf{56.4}^{\pm 0.17} \\ \textbf{56.3}^{\pm 0.02} \end{array}$	

Table 4. **Sign recognition on BSL-1K Test**^{Rec}_{37K}: We evaluate our 4-layer MLP classification models trained on video feature inputs for 1064-sign recognition for various training label sets: mouthing (M), dictionary (D), and our proposed attention (A) spottings. We obtain state-of-the-art results, by consistently improving over previous works when including our attention localisations. †The results are obtained from our MLP trained with the annotations from [2] and our application of [31].

4.4. Comparison with other automatic annotations

In this section, we train for sign recognition on BSL-1K [2] on various label sets, comparing different automatic annotation methods and showing that our new sign instances are complementary when added to training data, achieving state of the art. As in the previous experiments, we use the MLP architecture on frozen I3D features to compare the different annotation sets. This time we perform 3 trainings per model with different random seeds and report the average and standard deviation.

Tab. 4 summarises the results on $\text{Test}_{37K}^{\text{Rec}}$. We first note that the MLP performance of M+D annotations matches and slightly outperforms that of I3D from Tab. 1 (63.5% vs 62.3%), validating the suitability of MLP for efficiently comparing annotation set quality. When compared to the visual keyword spotting through mouthing (M) [2], our automatic attention localisations (A) show significant improvements. Furthermore, we observe consistent improvements when combining our new annotations with either the mouthing (M+A) or dictionary (D+A) annotations. Combining all available annotations (M+D+A), we achieve state-of-the-art performance (65%) outperforming previous work of [2] (M: 40.8%), as well as a new much stronger baseline (D: 62.1%) that we establish in this work, which uses the new annotations obtained using sign language dictionaries for sign spotting [31]. Our final recognition model can be interpreted as distilling information from multiple sources (mouthing, dictionary, attention), each of which has access to a large training set.

We also evaluate the performance of our MLP trained on M+D+A annotations on the BSL-1K sign spotting benchmark proposed by [2], following their protocol, and achieve a score of 0.174 mAP, outperforming the previous state-of-the-art performance of 0.170 mAP [31] and 0.159 mAP [2].

4.5. Qualitative analysis

We demonstrate the potential of our Transformer model to localise sign instances through its attention mechanism.

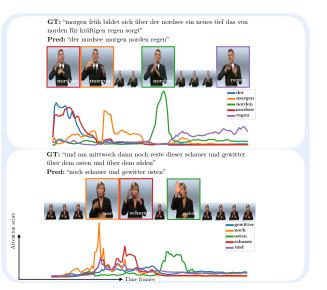


Figure 3. **Qualitative analysis on the RWTH-PHOENIX:** We show example sign localisation results on the test set of RWTH-PHOENIX 2014T. For each video clip, we show the ground-truth sentence as well as the predicted words from the Transformer model of [11] which overlap with the target sentence. We plot attention scores over time frames for these predicted words and show the frame index at which the corresponding attention vector is maximised for a subset of the correctly predicted words.

Fig. 4 shows qualitative examples of localising multiple signs, by plotting attention scores over video time frames for predicted words that occur in corresponding subtitles of the BSL-1K test set ($\text{Test}_{7K}^{\text{Loc}}$). We observe close alignment with the automatic annotations \mathcal{N} . One potential limitation of this approach for localisation is that the attention vector does not peak only at the corresponding sign location, but also on other signs suggesting that the predictions use context (e.g., "smell" and "sweet" in Fig. 4, top-left).

We also investigate whether this localisation ability extends to other datasets. In particular, we reproduce the translation method of Camgöz et al. [11] on RWTH-PHOENIX 2014T [9] and similarly to [9], we visualise the attention score plots for predicted words in Fig. 3. We are unable to compute the localisation accuracy as sign annotation times are not available for RWTH-PHOENIX 2014T; however, we observe correct signs when indexing the frame at which the corresponding attention vector is maximised. This suggests that alignment emerges from the attention mechanism also for a full translation system.

4.6. Discussion

From our investigations in this work, we believe there are important and challenging problems to be solved before achieving large-vocabulary sign language *translation* from videos to spoken language. First, significantly expanding the coverage of the *vocabulary* of both languages is necessary, and the current state of the art only covers about 3K

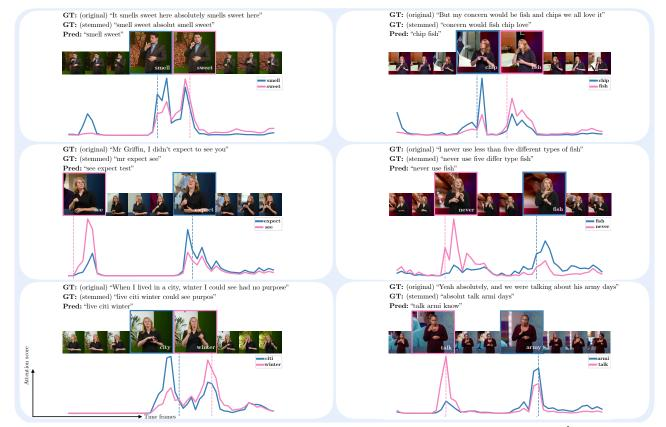


Figure 4. Qualitative analysis on BSL-1K: We show example sign localisation results on the BSL-1K test set $(\text{Test}_{7K}^{\text{Loc}})$. For each video clip, we show the original subtitle, the ground-truth stemmed and filtered to 11K vocabulary version, and the prediction of our Transformer model. We plot attention scores over time frames for the predicted words which overlap with the subtitle and for which we have annotated sign times in \mathcal{N} (shown by vertical dashed lines). We highlight the frame at which the corresponding attention vector is maximised.

spoken language and 1K sign language vocabularies [11]. In preliminary experiments, we found that a direct application of [11] to translation on the significantly broader vocabulary of 40K contained within the subtitles of BSL-1K failed to converge to meaningful results (for more details see appendix, Sec. C.1). In this work, we have extended to an 11K spoken language vocabulary, but the NLP literature typically works with much larger vocabularies (e.g. a few hundred thousand words [16]). Our attempts to move to 40K words did not obtain sufficient-quality results. Second, the *alignment* between text and video is far from perfect in large-scale sign language datasets which inserts significant amount of noise in training. Our automatic alignment attempts in this work did not obtain improvements. Relying on sparse annotations for approximate alignments limits the amount of data. Third, most of the works, including ours, focus on *interpreted* data, which has certain biases. In fact, the act of interpreting can cause a simplification in signing style and vocabulary, and even lead to a reduction in speed for comprehension [5]. Datasets of native signers should be built to train strong, robust models that generalise at scale and in the wild. Given these observations, we believe that future work that specifically targets translation systems will

benefit from addressing these challenges. We refer to the appendix (Sec. A) for a discussion of broader impact.

5. Conclusions

We have presented an approach to localise signs in continuous sign language videos with weakly-supervised subtitles by leveraging the attention mechanism of a Transformer model trained on a video-to-text sequence prediction task. We find that state-of-the-art translation models have very low recall on a large-vocabulary dataset, but a satisfactory localisation accuracy through attention that allows us to annotate sign timings. We automatically annotate hundreds of thousands of new signing instances through our learned attention and validate their quality by using them to train a sign language recognition model that surpasses the state of the art on the BSL-1K benchmark as well as a more robust sign language benchmark which is 18 times larger. Future work can leverage our automatic annotations and recognition model for large-vocabulary sign language translation. Acknowledgements. This work was supported by EP-SRC grant ExTol and a Royal Society Research Professorship. We thank Cihan Camgöz, Himel Chowdhury and Abhishek Dutta for their help.

References

- S. Albanie, G. Varol, L. Momeni, T. Afouras, A. Brown, C. Zhang, E. Coto, N. C. Camgöz, B. Saunders, A. Dutta, N. Fox, R. Bowden, B. Woll, and A. Zisserman. SeeHear: Signer diarisation and a new dataset. In *ICASSP*, 2021. 2, 3, 6
- [2] S. Albanie, G. Varol, L. Momeni, T. Afouras, J. S. Chung, N. Fox, and A. Zisserman. BSL-1K: Scaling up coarticulated sign language recognition using mouthing cues. In ECCV, 2020. 1, 2, 3, 4, 5, 7
- [3] R. Arandjelovic and A. Zisserman. Objects that sound. In ECCV, 2017. 3
- [4] D. Bahdanau, K. Cho, and Y. Bengio. Neural machine translation by jointly learning to align and translate. In *ICLR*, 2015. 3
- [5] D. Bragg, O. Koller, M. Bellard, L. Berke, P. Boudreault, A. Braffort, N. Caselli, M. Huenerfauth, H. Kacorri, T. Verhoef, C. Vogler, and M. Ringel Morris. Sign language recognition, generation, and translation: An interdisciplinary perspective. In ACM SIGACCESS, 2019. 1, 2, 8
- [6] D. Brentari. Effects of language modality on word segmentation: An experimental study of phonological factors in a sign language. *Papers in laboratory phonology, vol.8*, pages 155–164, 2009. 2
- [7] H. Bull, M. Gouiffès, and A. Braffort. Automatic segmentation of sign language into subtitle-units. In ECCVW, Sign Language Recognition, Translation and Production (SLRTP), 2020. 2
- [8] N. C. Camgoz, S. Hadfield, O. Koller, and R. Bowden. Subunets: End-to-end hand shape and continuous sign language recognition. In *ICCV*, 2017. 2
- [9] N. C. Camgoz, S. Hadfield, O. Koller, H. Ney, and R. Bowden. Neural sign language translation. In *CVPR*, 2018. 1, 2, 4, 7
- [10] N. C. Camgoz, O. Koller, S. Hadfield, and R. Bowden. Multi-channel transformers for multi-articulatory sign language translation. In *ECCVW*, 2020. 2
- [11] N. C. Camgoz, O. Koller, S. Hadfield, and R. Bowden. Sign language transformers: Joint end-to-end sign language recognition and translation. In *CVPR*, 2020. 2, 7, 8
- [12] J. Carreira and A. Zisserman. Quo vadis, action recognition? a new model and the kinetics dataset. In *CVPR*, 2017. 2, 4, 5
- [13] J. Chen, X. Chen, L. Ma, Z. Jie, and T.-S. Chua. Temporally grounding natural sentence in video. In *EMNLP*, 2018. 3
- [14] K. L. Cheng, Z. Yang, Q. Chen, and Y.-W. Tai. Fully convolutional networks for continuous sign language recognition. In ECCV, 2020. 2
- [15] A. Coucke, M. Chlieh, T. Gisselbrecht, D. Leroy, M. Poumeyrol, and T. Lavril. Efficient keyword spotting using dilated convolutions and gating. In *ICASSP*, 2019. 1
- [16] Z. Dai, Z. Yang, Y. Yang, J. Carbonell, Q. V. Le, and R. Salakhutdinov. Transformer-XL: Attentive language models beyond a fixed-length context. In ACL, 2019. 8
- [17] C. Deng, Q. Wu, Q. Wu, F. Hu, F. Lyu, and M. Tan. Visual grounding via accumulated attention. In CVPR, 2018. 3
- [18] A. Dutta and A. Zisserman. The via annotation software for images, audio and video. In ACMMM, 2019. 5
- [19] H. Fillbrandt, S. Akyol, and K.-F. Kraiss. Extraction of 3D hand shape and posture from image sequences for sign language recognition. In SOI, 2003. 2

- [20] S. Garg, S. Peitz, U. Nallasamy, and M. Paulik. Jointly learning to align and translate with transformer models. In *EMNLP*, 2019. 3, 5, 6
- [21] A. Graves, S. Fernández, F. Gomez, and J. Schmidhuber. Connectionist temporal classification: labelling unsegmented sequence data with recurrent neural networks. In *ICML*, 2006. 2
- [22] D. Harwath, A. Recasens, D. Surís, G. Chuang, A. Torralba, and J. Glass. Jointly discovering visual objects and spoken words from raw sensory input. In *ECCV*, 2018. 3
- [23] J. Huang, W. Zhou, Q. Zhang, H. Li, and W. Li. Video-based sign language recognition without temporal segmentation. In *AAAI*, 2018. 1
- [24] H. R. V. Joze and O. Koller. MS-ASL: A large-scale data set and benchmark for understanding American Sign Language. In *BMVC*, 2019. 2, 5
- [25] S.-K. Ko, C. J. Kim, H. Jung, and C. Cho. Neural sign language translation based on human keypoint estimation. *Appl. Sci.*, 2019. 2
- [26] O. Koller, J. Forster, and H. Ney. Continuous sign language recognition: Towards large vocabulary statistical recognition systems handling multiple signers. *Computer Vision and Image Understanding*, 141:108–125, 2015. 1, 2
- [27] D. Li, C. R. Opazo, X. Yu, and H. Li. Word-level deep sign language recognition from video: A new large-scale dataset and methods comparison. In WACV, 2019. 2, 5
- [28] D. Li, X. Yu, C. Xu, L. Petersson, and H. Li. Transferring cross-domain knowledge for video sign language recognition. In *CVPR*, 2020. 2
- [29] M. Liu, X. Wang, L. Nie, X. He, B. Chen, and T.-S. Chua. Attentive moment retrieval in videos. In ACM SIGIR, 2018.
- [30] L. Momeni, T. Afouras, T. Stafylakis, S. Albanie, and A. Zisserman. Seeing wake words: Audio-visual keyword spotting. In *BMVC*, 2020. 1, 2, 3, 5
- [31] L. Momeni, G. Varol, S. Albanie, T. Afouras, and A. Zisserman. Watch, read and lookup: learning to spot signs from multiple supervisors. In ACCV, 2020. 2, 3, 4, 5, 7
- [32] E. Ong, H. Cooper, N. Pugeault, and R. Bowden. Sign language recognition using sequential pattern trees. In *CVPR*, 2012. 2
- [33] T. Pfister, J. Charles, and A. Zisserman. Domain-adaptive discriminative one-shot learning of gestures. In *ECCV*, 2014.
- [34] J. Rodolitz, E. Gambill, B. Willis, C. Vogler, and R. Kushalnagar. Accessibility of voice-activated agents for people who are deaf or hard of hearing. *The Journal On Technology and Persons with Disabilities*, 2019. 1
- [35] A. Schembri, J. Fenlon, R. Rentelis, and K. Cormier. British Sign Language Corpus Project: A corpus of digital video data and annotations of British Sign Language 2008-2017 (Third Edition), 2017. 2
- [36] A. Schembri, J. Fenlon, R. Rentelis, S. Reynolds, and K. Cormier. Building the british sign language corpus. *Language Documentation & Conservation*, 7:136–154, 2013. 1
- [37] A. Senocak, T.-H. Oh, J. Kim, M.-H. Yang, and I. S. Kweon. Learning to localize sound source in visual scenes. In *CVPR*, 2018. 3
- [38] C. Shan, J. Zhang, Y. Wang, and L. Xie. Attentionbased end-to-end models for small-footprint keyword spotting. arXiv preprint arXiv:1803.10916, 2018. 3
- [39] Z. Shou, D. Wang, and S.-F. Chang. Temporal action local-

ization in untrimmed videos via multi-stage CNNs. In *CVPR*, 2016. 1

- [40] T. Stafylakis and G. Tzimiropoulos. Combining residual networks with lstms for lipreading. In *INTERSPEECH*, 2017.
- [41] T. Stafylakis and G. Tzimiropoulos. Zero-shot keyword spotting for visual speech recognition in-the-wild. In ECCV, 2018. 2, 3
- [42] T. E. Starner. Visual recognition of American Sign Language using hidden Markov models. Technical report, Massachusetts Inst Of Tech Cambridge Dept Of Brain And Cognitive Sciences, 1995. 2
- [43] R. Sutton-Spence and B. Woll. *The Linguistics of British Sign Language: An Introduction*. Cambridge University Press, 1999. 1, 2
- [44] S. Tamura and S. Kawasaki. Recognition of sign language motion images. *Pattern Recognition*, 21(4):343–353, 1988.
 2
- [45] A. Vaswani, N. Shazeer, N. Parmar, J. Uszkoreit, L. Jones, A. N. Gomez, Ł. Kaiser, and I. Polosukhin. Attention is all

you need. In NeurIPS, 2017. 1, 2, 3, 4

- [46] C. Vogler and D. Metaxas. A framework for recognizing the simultaneous aspects of American Sign Language. *Computer Vision and Image Understanding*, 81(3):358–384, 2001. 2
- [47] R. J. Williams and D. Zipser. A learning algorithm for continually running fully recurrent neural networks. *Neural computation*, 1(2):270–280, 1989. 4
- [48] H. Xu, K. He, B. A. Plummer, L. Sigal, S. Sclaroff, and K. Saenko. Multilevel language and vision integration for text-to-clip retrieval. In AAAI, 2019. 3
- [49] L. Yu, Z. Lin, X. Shen, J. Yang, X. Lu, M. Bansal, and T. L. Berg. Mattnet: Modular attention network for referring expression comprehension. In *CVPR*, 2018. 3
- [50] Y. Yuan, T. Mei, and W. Zhu. To find where you talk: Temporal sentence localization in video with attention based location regression. In AAAI, 2019. 3
- [51] H. Zhao, A. Torralba, L. Torresani, and Z. Yan. Hacs: Human action clips and segments dataset for recognition and temporal localization. In *ICCV*, 2019. 1