This CVPR 2021 paper is the Open Access version, provided by the Computer Vision Foundation. Except for this watermark, it is identical to the accepted version; the final published version of the proceedings is available on IEEE Xplore.

Learning a Self-Expressive Network for Subspace Clustering

Shangzhi Zhang[†], Chong You[‡], René Vidal[§] and Chun-Guang Li[†] [†] School of Artificial Intelligence, Beijing University of Posts and Telecommunications [‡] Department of EECS, University of California, Berkeley, CA [§] Mathematical Institute for Data Science, Johns Hopkins University, Baltimore, MD

Abstract

State-of-the-art subspace clustering methods are based on the self-expressive model, which represents each data point as a linear combination of other data points. However, such methods are designed for a finite sample dataset and lack the ability to generalize to out-of-sample data. Moreover, since the number of self-expressive coefficients grows quadratically with the number of data points, their ability to handle large-scale datasets is often limited. In this paper, we propose a novel framework for subspace clustering, termed Self-Expressive Network (SENet), which employs a properly designed neural network to learn a selfexpressive representation of the data. We show that our SENet can not only learn the self-expressive coefficients with desired properties on the training data, but also handle out-of-sample data. Besides, we show that SENet can also be leveraged to perform subspace clustering on largescale datasets. Extensive experiments conducted on synthetic data and real world benchmark data validate the effectiveness of the proposed method. In particular, SENet yields highly competitive performance on MNIST, Fashion MNIST and Extended MNIST and state-of-the-art performance on CIFAR-10.

1. Introduction

With technological advances in data acquisition, storage and processing, there is a surge in the availability of *largescale* databases in computer vision. While the development of modern machine learning techniques, such as deep learning, has led to great success in analyzing big data, such methods require a large amount of annotated data which is often costly to obtain. Extracting patterns and clusters from *unlabeled* big data has become an important open problem.

We consider the problem of clustering large-scale unlabeled data under the assumption that each cluster is approximated by a low-dimensional subspace of the highdimensional ambient space, a.k.a. *subspace clustering* [62, 63]. This problem has wide applications in image clustering [23, 17], motion segmentation [12, 9], hybrid system identification [61, 5], cancer subtype clustering [44, 32], hyperspectral image segmentation [86] and so on.

Self-expressive model [16] is one of the most popular and successful methods for subspace clustering. Given a data matrix $X = [x_1, \dots, x_N] \in \mathbb{R}^{D \times N}$ whose columns are drawn from a union of *n* subspaces, the self-expressive model expresses each data point $x_j \in \mathbb{R}^D$ as a linear combination of other data points, i.e.,

$$\boldsymbol{x}_j = \sum_{i \neq j} c_{ij} \boldsymbol{x}_i, \tag{1}$$

where $\{c_{ij}\}_{i\neq j}$ are self-expressive coefficients. A remarkable property of the self-expressive model is that solutions to (1) that minimize certain regularization function on the coefficients have the *subspace-preserving property*, i.e., nonzero coefficients c_{ij} occur only between x_i and x_j lying in the same subspace [16, 17, 37, 41, 56, 68, 83, 79, 76, 40]. Consequently, correct clustering can be obtained by defining an affinity between any pair of data points x_i and x_j as, e.g., $|c_{ij}| + |c_{ji}|$, and applying spectral clustering to the affinity. Recent developments further extend the applicability of self-expressive models to the case where the data are corrupted by noise [66, 57, 67] and outliers [56, 82], are imbalanced over classes [77], or possess missing entries [59].

Despite its great empirical performance and broad theoretical guarantees for correctness, the self-expressive model suffers from the limitation that it requires solving for a selfexpressive matrix of size $N \times N$, which is computationally prohibitive for large-scale data. Although scalable subspace clustering methods based on subsampling [51], sketching [58] or learning a compact dictionary [3, 54] already exist, they do not have broad theoretical guarantees for correctness and sacrifice accuracy for scalability. In addition, the self-expressive coefficients computed for a set of data cannot be used to produce self-expressive coefficients for previously unseen data, posing challenges for learning in an online setting and for out-of-sample data.

In this work, we introduce the *self-expressive network* (*SENet*) to learn a self-expressive model for subspace clus-

tering, which can be leveraged to handle out-of-sample data and large-scale data. Our method is based on learning a function $f(\boldsymbol{x}_i, \boldsymbol{x}_j; \Theta) : \mathbb{R}^D \times \mathbb{R}^D \to \mathbb{R}$, implemented as a neural network with parameters Θ , that is designed to satisfy the self-expressive model

$$\boldsymbol{x}_{j} = \sum_{i \neq j} f(\boldsymbol{x}_{i}, \boldsymbol{x}_{j}; \Theta) \cdot \boldsymbol{x}_{i}.$$
 (2)

In principle, the number of network parameters does not need to scale with the number of points in the dataset, hence SENet can effectively handle large scale data. Moreover, an SENet trained on a certain dataset can be used to produce self-expressive coefficients for another dataset drawn from the same data distribution, therefore the method can handle out-of-sample data effectively. We present a network architecture for $f(x_i, x_j; \Theta)$ as well as a training algorithm that allow us to learn self-expressive coefficients with desired subspace-preserving properties. Our experiments showcase the effectiveness of our method as summarized below:

- We show that the self-expressive coefficients computed by a trained SENet closely approximate those computed by solving for them directly without the network. This illustrates the ability of SENet to approximate the desired self-expressive coefficients.
- 2. We show that a SENet trained on (part of) the training set of MNIST and Fashion MNIST can be used to produce self-expressive coefficients on the test set that give a good clustering performance. This illustrates the ability of SENet to handle out-of-sample data.
- 3. We show that SENet can be used to cluster datasets containing 70,000+ data poins, such as MNIST, Fashion MNIST and Extended MNIST, very efficiently, achieving a performance that closely matches (for MNIST, Fashion MNIST and Extended MNIST) or surpasses (for CIFAR-10) the state of the art.

2. Related Work

Deep Clustering. Our work is fundamentally different from many existing studies on jointly training a deep neural network and learning self-expressive coefficients [50, 24, 49, 90, 74, 89, 88] for subspace clustering. In such methods, deep networks are used to extract features (so that they lie in linear subspaces) from input data (which may not lie in linear subspaces), and self-expressive model is applied in the feature space [21, 1]. In contrast, our work assumes that the input data already lie in linear subspaces, and focuses on computing the self-expressive coefficients. Our work also shares similarities with SpectralNet [53], which learns a neural network to produce a latent embedding by optimizing a spectral clustering objective on an affinity graph. Such a method does not have a low-dimensional modeling

for data therefore is different from ours.¹

Self-expressive Models. Many works have explored different choices of regularization on the self-expressive coefficients for subspace clustering. For instance, ℓ_1 regularization is used in sparse subspace clustering [16, 17], for which the optimal solution is subspace-preserving when the subspaces are independent, disjoint, intersecting or even affine [17, 56, 66, 67, 83, 33, 80, 52]; nuclear norm and ℓ_2 norm regularization are used in low-rank [37, 18] and least squares subspace clustering [41], respectively, for which the optimal solution is subspace-preserving when the subspaces are independent; mixing ℓ_1 norm with either ℓ_2 or nuclear norm regularization are used in [79] and [68], respectively, to improve connectivity of affinity graph while maintain broad theoretical guarantees for subspace-preserving property. In addition, there are works on noise modeling [30, 36, 22] and feature learning [38, 47, 48, 24, 90, 88, 84] for self-expressive models.

Scalable Subspace Clustering. Due to its importance in practical applications, large scale subspace clustering has drawn a lot of research attentions. An early work [51] presented a subsampling based approach in which a random subset of data is sampled and clustered, then the rest of the data are classified with sparse representation based classification [69]. Following this work, several methods adopt a two-step approach for computing self-expressive coefficients: 1) construct a dictionary, either generated in random [58] or learned/selected from data [54, 3, 77, 4, 2, 43], and 2) express each data point as a linear combinations of the atoms in the dictionary. In particular, motivated by the development of learned optimization solvers such as LISTA [20] and ISTA-Net [87] for solving sparse optimization problems, [34, 35] presented a framework where one jointly solves for the self-expressive coefficients and trains a neural network to approximate self-expressive coefficients with a dictionary in the first step, so that the computation of self-expressive coefficients in the second step can be carried out efficiently. In principle, the clustering performance of such a two-step approach increases with the size of the dictionary. However, the output dimension hence the scale of the optimization problem in [34, 35] increases at least quadratically with the size of the dictionary, therefore using a sufficiently large dictionary may be impossible.

Another group of methods achieve efficient computation by decomposing a large-scale optimization problem into a sequence of small scale problems, by either a greedy approach [81, 13], active support method [79], or dropout strategy [10]. These methods enjoy broad theoretical guar-

¹When finalizing the submission, we became aware of a work-inprogress report [7] that presents a similar idea as ours. While [7] uses ℓ_2 regularization and imposes symmetry on self-expressive coefficients, our model uses a general elastic net regularization and does not impose symmetry constraint, therefore has a better capability of obtaining subspacepreserving properties.

antees for correctness and have superior empirical performance. Nonetheless, they have quadratic time and memory requirement, therefore cannot handle very large scale data. Self-attention Models. The self-attention mechanism used in Graph Attention Networks (GAT) [60], Transformer [27], Non-local Neural Networks [65], etc., shares similar idea with the self-expressive models. In these works, the (output) features of one data point are computed as a linear combination of (input) features of all data points. Similar to SENet, the coefficients in the linear combination are computed with a neural network. However, unlike the selfexpressive models, which use the distance between the input features and output features to define a training loss in an unsupervised manner, the self-attention methods impose a supervised learning loss on the output features. This leads to a difference in the design of the network architecture, as we explain in the next section.

3. Self-Expressive Network

3.1. Model

Let $X = [x_1, \dots, x_N] \in \mathbb{R}^{D \times N}$ be a data matrix whose columns lie in a union of low-dimensional linear subspaces of \mathbb{R}^D . Self-expressive methods for subspace clustering are based on solving for every $j \in \{1, \dots, N\}$ an optimization problem of the form

$$\min_{\{c_{ij}\}_{i\neq j}} \frac{\gamma}{2} \| \boldsymbol{x}_j - \sum_{i\neq j} c_{ij} \boldsymbol{x}_i \|_2^2 + \sum_{i\neq j} r(c_{ij}), \qquad (3)$$

where $r(\cdot) : \mathbb{R} \to \mathbb{R}_+$ is a regularization function and $\gamma > 0$ is a balancing parameter. The idea is that any column x_j can be expressed as a linear combination of other columns of X that are *from the same subspace as* x_j . Such a linear combination is known as *subspace-preserving*, and it can be recovered by solving (3) with certain choices of regularization $r(\cdot)$. Aggregating the solutions to (3) for all columns of X yields a self-expressive coefficient matrix $C \in \mathbb{R}^{N \times N}$ with the *i*, *j*-th entry given by c_{ij} . When C is subspace-preserving, spectral clustering [64] on an affinity given by, e.g., $|C| + |C^{\top}|$, produces correct clustering of the data matrix X.

We present a method that is based on solving the following optimization problem in lieu of (3):

$$\min_{\Theta} \frac{\gamma}{2} \| \boldsymbol{x}_j - \sum_{i \neq j} f(\boldsymbol{x}_i, \boldsymbol{x}_j; \Theta) \boldsymbol{x}_i \|_2^2 + \sum_{i \neq j} r(f(\boldsymbol{x}_i, \boldsymbol{x}_j; \Theta)),$$
(4)

where $f(\boldsymbol{x}_i, \boldsymbol{x}_j; \Theta) : \mathbb{R}^D \times \mathbb{R}^D \to \mathbb{R}$ is a function parameterized by Θ . There are two benefits of using the model in (4) over the model in (3).

First, the number of parameters in (3) (collectively for all $j \in \{1, ..., N\}$) is quadratic with the number of data points

N, which limits its applicability to large scale datasets since an N-by-N matrix may not fit into memory. In contrast, the number of parameters in (4) needs not be related to the number of data points, and can be determined flexibly based on the availability of the memory. In principle, the model in (4) may be used to compute self-expressive coefficients for datasets of arbitrary size.

Second, self-expressive coefficients computed from (3) for a particular dataset cannot be used for another dataset that is drawn from the same distribution. This implies that the model in (3) cannot be used to handle out-of-sample data, for which self-expressive coefficients need to be computed from scratch. In contrast, a self-expressive function in (4) once learned on a particular dataset can be used to generate self-expressive coefficients for out-of-sample data. By our design of the network architecture for $f(\cdot, \cdot; \Theta)$ as we discuss in Subsection 3.2, the calculation on out-of-sample data can be carried out very efficiently.

Choice of Regularization $r(\cdot)$. It is known that sparsity regularization in self-expressive models enforces subspacepreserving properties under broadest conditions [16, 17, 56, 83, 67, 59, 33, 80]. For example, the work [56, 67] showed that with ℓ_1 regularization on the coefficients, the model in (3) produces subspace-preserving solutions even when the subspaces intersect, provided that the subspaces are sufficiently separated and points in each subspace are welldistributed. On the other hand, sparsity regularization produces solutions that have too many false negatives, i.e., the self-expressive coefficient c_{ij} can often be zero even when x_i and x_j are from the same subspace. This may lead to a poorly connected affinity graph that results in oversegmentation. Hence, the work [79] advocated using elastic net regularization, which is given by a weighted sum of ℓ_1 and ℓ_2^2 regularization with a balancing parameter $\lambda \in [0, 1]$:

$$r(\cdot) = \lambda |\cdot| + \frac{1-\lambda}{2} (\cdot)^2.$$
(5)

This regularizer provably produces subspace-preserving solutions under similar conditions as for the ℓ_1 regularizer, and at the same time produces a denser coefficient matrix, hence an improved clustering performance. Therefore, we adopt elastic net regularization for our model in (4).

3.2. Network Instantiation

Inspired by recent advances in deep learning, we implement the self-expressive function $f(\cdot, \cdot; \Theta)$ in our model (4) via a deep neural network with training parameters Θ . We refer to the network as *Self-Expressive Network* (SENet).

Specifically, we propose the following network formulation for SENet:

$$f(\boldsymbol{x}_i, \boldsymbol{x}_j; \Theta) = \alpha \mathcal{T}_b(\boldsymbol{u}_j^\top \boldsymbol{v}_i), \tag{6}$$

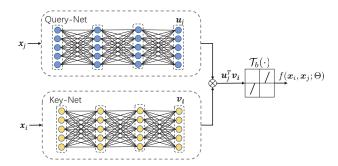


Figure 1. Architecture of Our SENet

where

$$\boldsymbol{u}_j := \boldsymbol{u}(\boldsymbol{x}_j; \boldsymbol{\Theta}_u) \in I\!\!R^p, \tag{7}$$

$$\boldsymbol{v}_i := \boldsymbol{v}(\boldsymbol{x}_i; \Theta_v) \in I\!\!R^p. \tag{8}$$

In above, $\boldsymbol{u}(\cdot; \Theta_u)$ and $\boldsymbol{v}(\cdot; \Theta_v)$, referred to as query and key networks, are two multilayer preceptrons (MLPs) that perform mappings $\mathbb{R}^D \mapsto \mathbb{R}^p$ with learnable parameters Θ_u and Θ_v , respectively, where p is a model parameter. $\mathcal{T}_b(\cdot)$ is a learnable soft thresholding operator defined as

$$\mathcal{T}_b(t) := \operatorname{sgn}(t) \max(0, |t| - b), \tag{9}$$

where b is a learnable parameter and $\alpha > 0$ is a fixed numerical constant. For clarity, we use $\Theta := \{\Theta_u, \Theta_v, b\}$ to denote all the trainable parameters in SENet, and illustrate the architecture of the neural network $f(\mathbf{x}_i, \mathbf{x}_j; \Theta)$ in Fig. 1.

By the design of network architecture in (6), the selfexpressive coefficient for a pair of data points (x_j, x_i) is computed by learning a pair of representations u_j and v_i , respectively, and taking the inner product of u_j and v_i before applying a soft-thresholding. We empirically find (see Sec. 4.1) that such a network can produce selfexpressive coefficients that well approximate the solution to (3), which justifies its ability in obtaining the desired subspace-preserving and denser connection properties.²

An important benefit of the design in (6) is that the computation of the self-expressive coefficient matrix for a given data matrix X can be made very efficient. In particular, instead of evaluating $f(x_i, x_j; \Theta)$ for all possible (i.e., N^2 number of) pairs of (x_j, x_i) , one may evaluate $u(\cdot, \Theta_u)$ and $v(\cdot, \Theta_v)$ separately for all columns of X, which can be parallelized. After that, the coefficient matrix can be obtained by computing inner product between pairs of (u_j, v_i) , which again can be parallelized and computed very efficiently. Such a property also allows us to train the network efficiently as we explain in the next subsection.

Comparison to Self-attention Models. The network architecture in (6) bears a close resemblance to the *selfattention* model in Transformer [27], Non-Local Neural Networks [65], and Graph Attention Networks [60], etc., which also aim to compute self-expressive coefficients for a set of signal (e.g., sequence, image, video, nodes on graph) representations. However, we note that our choice of architecture in (6) has several favorable properties over the self-attention models.

- The functions u(·) and v(·) in self-attention models are linear maps, while we use MLPs for our SENet. This design is to increase the expressive power of SENet to gain universal approximation ability so that it can easily approach the optimal solution for the convex formulation in (3) and hence enjoy subspace-preserving property.
- The self-attention model usually adopts a normalization factor such that each self-expression is given by a *convex* combination. Such a requirement is, however, too restrictive for our purpose: for sample points that lie in a vertex of the convex hull of sample points in one of the subspaces, they cannot be expressed as a convex combination of other points. In such cases, self-attention models cannot produce subspace-preserving solutions.
- We adopt a soft-thresholding operator at the output of SENet, borrowed from learned sparse optimization networks such as LISTA [20] and ISTA-Net [87], to enforce sparsity of the output. This is to account for the fact that the solution to the model in (4) with the elastic net regularization in (5) is expected to be sparse (due to the ℓ_1 norm inside).

3.3. Training

We train SENet in (6) via solving the following optimization problem:

$$\min_{\Theta} \mathcal{L}(X; \Theta) := \sum_{j=1}^{N} \ell(\boldsymbol{x}_j, X; \Theta), \quad (10)$$

where $\ell(\boldsymbol{x}_{j}, X; \Theta)$ is the objective function in (4), i.e.,

$$\ell(\boldsymbol{x}_{j}, X; \Theta) := \frac{\gamma}{2} \|\boldsymbol{x}_{j} - \sum_{i \neq j} f(\boldsymbol{x}_{i}, \boldsymbol{x}_{j}; \Theta) \boldsymbol{x}_{i}\|_{2}^{2} + \sum_{i \neq j} r(f(\boldsymbol{x}_{i}, \boldsymbol{x}_{j}; \Theta)).$$
(11)

Then, the network parameters Θ can be learned by Stochastic Gradient Descent (SGD). We summarize the algorithm (assuming that batch size is 1 for simplicity) in Algorithm 1.

Since the loss $\ell(x_j, X; \Theta)$ depends on the entire data X (for any fixed x_j), the memory requirement for Algorithm 1 scales linearly with the number of data points. This restricts the ability of the algorithm to handle very large scale data. Next, we present a two-pass algorithm that is equivalent to Algorithm 1 but with constant memory complexity.

Two-pass SGD Algorithm. To derive our algorithm, we

²An analysis of its approximation power is left as future work.

Algorithm 1 A Naive SGD Algorithm for Training SENet

- 1: Input: Dataset $X \in \mathbb{R}^{D \times N}$, model parameters $\gamma > 0$ and $\lambda \in [0, 1]$, number of iterations T, learning rate η
- 2: Initialization: Random initialize SENet parameters Θ
- 3: for each $t \in \{1, \dots, T\}$ do
- 4: Sample a data point x_j from X
- 5: # Forward propagation to compute loss
- 6: Compute $\boldsymbol{u}_j \doteq \boldsymbol{u}(\boldsymbol{x}_j, \Theta_u)$
- 7: Load data X and compute $V \doteq [v_1, \dots, v_N]$, where $v_i \doteq v(x_i, \Theta_v)$
- 8: Compute $f(X, \boldsymbol{x}_j; \Theta) \doteq \alpha \mathcal{T}_b(V^\top \boldsymbol{u}_j)$
- 9: Compute $\ell(\boldsymbol{x}_j, X; \Theta)$ from $f(X, \boldsymbol{x}_j; \Theta)$ by (11)
- 10: # Backward propagation to compute gradient
- 11: Compute $d\Theta \doteq \frac{\partial \widetilde{\ell}(\boldsymbol{x}_j, X; \Theta)}{\partial \Theta}$
- 12: # Gradient descent to update Θ
- 13: Set $\Theta \leftarrow \Theta \eta \cdot d\Theta$
- 14: end for
- 15: Output: SENet with trained weights.

compute the gradient in step 11 of Algorithm 1 as

$$\frac{\partial \ell(\boldsymbol{x}_{j}, X; \Theta)}{\partial \Theta} = \sum_{i \neq j} \left(r' \left(f(\boldsymbol{x}_{i}, \boldsymbol{x}_{j}; \Theta) \right) - \langle \boldsymbol{x}_{i}, \boldsymbol{q}_{j} \rangle \right) \frac{\partial f(\boldsymbol{x}_{i}, \boldsymbol{x}_{j}; \Theta)}{\partial \Theta}, \quad (12)$$

where

$$\boldsymbol{q}_j := \gamma \Big(\boldsymbol{x}_j - \sum_{i \neq j} f(\boldsymbol{x}_i, \boldsymbol{x}_j; \Theta) \boldsymbol{x}_i \Big), \tag{13}$$

and $r'(\cdot)$ denotes the derivative³ of $r(\cdot)$. Observe that if the vector q_j in (12) is given, then the right hand side of (12) is a weighted sum of gradient computed at each data point x_i for $i = 1, \dots, N$. Therefore, it can be accumulated in an online fashion with constant space requirement (see step 14 - 20, Algorithm 2). Moreover, although q_j is unknown, it can be computed by performing a separate forward propagation (and no backward propagation is needed). In particular, q_j can be computed by subtracting the summation $\sum_{i \neq j} f(x_i, x_j; \Theta) x_i$ from x_j , where the summation term can be accumulated in an online fashion with constant space requirement as well (see step 6 - 13, Algorithm 2). Overall, this leads to a two-pass algorithm for training SENet as described in Algorithm 2.

Since the memory requirement for Algorithm 2 does not scale with the number of data points, in principle it can handle arbitrarily large datasets.

4. Experiments

We conduct extensive experiments on both synthetic data and real world benchmark datasets to evaluate the perforAlgorithm 2 A Two-pass Algorithm for Training SENet

- 1: **Input:** Dataset $X \in \mathbb{R}^{D \times N}$, model parameters $\gamma > 0$ and $\lambda \in [0, 1]$, number of iterations T, learning rate η
- 2: Initialization: Random initialize SENet parameters Θ
- 3: for each $t \in \{1, \dots, T\}$ do
- 4: Sample a data point x_i from X
- 5: Compute $\boldsymbol{u}_j \doteq \boldsymbol{u}(\boldsymbol{x}_j, \Theta_u)$
- 6: # First pass (forward only): compute q_i
- 7: Initialize $\bar{x} = 0$
- 8: **for** each $i \in \{1, \dots, j-1, j+1, \dots, N\}$ **do**
- 9: Load data x_i and compute $v_i \doteq v(x_i, \Theta_v)$
- 10: Compute $f(\boldsymbol{x}_i, \boldsymbol{x}_j; \Theta) = \alpha \mathcal{T}_b(\boldsymbol{u}_i^\top \boldsymbol{v}_i)$
- 11: Set $\bar{\boldsymbol{x}} \leftarrow \bar{\boldsymbol{x}} + f(\boldsymbol{x}_i, \boldsymbol{x}_j; \Theta) \boldsymbol{x}_i$
- 12: end for
- 13: Set $\boldsymbol{q}_j = \gamma(\boldsymbol{x}_j \bar{\boldsymbol{x}})$
- 14: # Second pass: compute gradient $d\Theta$
- 15: Initialize $d\Theta = \mathbf{0}$
- 16: for each $i \in \{1, \dots, j-1, j+1, \dots, N\}$ do
- 17: Load data \boldsymbol{x}_i and compute $\boldsymbol{v}_i \doteq \boldsymbol{v}(\boldsymbol{x}_i, \Theta_v)$
- 18: Compute $f(\boldsymbol{x}_i, \boldsymbol{x}_j; \Theta) = \alpha \mathcal{T}_b(\boldsymbol{u}_j^{\top} \boldsymbol{v}_i)$
- 19: Set $d\Theta \leftarrow d\Theta + (r'(f(\boldsymbol{x}_i, \boldsymbol{x}_j; \Theta)) -$

$$\langle oldsymbol{x}_i,oldsymbol{q}_j
angle igg) rac{\partial f(oldsymbol{x}_i,oldsymbol{x}_j;\Theta)}{\partial \Theta}$$

20: end for

- 21: # Gradient descent to update Θ
- 22: Set $\Theta \leftarrow \Theta \eta \cdot d\Theta$

24: Output: SENet with trained weights.

mance of SENet.

Network Architecture. For both the query and key networks in (7) and (8), we use a three-layer MLP with ReLU and tanh(·) as the activation functions for hidden layers and the output layer, respectively. The number of hidden units in each layer of the MLPs are {1024, 1024, 1024}, and the output dimension p is 1024. By using tanh(·) as the output layer activation, the inner product of the output vectors u_j and v_i is bounded by p, i.e., $u_j^{\top} v_i \in (-p, p)$. Therefore, we use a small scalar multiplier $\alpha = \frac{1}{1024}$ as in (6) to scale down the output of SENet. We use the Adam [25] optimizer with an initial learning rate of 10^{-3} and use the cosine annealing learning rate decay [39] with gradient clipping.

Metrics. Given a self-expressive coefficient matrix C, we use the subspace recovery error (SRE), defined as the proportion of the ℓ_1 norm of C that comes from the wrong subspace, to measure the subspace-preserving property of C. In addition, we use the algebraic connectivity (CONN) [45], defined as the second smallest eigenvalue of the normalized graph Laplacian of each ground-truth class minimized over all classes, to measure the connectedness of the affinity graph. As discussed in Subsection 3.1, we desire that C has low SRE and high CONN. We refer the reader to

³As r(t) is not differentiable at t = 0, we set r'(0) = 0 which is in the sub-differential of r(t) at t = 0.

[81] for a detailed explanation of these two quantities.

To evaluate the clustering performance, we report clustering accuracy (ACC), normalized mutual information (NMI) and adjusted rand index (ARI) which are commonly used in the literature (see e.g., [84] for a definition).

4.1. Experiments on Synthetic Data

Visualization of Self-expressive Coefficients. We demonstrate the ability of SENet to produce self-expressive coefficients and generalize to out-of-sample data on synthetic data. For that purpose, we generate a synthetic dataset as in [81], where 5 subspaces of dimension 6 are sampled uniformly at random in the ambient space $\mathbb{I}\!\!R^{15}$ (i.e., n = 5, d = 6 and D = 15), and 200 points are sampled uniformly at random on the unit sphere of each subspace. We randomly select 500 data points as training data X_{tr} and the remaining 500 data points as testing data X_{ts} . We set the parameters $\gamma~=~50.0$ and $\lambda~=~0.9$ and use Algorithm 1 to train our SENet on X_{tr} with maximum iteration $T_{max} = 500$. Then we take the trained SENet at the *t*-th iteration to evaluate and infer the matrices of self-expressive coefficients $C_{tr}^{(t)}$ and $C_{ts}^{(t)}$ on X_{tr} and X_{ts} , re-spectively. A visualization of $|C_{tr}^{(t)}|$ and $|C_{ts}^{(t)}|$ is given as colored images in Fig. 2. We observe of that SENet is able to efficiently learn self-expressive coefficients that are approximately subspace-preserving after only a few hundred iterations and that the trained SENet is able to infer selfexpressive coefficients for out-of-sample data with reasonably good quality. Note that spectral clustering could yield perfect result after training with 300 iterations.

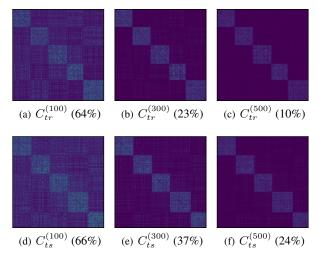


Figure 2. Visualization of self-expressive coefficients computed by SENet trained with $\{100, 300, 500\}$ iterations on synthetic data where the percentage number in bracket is SRE.

Comparing SENet to EnSC. We demonstrate the ability of SENet to approximate the solution to (3) with $r(\cdot)$ being the elastic net regularization function in (5), which is a method

known as EnSC [79]. For that purpose, we use the same parameters $\gamma = 50.0$ and $\lambda = 0.9$ for SENet and EnSC models, so that they solve the same optimization problems except that EnSC directly optimizes over the self-expressive coefficients while SENet optimizes over the parameters of a network that generates the coefficients.

We sample 5 subspaces of dimension 6 in the ambient space \mathbb{R}^9 (i.e., n = 5, d = 6 and D = 9), then sample N_i data points from the unit sphere of each subspace with $N_i \in \{20, 100, 200, 1000, 2000\}$. We measure the difference between EnSC and SENet solutions by reporting the total loss (\mathcal{L}) in (10), as well as the reconstruction loss and regularization loss:

$$\mathcal{L}_{rec} \doteq \sum_{j=1}^{N} \|\boldsymbol{x}_j - \sum_{i \neq j} f(\boldsymbol{x}_i, \boldsymbol{x}_j; \Theta) \boldsymbol{x}_i\|_2^2, \quad (14)$$

$$\mathcal{L}_{reg} \doteq \sum_{j=1}^{N} \sum_{i \neq j} r(f(\boldsymbol{x}_i, \boldsymbol{x}_j; \Theta)).$$
(15)

We also report SRE, CONN and ACC. The results are shown in Table 1. We can see that the difference between the solution by SENet and EnSC is relatively small, indicating the strong approximation power of the SENet architecture. On the other hand, such a difference increases with N_i , showing that a larger (e.g., deeper and wider) network may be needed. By examining the values of SRE and CONN we can see that such a difference causes higher subspacepreserving error, but it helps improve the connectivity of the affinity graph.

To evaluate the generalization ability of the trained SENet, we prepare a set of test data that consists of N_i data points per subspace sampled uniformly at random from the union of subspaces model that is used to generate the training data. Then, the trained SENet is used to directly infer the self-expressive coefficients on test data. The results are reported in the rows "SENet test" of Table 1. We can see that the trained SENet shows increasingly better ability to detect subspace structures when the number of data points per subspace is increased. Moreover, we can see that while \mathcal{L}_{reg} is similar in scale to that given by SENet on the train data, the \mathcal{L}_{rec} is significantly higher. This shows that the generalization ability of SENet is on detecting subspace structures, not on the reconstruction.

4.2. Experiments on Real World Datasets

We further evaluate the performance of SENet on four larger benchmark datasets: MNIST [29], Fashion-MNIST [71], CIFAR-10 [26] and Extended MNIST (EMNIST) [11].

MNIST contains 70,000 grey-scale images of handwritten digits "0" to "9", which we denote as MNIST-full. The MNIST-full is divided into MNIST-train and MNISTtest, consisting of 60,000 and 10,000 images, respectively.

N_i	Methods	Metrics									
		L	\mathcal{L}_{rec}	\mathcal{L}_{reg}	ACC (%)	SRE (%)	CONN				
20	EnSC	135.127	0.107	132.442	72.0	49.611	0.178				
	SENet	135.132	0.109	132.416	71.0	49.720	0.178				
	SENet test	1830.107	72.007	29.937	65.0	58.384	0.318				
100	EnSC	559.943	0.526	558.009	93.0	27.370	0.163				
	SENet	559.972	0.531	558.022	92.8	27.501	0.165				
	SENet test	2935.424	89.325	702.309	79.0	56.897	0.387				
200	EnSC	1053.086	0.526	1040.097	96.6	20.067	0.155				
	SENet	1053.369	0.531	1040.097	96.0	20.195	0.159				
	SENet test	17826.273	599.099	2848.779	84.1	56.256	0.398				
1000	EnSC	4884.876	2.095	4832.508	99.4	6.493	0.126				
	SENet	4932.907	2.205	4877.781	99.5	9.132	0.155				
	SENet test	30037.012	887.323	7853.945	92.3	36.054	0.236				
2000	EnSC	9576.154	3.958	9477.197	99.7	4.580	0.108				
	SENet	10025.874	4.592	9911.074	99.4	13.555	0.201				
	SENet test	44458.734	1453.790	8113.975	97.4	21.863	0.220				

Table 1. Comparing SENet to EnSC on synthetic data

Fashion-MNIST contains 70,000 grey-scale images of various types of fashion products, denoted as Fashion-MNISTfull. Fashion products (e.g., coat, trouser, shirt, dress, bag, etc.) with different styles correspond to 10 categories. Similar to MNIST, Fashion-MNIST-full is divided into Fashion-MNIST-train and Fashion-MNIST-test, consisting of 60,000 and 10,000 images, respectively. EM-NIST contains grey-scale images of handwritten digits and letters where 190,998 images of the 26 lower case letters are used for the clustering problem with 26 categories. For these three datasets, we compute a feature vector of dimension 3,472 using the scattering convolution network [6], which extracts translational invariant and deformation stable features, and then reduce the dimension to 500 using PCA. CIFAR-10 contains 60,000 color images in 10 classes, where each image is of size 32×32 . For CIFAR-10, we use the feature representation extracted by MCR^2 [84], which learns a union-of-subspace representation from data with self-supervised learning. All feature vectors are normalized to have unit ℓ_2 norm.⁴

To produce a segmentation from the self-expressive coefficient matrix, we compute an affinity matrix by either a) constructing a 3-nearest neighbor graph from the columns of C as in [77] (for MNIST, Fashion-MNIST and EM-NIST), or b) using $|C| + |C^{\top}|$ (for CIFAR-10). Then, spectral clustering is applied to the affinity matrix.⁵

Generalization Performance of SENet. We evaluate the generalization ability of SENet to out-of-sample data using MNIST and Fashion-MNIST. Specifically, we select $N \in \{200, 500, 1000, 2000, 5000, 10000, 20000\}$ data points uniformly at random from MNIST-train and train SENet for 100,000 iterations with a batch size fixed to 100 (likewise for Fashion-MNIST-train). Then, we take MNIST-test as test data for which the trained SENet is used to generate self-expressive coefficients and apply spectral clustering on the induced affinity for producing a segmentation (likewise for Fashion-MNIST-test). For EnSC, we directly compute the self-expressive coefficients on MNISTtest and Fashion-MNIST-test. Experimental results are reported in Table 2. We can see that with the increasing amount of training data, SENet is able to approach or surpass the performance of EnSC, which is directly optimized on the test data. This confirms that the trained SENet enjoys a promising generalization ability to out-of-sample data in real world datasets.

Methods	Train Data: #	MNIS	T-test	Fashion-MNIST-test			
wiethous	ITalli Data. #	ACC (%)	SRE (%)	ACC (%)	SRE (%)		
EnSC	NA	97.15	4.455	60.55	21.712		
	200	77.22	14.260	55.41	26.299		
	500	82.60	8.846	63.65	24.430		
	1000	80.87	7.290	70.46	23.502		
SENet	2000	95.45	5.131	58.71	22.197		
	5000	95.80	4.785	60.67	21.109		
	10000	<u>96.66</u>	4.121	62.92	20.385		
	20000	96.25	3.978	<u>64.64</u>	<u>20.442</u>		

Table 2. Generalization performance of SENet on MNIST-test and Fashion-MNIST-test.

Subspace Clustering on Large-Scale Datasets. We demonstrate that SENet can effectively handle large-scale datasets MNIST-full (70k), Fashion-MNIST-full (70k), CIFAR-10 (60k) and EMNIST (190k). For each dataset, we randomly select N points to train SENet, then apply the trained SENet to generate self-expressive coefficients on the entire dataset. At the end, spectral clustering is applied to obtain the segmentation. In EnSC and SENet, we use $\gamma = 200.0$ and $\lambda = 0.9$ for MNIST, Fashion-MNIST and CIFAR-10, and $\gamma = 150.0$ and $\lambda = 1.0$ for EMNIST.

In Fig. 3, we report the training time and clustering accuracy with varying N. The experiments are conducted on a single NVIDIA GeForce 2080Ti GPU (for EMNIST) or 1080Ti GPU (for all other datasets). We also compare with EnSC, for which the active support solver in [79] is used to compute the self-expressive coefficients on the entire datasets. Since there is no available GPU acceleration packages for this solver, we run EnSC using an Intel(R)Xeon E5-2630 CPU. The results confirm that our SENet is able to achieve reasonably good performance while using only a small amount of data. This leads to a significantly reduced training time. For EMNIST, as EnSC needs more than 24 hours, we instead compare SENet to ESC [77] in which 300 exemplars are used. Note that SENet achieves comparable performance as ESC within an acceptable time, showing its potential to handle large-scale datasets.

We further compare the performance of SENet to other methods in the literature, including *k*-means [42], spectral clustering with normalized cuts (Spectral) [55], elastic net subspace clustering (EnSC) [79], sparse subspace clustering by orthogonal matching pursuit (SSC-OMP) [81], neural collaborative subspace clustering (NCSC) [89] and exemplar-based subspace clustering (ESC) [77]. We also compare SENet to several state-of-the-art deep image clustering algorithms, including deep embedded clustering (DEC) [72], joint unsupervised learning (JULE) [73],

⁴For EMNIST, we also remove the mean after PCA as in [77].

⁵For MNIST and FashionMNIST, we use the eigenvectors corresponding to the 15 smallest eigenvalues of graph Laplacian to perform *k*-means.

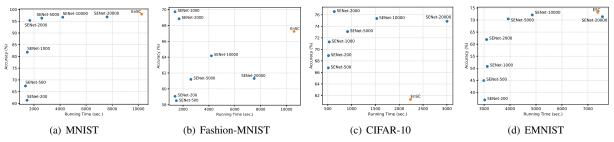


Figure 3. Clustering accuracy vs. training time with varying training data sizes. SENet-N denotes SENet trained on N data points.

Methods	MNIST-full			Fashion-MNIST-full			CIFAR-10			EMNIST		
Methous	ACC	NMI	ARI	ACC	NMI	ARI	ACC	NMI	ARI	ACC	NMI	ARI
k-means [42]	0.541	0.507	0.367	0.505	0.578	0.403	0.525	0.589	0.276	0.459	0.438	0.316
Spectral [55]	0.728	0.856	0.667	0.625	0.700	0.494	0.455	0.574	0.256	0.662	0.769	0.654
JULE [73]	0.964	0.913	0.927	0.563	0.608	-	0.272	0.192	0.138	-	-	-
DEC [72]	0.863	0.834	-	0.518	0.546	-	0.301	0.257	0.161	-	-	-
DAC [8]	<u>0.978</u>	0.935	0.949	-	-	-	0.522	0.396	0.306	-	-	-
DEPICT [19]	0.965	0.917	-	0.392	0.392	-	-	-	-	-	-	-
ClusterGAN [46]	0.905	0.890	-	0.662	0.645	-	-	-	-	-	-	-
DSCDAN [75]	<u>0.978</u>	<u>0.941</u>	-	0.662	0.645	-	-	-	-	-	-	-
DCCM [70]	-	-	-	-	-	-	0.623	0.496	0.408	-	-	-
SSC-OMP [81]	0.928	0.842	0.849	0.274	0.421	0.196	0.326	0.498	0.196	0.654	0.661	0.634
NCSC [89]	0.941	0.861	0.875	0.721	0.686	0.592	-	-	-	-	-	-
EnSC [79]	0.980	0.945	0.957	0.672	0.705	0.565	0.613	0.601	0.430	Т	Т	Т
ESC [77]	0.971	0.925	0.936	0.668	0.708	0.556	0.653	0.629	0.438	0.732	0.825	0.759
SENet	0.968	0.918	0.931	0.697	0.663	0.556	0.765	0.655	0.573	0.721	0.798	0.766

Table 3. Image clustering results on MNIST-full, Fashion-MNIST-full, CIFAR-10 and EMNIST. The best results are in bold font and the second best results are underlined. 'T' means the computation time exceeds 24 hours.

deep adaptive image clustering (DAC) [8], deep embedded regularized clustering (DEPICT) [19], ClusterGAN [46], deep spectral clustering using dual autoencoder network (DSCDAN) [75] and deep comprehensive correlation mining (DCCM) [70].

Experimental results are reported in Table 3. We can see that our SENet is among the best performing methods on the four benchmarks. Specifically, SENet consistently outperforms previous subspace clustering methods on CIFAR-10, i.e., +15.2% on CIFAR-10 compared to EnSC in terms of accuracy. Although trained on sampled small datasets, our SENet could still achieve a comparable performance on MNIST-full with significantly reduced training time. Meanwhile, our SENet also achieves comparable performance when compared to state-of-the-art deep image clustering methods. In particular, our SENet outperforms all baseline methods on CIFAR-10 and achieves second highest accuracy on Fashion-MNIST and EMNIST.

5. Conclusion

We proposed a novel self-expressive network (SENet) for discovering low-dimensional subspace structures in high-dimensional data and presented two stochastic gradient descent (SGD) based training algorithms to effectively train SENet. Different from the conventional selfexpressive model, which is defined on the given dataset only and cannot handle out-of-sample data, our proposed SENet is trained on the given dataset and can generalize to unseen new samples. We conducted extensive experiments on synthetic data and real world data and showed that the selfexpressive coefficients learned by SENet are equally good or even better than the self-expressive coefficients learned by a convex self-expressive model. Moreover, we verified that the out-of-sample ability enables SENet to efficiently handle large-scale dataset.

Beyond the clustering task, self-expressive models also have wide applications in classification [69], exemplar selection [15, 78], outlier/novelty detection [85, 82], and matrix completion [14, 31, 28] tasks as well, we believe that our SENet may also be extended for many of such tasks, and leave it to future work.

Acknowledgment

S. Zhang and C.-G Li are supported by the National Natural Science Foundation of China under Grant 61876022. C.-G. Li is the corresponding author. R. Vidal was partially supported by the Northrop Grumman Mission Systems Research in Applications for Learning Machines (REALM) initiative, NSF Grants 1704458, 2031985 and 1934979. C. You acknowledges support from the Tsinghua-Berkeley Shenzhen Institute Research Fund.

References

- Maryam Abdolali and Nicolas Gillis. Beyond linear subspace clustering: A comparative study of nonlinear manifold clustering algorithms. *arXiv preprint arXiv:2103.10656*, 2021. 2
- [2] Maryam Abdolali, Nicolas Gillis, and Mohammad Rahmati. Scalable and robust sparse subspace clustering using randomized clustering and multilayer graphs. *Signal Processing*, 163:166–180, 2019. 2
- [3] A. Adler, M. Elad, and Y. Hel-Or. Linear-time subspace clustering via bipartite graph modeling. *IEEE Transactions* on Neural Networks and Learning Systems, 26(10):2234 – 2246, 2015. 1, 2
- [4] Akram Aldroubi, Ali Sekmen, Ahmet Bugra Koku, and Ahmet Faruk Cakmak. Similarity matrix framework for data from union of subspaces. *Applied and Computational Harmonic Analysis*, 2017. 2
- [5] Laurent Bako and René Vidal. Algebraic identification of MIMO SARX models. In *International Workshop on Hybrid Systems: Computation and Control*, pages 43–57. Spinger-Verlag, 2008. 1
- [6] Joan Bruna and Stéphane Mallat. Invariant scattering convolution networks. *IEEE Transactions on Pattern Analysis and Machine Intelligence*, 35(8):1872–1886, 2013. 7
- [7] Julian Busch, Evgeniy Faerman, Matthias Schubert, and Thomas Seidl. Learning self-expression metrics for scalable and inductive subspace clustering. *arXiv preprint arXiv:2009.12875*, 2020. 2
- [8] Jianlong Chang, Lingfeng Wang, Gaofeng Meng, Shiming Xiang, and Chunhong Pan. Deep adaptive image clustering. In *IEEE International Conference on Computer Vision*, 2017. 8
- [9] G. Chen and G. Lerman. Spectral curvature clustering (SCC). *International Journal of Computer Vision*, 81(3):317–330, 2009. 1
- [10] Ying Chen, Chun-Guang Li, and Chong You. Stochastic sparse subspace clustering. In *Proceedings of the IEEE Conference on Computer Vision and Pattern Recognition*, pages 4155–4164, 2020. 2
- [11] Nadav Cohen, Or Sharir, Yoav Levine, Ronen Tamari, David Yakira, and Amnon Shashua. Analysis and design of convolutional networks via hierarchical tensor decompositions. *arXiv preprint arXiv:1705.02302*, 2017. 6
- [12] Joao Paulo Costeira and Takeo Kanade. A multibody factorization method for independently moving objects. *International Journal of Computer Vision*, 29(3):159–179, 1998.
- [13] Eva L. Dyer, Aswin C. Sankaranarayanan, and Richard G. Baraniuk. Greedy feature selection for subspace clustering. *Journal of Machine Learning Research*, 14(1):2487–2517, 2013. 2
- [14] E. Elhamifar. High-rank matrix completion and clustering under self-expressive models. In *Neural Information Processing Systems*, 2016. 8
- [15] E. Elhamifar, G. Sapiro, and R. Vidal. See all by looking at a few: Sparse modeling for finding representative objects. In

IEEE Conference on Computer Vision and Pattern Recognition, 2012. 8

- [16] E. Elhamifar and R. Vidal. Sparse subspace clustering. In *IEEE Conference on Computer Vision and Pattern Recognition*, pages 2790–2797, 2009. 1, 2, 3
- [17] E. Elhamifar and R. Vidal. Sparse subspace clustering: Algorithm, theory, and applications. *IEEE Transactions on Pattern Analysis and Machine Intelligence*, 35(11):2765–2781, 2013. 1, 2, 3
- [18] Paolo Favaro, René Vidal, and Avinash Ravichandran. A closed form solution to robust subspace estimation and clustering. In *IEEE Conference on Computer Vision and Pattern Recognition*, pages 1801–1807, 2011. 2
- [19] Kamran Ghasedi Dizaji, Amirhossein Herandi, Cheng Deng, Weidong Cai, and Heng Huang. Deep clustering via joint convolutional autoencoder embedding and relative entropy minimization. In *IEEE International Conference on Computer Vision*, pages 5736–5745, 2017. 8
- [20] K. Gregor and Y. LeCun. Learning fast approximations of sparse coding. In *International Conference on Machine Learning*, pages 399–406. Omnipress, 2010. 2, 4
- [21] Benjamin David Haeffele, Chong You, and Rene Vidal. A critique of self-expressive deep subspace clustering. In *International Conference on Learning Representations*, 2021.
 2
- [22] R. He, L. Wang, Z. Sun, Y. Zhang, and B. Li. Information theoretic subspace clustering. *IEEE Transactions on Neural Networks and Learning Systems*, 27(12):2643–2655, 2016.
- [23] J. Ho, M.-H. Yang, J. Lim, K.-C. Lee, and D.-J. Kriegman. Clustering appearances of objects under varying illumination conditions. In *Proceedings of IEEE International Conference on Computer Vision and Pattern Recognition*, pages 11–18, 2003. 1
- [24] P. Ji, T. Zhang, H. Li, M. Salzmann, and I. Reid. Deep subspace clustering networks. In *Neural Information Processing Systems (NIPS)*, 2017. 2
- [25] Diederik Kingma and Jimmy Ba. Adam: A method for stochastic optimization. *International Conference on Learn*ing Representations, 2014. 5
- [26] Alex Krizhevsky, Geoffrey Hinton, et al. Learning multiple layers of features from tiny images. Technical report, Citeseer, 2009. 6
- [27] Ashish KVaswani, Noam Shazeer, Niki Parmar, Jakob Uszkoreit, Llion Jones, Aidan N Gomez, Lukasz Kaiser, and Illia Polosukhin. Attention is all you need. In *Neural Information Processing Systems*, pages 5998–6008, 2017. 3, 4
- [28] Connor Lane, Ron Boger, Chong You, Manolis Tsakiris, Benjamin Haeffele, and Rene Vidal. Classifying and comparing approaches to subspace clustering with missing data. In *IEEE International Conference on Computer Vision Workshops*, 2019. 8
- [29] Yann LeCun, Léon Bottou, Yoshua Bengio, Patrick Haffner, et al. Gradient-based learning applied to document recognition. *Proceedings of the IEEE*, 86(11):2278–2324, 1998.
 6

- [30] Baohua Li, Ying Zhang, Zhouchen Lin, and Huchuan Lu. Subspace clustering by mixture of gaussian regression. In *IEEE Conference on Computer Vision and Pattern Recognition*, pages 2094–2102, 2015. 2
- [31] Chun-Guang Li and René Vidal. A structured sparse plus structured low-rank framework for subspace clustering and completion. *IEEE Transactions on Signal Processing*, 64(24):6557–6570, 2016.
- [32] Chun-Guang Li, Chong You, and René Vidal. Structured sparse subspace clustering: A joint affinity learning and subspace clustering framework. *IEEE Transactions on Image Processing*, 26(6):2988–3001, 2017. 1
- [33] Chun-Guang Li, Chong You, and René Vidal. On geometric analysis of affine sparse subspace clustering. *IEEE Journal* on Selected Topics in Signal Processing, 12(6):1520–1533, 2018. 2, 3
- [34] Jun Li, Yu Kong, and Yun Fu. Sparse subspace clustering by learning approximation ℓ_0 codes. In *Proc. of the AAAI Conf.* on Artif. Intell, pages 2189–2195, 2017. 2
- [35] Jun Li, Hongfu Liu, Zhiqiang Tao, Handong Zhao, and Yun Fu. Learnable subspace clustering. arXiv preprint arXiv:2004.04520, 2020. 2
- [36] Yuanman Li, Jiantao Zhou, Xianwei Zheng, Jinyu Tian, and Yuan Yan Tang. Robust subspace clustering with independent and piecewise identically distributed noise modeling. In Proceedings of the IEEE Conference on Computer Vision and Pattern Recognition, pages 8720–8729, 2019. 2
- [37] Guangcan Liu, Zhouchen Lin, and Yong Yu. Robust subspace segmentation by low-rank representation. In Proceedings of the 27th International Conference on Machine Learning (ICML-10), June 21-24, 2010, Haifa, Israel, pages 663– 670, 2010. 1, 2
- [38] G. Liu and S. Yan. Latent low-rank representation for subspace segmentation and feature extraction. In 2011 International Conference on Computer Vision, pages 1615–1622, Nov 2011. 2
- [39] Ilya Loshchilov and Frank Hutter. Sgdr: Stochastic gradient descent with warm restarts. In *International Conference on Learning Representations*, 2017. 5
- [40] Canyi Lu, Jiashi Feng, Zhouchen Lin, Tao Mei, and Shuicheng Yan. Subspace clustering by block diagonal representation. *IEEE Transactions on Pattern Analysis and Machine Intelligence*, 2018. 1
- [41] C-Y. Lu, H. Min, Z-Q. Zhao, L. Zhu, D-S. Huang, and S. Yan. Robust and efficient subspace segmentation via least squares regression. In *European Conference on Computer Vision*, pages 347–360, 2012. 1, 2
- [42] J. MacQueen. Some methods for classification and analysis of multivariate observations. In *Proceedings of the Fifth Berkeley Symposium on Mathematical Statistics and Probability*, pages 281–297, 1967. 7, 8
- [43] Shin Matsushima and Maria Brbic. Selective sampling-based scalable sparse subspace clustering. In Advances in Neural Information Processing Systems, 2019. 2
- [44] Brian McWilliams and Giovanni Montana. Subspace clustering of high dimensional data: a predictive approach. *Data Mining and Knowledge Discovery*, 28(3):736–772, 2014. 1

- [45] Bojan Mohar. The Laplacian spectrum of graphs. *Graph Theory, Combinatorics, and Applications*, 2:871–898, 1991.
 5
- [46] Sudipto Mukherjee, Himanshu Asnani, Eugene Lin, and Sreeram Kannan. ClusterGAN: Latent space clustering in generative adversarial networks. In *Proceedings of the* AAAI Conference on Artificial Intelligence, volume 33, pages 4610–4617, 2019. 8
- [47] V.-M. Patel, H. Van Nguyen, and R. Vidal. Latent space sparse subspace clustering. In *Proceedings of IEEE International Conference on Computer Vision*, pages 225–232, Dev 2013. 2
- [48] Chong Peng, Zhao Kang, and Qiang Cheng. Subspace clustering via variance regularized ridge regression. In Proceedings of the IEEE Conference on Computer Vision and Pattern Recognition, pages 2931–2940, 2017. 2
- [49] Xi Peng, Jiashi Feng, Shijie Xiao, Jiwen Lu, Zhang Yi, and Shuicheng Yan. Deep sparse subspace clustering. arXiv preprint arXiv:1709.08374, 2017. 2
- [50] X. Peng, S. Xiao, J. Feng, Wei Yun Yau, and Z. Yi. Deep subspace clustering with sparsity prior. In *International Joint Conference on Artificial Intelligence*, pages 1925– 1931, 2016. 2
- [51] X. Peng, L. Zhang, and Z. Yi. Scalable sparse subspace clustering. In 2013 IEEE Conference on Computer Vision and Pattern Recognition, pages 430–437, June 2013. 1, 2
- [52] Daniel P Robinson, Rene Vidal, and Chong You. Basis pursuit and orthogonal matching pursuit for subspacepreserving recovery: Theoretical analysis. arXiv preprint arXiv:1912.13091, 2019. 2
- [53] Uri Shaham, Kelly Stanton, Henry Li, Boaz Nadler, Ronen Basri, and Yuval Kluger. SpectralNet: Spectral clustering using deep neural networks. In *International Conference on Learning Representations*, 2018. 2
- [54] Jie Shen, Ping Li, and Huan Xu. Online low-rank subspace clustering by basis dictionary pursuit. In *Proceedings of the* 33rd International Conference on Machine Learning, pages 622–631, 2016. 1, 2
- [55] Jianbo Shi and Jitendra Malik. Normalized cuts and image segmentation. *IEEE Transactions on Pattern Analysis and Machine Intelligence*, 22(8):888–905, 2000. 7, 8
- [56] M. Soltanolkotabi and E. J. Candès. A geometric analysis of subspace clustering with outliers. *Annals of Statistics*, 40(4):2195–2238, 2012. 1, 2, 3
- [57] M. Soltanolkotabi, E. Elhamifar, and E. J. Candès. Robust subspace clustering. *Annals of Statistics*, 42(2):669–699, 2014. 1
- [58] P. A. Traganitis and G. B. Giannakis. Sketched subspace clustering. *IEEE Transactions on Signal Processing*, 66(7):1663–1675, April 2018. 1, 2
- [59] Manolis Tsakiris and Rene Vidal. Theoretical analysis of sparse subspace clustering with missing entries. In *Proceedings of the 35th International Conference on Machine Learning*, pages 4975–4984, 2018. 1, 3
- [60] Petar Velickovic, Guillem Cucurull, Arantxa Casanova, Adriana Romero, Pietro Lio, and Yoshua Bengio. Graph attention networks. In *International Conference on Learning Representations*, 2018. 3, 4

- [61] René Vidal. Identification of PWARX hybrid models with unknown and possibly different orders. In American Control Conference, pages 547–552, 2004. 1
- [62] R. Vidal. Subspace clustering. *IEEE Signal Processing Mag-azine*, 28(3):52–68, March 2011.
- [63] René Vidal, Yi Ma, and Shankar Sastry. Generalized Principal Component Analysis. Springer Verlag, 2016. 1
- [64] Ulrike von Luxburg. A tutorial on spectral clustering. Statistics and Computing, 17(4):395–416, 2007. 3
- [65] Xiaolong Wang, Ross Girshick, Abhinav Gupta, and Kaiming He. Non-local neural networks. In *Proceedings of the IEEE Conference on Computer Vision and Pattern Recognition (CVPR)*, June 2018. 3, 4
- [66] Yu-Xiang Wang and Huan Xu. Noisy sparse subspace clustering. In *International Conference on Machine Learning*, pages 89–97, 2013. 1, 2
- [67] Yu-Xiang Wang and Huan Xu. Noisy sparse subspace clustering. *Journal of Machine Learning Research*, 17(12):1–41, 2016. 1, 2, 3
- [68] Yu-Xiang Wang, Huan Xu, and Chenlei Leng. Provable subspace clustering: When LRR meets SSC. In *Neural Information Processing Systems*, 2013. 1, 2
- [69] J. Wright, A. Yang, A. Ganesh, S. Sastry, and Y. Ma. Robust face recognition via sparse representation. *IEEE Transactions on Pattern Analysis and Machine Intelligence*, 31(2):210–227, Feb. 2009. 2, 8
- [70] Jianlong Wu, Keyu Long, Fei Wang, Chen Qian, Cheng Li, Zhouchen Lin, and Hongbin Zha. Deep comprehensive correlation mining for image clustering. In *IEEE International Conference on Computer Vision*, pages 8150–8159, 2019. 8
- [71] Han Xiao, Kashif Rasul, and Roland Vollgraf. Fashionmnist: a novel image dataset for benchmarking machine learning algorithms. *arXiv*: 1708.07747, 2019. 6
- [72] Junyuan Xie, Ross Girshick, and Ali Farhadi. Unsupervised deep embedding for clustering analysis. In *International Conference on Machine Learning*, pages 478–487, 2016. 7, 8
- [73] Jianwei Yang, Devi Parikh, and Dhruv Batra. Joint unsupervised learning of deep representations and image clusters. In Proceedings of IEEE International Conference on Computer Vision and Pattern Recognition, pages 5147–5156, 2016. 7, 8
- [74] Shuai Yang, Wenqi Zhu, and Yuesheng Zhu. Residual encoder-decoder network for deep subspace clustering. arXiv preprint arXiv:1910.05569, 2019. 2
- [75] Xu Yang, Cheng Deng, Feng Zheng, Junchi Yan, and Wei Liu. Deep spectral clustering using dual autoencoder network. In *IEEE Conference on Computer Vision and Pattern Recognition*, pages 4066–4075, 2019. 8
- [76] Yingzhen Yang, Jiashi Feng, Nebojsa Jojic, Jianchao Yang, and Thomas S Huang. *ℓ*₀-sparse subspace clustering. In *European Conference on Computer Vision*, pages 731–747, 2016. 1
- [77] C. You, C. Li, D. Robinson, and R. Vidal. A scalable exemplar-based subspace clustering algorithm for classimbalanced data. In *European Conference on Computer Vi*sion, 2018. 1, 2, 7, 8

- [78] C. You, C. Li, D. Robinson, and R. Vidal. Self-representation based unsupervised exemplar selection in a union of subspaces. *IEEE Transactions on Pattern Analysis & Machine Intelligence*, (01):1–1, nov 5555.
- [79] Chong You, Chun-Guang Li, Daniel Robinson, and René Vidal. Oracle based active set algorithm for scalable elastic net subspace clustering. In *IEEE Conference on Computer Vision and Pattern Recognition*, pages 3928–3937, 2016. 1, 2, 3, 6, 7, 8
- [80] Chong You, Chun-Guang Li, Daniel Robinson, and René Vidal. Is an affine constraint needed for affine subspace clustering? In *Proceedings of IEEE International Conference on Computer Vision*, 2019. 2, 3
- [81] Chong You, Daniel Robinson, and René Vidal. Scalable sparse subspace clustering by orthogonal matching pursuit. In *IEEE Conference on Computer Vision and Pattern Recognition*, pages 3918–3927, 2016. 2, 6, 7, 8
- [82] Chong You, Daniel P. Robinson, and René Vidal. Provable self-representation based outlier detection in a union of subspaces. In *IEEE Conference on Computer Vision and Pattern Recognition*, pages 4323–4332, 2017. 1, 8
- [83] Chong You and René Vidal. Geometric conditions for subspace-sparse recovery. In *International Conference on Machine Learning*, pages 1585–1593, 2015. 1, 2, 3
- [84] Yaodong Yu, Kwan Ho Ryan Chan, Chong You, Chaobing Song, and Yi Ma. Learning diverse and discriminative representations via the principle of maximal coding rate reduction. In *Neural Information Processing Systems (NIPS)*, 2020. 2, 6,7
- [85] He Zhang and Vishal M Patel. Sparse representation-based open set recognition. *IEEE Transactions on Pattern Analysis* and Machine Intelligence, 39(8):1690–1696, 2016. 8
- [86] Hongyan Zhang, Han Zhai, Liangpei Zhang, and Pingxiang Li. Spectral-spatial sparse subspace clustering for hyperspectral remote sensing images. *IEEE Transactions on Geoscience and Remote Sensing*, 54(6):3672–3684, 2016. 1
- [87] Jian Zhang and Bernard Ghanem. ISTA-Net: Interpretable optimization-inspired deep network for image compressive sensing. In *IEEE Conference on Computer Vision and Pattern Recognition*, 2018. 2, 4
- [88] Junjian Zhang, Chun-Guang Li, Chong You, Xianbiao Qi, Honggang Zhang, Jun Guo, and Zhouchen Lin. Selfsupervised convolutional subspace clustering network. In Proceedings of the IEEE Conference on Computer Vision and Pattern Recognition, pages 5473–5482, 2019. 2
- [89] Tong Zhang, Pan Ji, Mehrtash Harandi, Wenbing Huang, and Hongdong Li. Neural collaborative subspace clustering. In *International Conference on Machine learning*, pages 7384– 7393, 2019. 2, 7, 8
- [90] Pan Zhou, Yunqing Hou, and Jiashi Feng. Deep adversarial subspace clustering. In *Proceedings of IEEE International Conference on Computer Vision and Pattern Recognition*, pages 1596–1604, June 2018. 2