## Supplementary Material for "IQMA Network: Image Quality Multi-scale Assessment Network"

Haiyang Guo Yi Bin Yuqing Hou Qing Zhang Hengliang Luo Meituan Beijing, China

{guohaiyang02, binyi, houyuqing, zhangqing31, luohengliang}@meituan.com

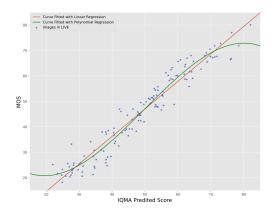


Figure 1: IQMA predicted scores vs. MOS on LIVE.

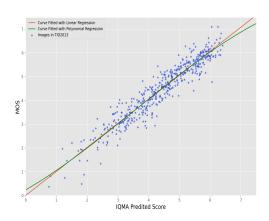


Figure 2: IQMA predicted scores vs. MOS on TID2013.




Figure 3: PIPAL examples and corresponding quality scores predicted by the IQMA network. Column 1 is reference images and columns 2-4 are distorted images. For each distorted image, underline captions denote (ground truth score)/(predicted score).