



Exploring the Equivalence of Siamese Self-Supervised Learning via A Unified Gradient Framework

Chenxin Tao^{1*†}, Honghui Wang^{1*†}, Xizhou Zhu^{2*}, Jiahua Dong^{3*†}, Shiji Song¹, Gao Huang^{1,4}, Jifeng Dai^{1,4⊠}

¹Tsinghua University, ²SenseTime Research, ³Zhejiang University ⁴Beijing Academy of Artificial Intelligence, Beijing, China

{tcx20, wanghh20}@mails.tsinghua.edu.cn, zhuwalter@sensetime.com, cnjiahuadong@gmail.com shijis@mail.tsinghua.edu.cn, gaohuang@tsinghua.edu.cn, daijifeng001@gmail.com

Abstract

Self-supervised learning has shown its great potential to extract powerful visual representations without human annotations. Various works are proposed to deal with selfsupervised learning from different perspectives: (1) contrastive learning methods (e.g., MoCo, SimCLR) utilize both positive and negative samples to guide the training direction; (2) asymmetric network methods (e.g., BYOL, Sim-Siam) get rid of negative samples via the introduction of a predictor network and the stop-gradient operation; (3) feature decorrelation methods (e.g., Barlow Twins, VICReg) instead aim to reduce the redundancy between feature dimensions. These methods appear to be quite different in the designed loss functions from various motivations. The final accuracy numbers also vary, where different networks and tricks are utilized in different works. In this work, we demonstrate that these methods can be unified into the same form. Instead of comparing their loss functions, we derive a unified formula through gradient analysis. Furthermore, we conduct fair and detailed experiments to compare their performances. It turns out that there is little gap between these methods, and the use of momentum encoder is the key factor to boost performance.

From this unified framework, we propose UniGrad, a simple but effective gradient form for self-supervised learning. It does not require a memory bank or a predictor network, but can still achieve state-of-the-art performance and easily adopt other training strategies. Extensive experiments on linear evaluation and many downstream tasks also show its effectiveness. Code shall be released.

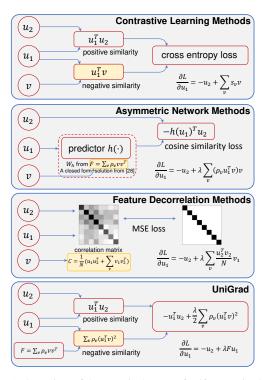


Figure 1. Overview of three typical types of self-supervised learning methods and our proposed UniGrad. u_1 and u_2 are two augmented views of the same image. v denote views of other images. We find these methods have a similar gradient structure composed of the positive and negative gradients, which can be analogous to positive and negative samples in contrastive learning. Because some methods do not explicitly utilize negative samples, we highlight the source of negative gradient in each method.

1. Introduction

Self-supervised learning (SSL) has recently attracted much research interest [1,6,8,17,21,34]. It has shown the potential to extract powerful visual representations that are competitive with supervised learning, and delivered superior performance on multiple visual tasks.

^{*}Equal contribution. †This work is done when Chenxin Tao, Honghui Wang, and Jiahua Dong are interns at SenseTime Research. [™] Corresponding author.

Recent works deal with SSL from different points of view, leading to three typical types of methods (see Figure 1), while siamese networks are always employed. Contrastive Learning methods [6,7,9,17] aim to reduce the distance between two augmented views from the same image (positive samples), and push apart views from different images (negative samples). Negative samples play an important role in these methods to avoid representational collapse. Asymmetric Network methods [8,21] claim that only adopting positive samples is sufficient. The key is the introduction of asymmetric network architecture. In these methods, a predictor network is only appended after one branch of the siamese network, and the other branch is detached from the gradient back-propagation. Although these methods have achieved impressive performance, they are still poorly understood. Recent work [28] has tried to analyze their training dynamics, but still lacks a straight-forward explanation. Feature Decorrelation methods [1, 13, 20, 34] have recently been proposed as a new solution for SSL. They instead focus on reducing the redundancy between different feature dimensions. These methods seem to be highly different in how to learn representations, and it's also hard to compare their performances because different networks and tricks are utilized in different works. With so many different methods, it is natural to ask: What is the relationship among them? Are there any connections among the working mechanisms behind them? What factors actually cause the performance difference?

In this work, we unify the aforementioned three typical types of SSL methods in a unified framework. Instead of comparing their loss functions, the unified formula is derived through gradient analysis. We find that all these methods have similar gradient formulas. They consist of three components: the positive gradient, the negative gradient and a scalar that balances these two terms. The positive gradient is the representation of another augmented view from the same image, while the negative gradient is a weighted combination of the representations from different images. The effects of these two terms are similar to that of positive and negative samples in contrastive learning methods. This suggests that these methods share a similar working mechanism, but organize the loss functions in different manners. Moreover, since these methods are different in the specific formula of the gradient, we conduct fair and detailed experiments for comparison. It turns out that different gradient formulas result in close performance, and what really matters is the use of momentum encoder.

From this unified framework, we propose a concise but effective gradient formula named UniGrad, which explicitly maximizes the similarity between positive samples and expects the similarity between negative samples to be zero. This formula does not require memory bank or asymmetric network, and can easily adopt prevalent augmentation

strategies (*e.g.*, CutMix [33] and multi-crop [4,5]) to further improve the performance. Extensive experiments show that our method is competitive on various tasks, including the standard linear evaluation protocol, the semi-supervised learning task and various downstream vision tasks. Our contribution can be summarized as:

- A unified framework is proposed for different selfsupervised learning methods through the perspective of gradient analysis. This shows that although previous works seem to be distinct in loss functions, they actually work in a similar mechanism;
- Different self-supervised learning methods are compared under a fair and controlled experiment setting. The results show that they can achieve similar performance, while the momentum encoder is actually the key factor affecting the final performance;
- UniGrad is proposed as a concise but effective gradient formula for self-supervised learning. Extensive experiments demonstrate its competitive performance.

2. Related Work

Contrastive Learning Methods have long been studied in the area of self-supervised learning [2, 10, 31]. The main idea is to discriminate positive and negative samples. Since the propose of InfoNCE [26], many recent works [3, 4, 6, 7, 9, 17, 19, 22, 23, 36] have pushed the performance to a new height. In these methods, negative samples play a critical role and are carefully designed. Mo-Cos [7, 9, 17] build a memory bank with a momentum encoder to provide consistent negative samples, yielding promising results for both CNNs [7, 17] and Vision Transformers [9]. SimCLR [6] enhances the representation of negative samples with strong data augmentations and a learnable nonlinear projection head. Other methods further combine contrastive learning with instance classification [3], data augmentation [22, 36], clustering [4, 23] and adversarial training [19].

Contrastive learning methods pull positive samples together and push negative samples away, leading to the alignment and uniformity properties of the representation on the hypersphere [30]. Our work finds that although noncontrastive learning methods are optimized for different objective functions, they share the similar gradient structure with that of contrastive learning.

Asymmetric Network Methods aim to accomplish self-supervised learning with only positive pairs [8, 21, 27]. The representational collapse is avoided through the introduction of asymmetric network architecture. BYOL [21] appends a predictor network after the online branch, and adopts a momentum encoder for the target branch. [27] shows that BYOL is able to achieve competitive performance even without batch statistics. SimSiam [8] further

shows that stopping the gradient to target branch can serve a similar role as the momentum encoder. DINO [5] adopts an asymmetric pipeline with a self-distillation loss. Despite the impressive performance, little is known about how the asymmetric network can avoid collapse. Recent work [28] makes a preliminary attempt to analyze the training dynamics, but still lacks a straight-forward explanation.

Based on the conclusion of [28], our work builds a connection between asymmetric network with contrastive learning methods. From the perspective of backward gradient, we demonstrate the predictor learns to encode the information of previous samples in its weight, which serves as negative gradient during back-propagation. This leads to a similar gradient structure with contrastive learning.

Feature Decorrelation Methods are recently proposed for self-supervised learning to prevent the representational collapse [1, 13, 20, 34]. W-MSE [13] whitens feature representations before computing a cosine similarity loss so that the representations are scattered on the unit sphere. Barlow Twins [34] encourages the cross-correlation matrix of representations close to identity matrix, which decorrelates different dimensions of the representation, and strengthens the correlation in the same dimension. VICReg [1] applys variance-invariance-covariance principle to replace the use of batch normalization and cross-correlation matrix. Shuffled-DBN [20] explores the function of batch normalization on the embedding and develops a shuffle method for better feature decorrelation.

Feature decorrelation methods show comparable results to contrastive learning methods. However, it is still unclear why such approach works well. Our work demonstrates that the gradient formulas of feature decorrelation methods can be transformed to a combination of positive and negative samples, and thus share the similar gradient structure with that of contrastive learning.

3. A Unified Framework for SSL

A typical self-supervised learning framework consists of a siamese network. The two branches of the siamese network are named as online branch and target branch, respectively, where target branch representation is served as the training target for the online branch. Given the input image x, two augmented views x_1 and x_2 are created as the inputs of the two branches. The encoder $f(\cdot)$ extracts representations $u_i \triangleq f(x_i), i=1,2$ from these views.

Table 1 illustrates the notations used in this paper. u_1 and u_2 denote the currently concerned training samples, while v denotes unspecified samples. u_1^o and v^o denote the representation extracted from the online branch. There are three types of target branches that are widely used: 1) weight-sharing with the online branch, corresponding to u_2^s and v^s ; 2) weight-sharing but detached from gradient back-

Notation	Meaning		
u_1, u_2 v	current concerned samples unspecified samples		
$u_1^o, v^o u_2^t, v^t u_2^s, v^s u_2^d, v^d u_2^m, v^m$	samples from online branch samples from unspecified target branch samples from weight-sharing target branch samples from stop-gradient target branch samples from momentum-encoder target branch		
\mathcal{V} $\mathcal{V}_{\mathrm{batch}}$ $\mathcal{V}_{\mathrm{bank}}$ \mathcal{V}_{∞}	unspecified sample set sample set of current batch sample set of memory bank sample set of all previous samples		

Table 1. Notations used in this paper.

propagation, corresponding to u_2^d and v^d ; 3) momentum encoder updated from the online branch, corresponding to u_2^m and v^m . If the target branch type is not specified, u_2^t and v^t are used. Note that the symmetric loss is always used for the two augmented views as described in [8].

Moreover, $\mathcal V$ represents the sample set considered in current training step. Different methods construct the sample set in different manners: $\mathcal V_{\rm batch}$ contains all samples from current batch, $\mathcal V_{\rm bank}$ consists of a memory bank that stores previous samples, and $\mathcal V_{\infty}$ denotes the set of all previous samples, which can be much larger than a memory bank.

Details of gradient analysis can refer to Appendix A.

3.1. Contrastive Learning Methods

Contrastive learning methods require negative samples to avoid representational collapse and achieve high performance. They use another view from the same image as the positive sample, and different images as the negative samples. These methods aim to pull positive pairs together while push negative pairs apart. The following InfoNCE loss [26] is usually employed:

$$L = \mathbb{E}_{u_1, u_2} \left[-\log \frac{\exp(\cos(u_1^o, u_2^t)/\tau)}{\sum_{v^t \in \mathcal{V}} \exp(\cos(u_1^o, v^t)/\tau)} \right], \quad (1)$$

where the function $\cos(\cdot)$ measures the cosine similarity between two representations, and τ is the temperature hyperparameter. Eq.(1) can be instantiated for different methods, which we shall discuss below.

Relation to MoCo [7,17]. MoCo adopts a momentum encoder for the target branch, and a memory bank to store previous representations from the target branch. Its negative samples come from the memory bank. The gradient for sample u_1^o is therefore:

$$\frac{\partial L}{\partial u_1^o} = \frac{1}{\tau N} \left(-u_2^m + \sum_{v^m \in \mathcal{V}_n} s_v v^m \right), \tag{2}$$

where $s_v = \frac{\exp{(\cos(u_1^o, v^m)/\tau)}}{\sum_{y^m \in \mathcal{V}_{\mathrm{bank}}} \exp{(\cos(u_1^o, y^m)/\tau)}}$ is the softmax results over similarities between u_1^o and other samples, and N is the number of all samples in current batch.

Relation to SimCLR [6]. For SimCLR, the target branch shares weights with the online branch, and does not stop the back-propagated gradient. It uses all representations from other images of the same batch as negative samples. Thus, its gradient can be calculated as:

$$\frac{\partial L}{\partial u_1^o} = \frac{1}{\tau N} \left(-u_2^s + \sum_{v^s \in \mathcal{V}_{\text{batch}} \setminus u_1^o} s_v v^s \right) + \underbrace{\frac{1}{\tau N} \left(-u_2^s + \sum_{v^s \in \mathcal{V}_{\text{batch}} \setminus u_1^o} t_v v^s \right)}_{\text{reduce to 0}},$$
(3)

where $t_v = \frac{\exp{(\cos(v^s, u_n^o)/\tau)}}{\sum_{y^s \in \mathcal{V}_{\mathrm{batch}} \setminus v^s} \exp{(\cos(v^s, y^s)/\tau)}}$ is computed over similarities between sample v^s and its contrastive samples $\mathcal{V}_{\mathrm{batch}} \setminus v^s$. If the gradient through the target branch is stopped, the second term in Eq.(3) will vanish. We have verified that stopping the second gradient term will not affect the performance (see Appendix Table 6), so Eq.(3) can be simplified to only the first term.

Unified Gradient. From the perspective of gradient, above methods can be represented in a unified form:

$$\frac{\partial L}{\partial u_1^o} = \frac{1}{\tau N} \left(-u_2^t + \sum_{v^t \in \mathcal{V}} s_v v^t \right),\tag{4}$$

where the gradient is made up of a weighted sum of positive and negative samples. The effect of $-u_2^t$ is to pull positive samples together, and the effect of $\sum_{v^t \in \mathcal{V}} s_v v^t$ is to push negative samples apart. We name these two terms as the positive and negative gradient, respectively. The only difference between methods is what type of target branch is used and how the contrastive sample set \mathcal{V} is built.

3.2. Asymmetric Network Methods

Asymmetric network methods learn powerful representations by maximizing the similarity of positive pairs, without using negative samples. Such methods need symmetry-breaking network designs to avoid representational collapse. To achieve this, a predictor $h(\cdot)$ is appended after the online branch. The gradient to the target branch is also stopped. The objective function can be presented as:

$$L = \mathbb{E}_{u_1, u_2} \left[-\cos(h(u_1^o), u_2^t) \right]. \tag{5}$$

Relation to BYOL [21]. For BYOL, a momentum encoder is used for the target branch, *i.e.*, $u_2^t = u_2^m$ in Eq.(5).

Relation to Simsiam [8]. Simsiam shows that momentum encoder is not necessary, and only applies the stop-gradient operation to the target branch, *i.e.*, $u_2^t = u_2^d$ in Eq.(5).

Unified Gradient. While asymmetric network methods have achieved impressive performance, it is unclear how

these methods avoid collapse solution. Recently, Direct-Pred [28] makes a preliminary attempt towards this goal via studying the training dynamics. It further proposes an analytical solution for the predictor $h(\cdot)$.

Specifically, DirectPred claims that the predictor can be formulated as $h(v) = W_h v$, where W_h can be directly calculated based on the correlation matrix $\mathbb{E}_v(vv^T)$. In practice, this correlation matrix is calculated as the moving average of the correlation matrix for each batch, i.e., $F \triangleq \sum_{v^o \in \mathcal{V}_\infty} \rho_v v^o v^{oT}$, where ρ_v is the moving average weight for each sample according to their batch order. By decomposing F into its eigenvalues Λ_F and eigenvectors U, W_h can be calculated as

$$W_h = U\Lambda_h U^T, \ \Lambda_h = \Lambda_F^{1/2} + \epsilon \lambda_{max} I,$$
 (6)

where λ_{max} is the max eigenvalue of F and ϵ is a hyperparameter to help boost small eigenvalues.

While DirectPred shows what the predictor learns, We step further and try to reveal the relationship between the predictor and contrastive learning. With the help of DirecPred, the gradient can be derived and simplified as:

$$\frac{\partial L}{\partial u_1^o} = \frac{1}{\|W_h u_1^o\|_2 N} \left(-W_h^T u_2^t + \lambda \sum_{v^o \in \mathcal{V}_{\infty}} (\rho_v u_1^{oT} v^o) v^o \right), (7)$$

where $-W_h^T u_2^t$ and $\sum_{v^o \in \mathcal{V}_\infty} (\rho_v u_1^{oT} v^o) v^o$ work as the positive and negative gradient respectively and $\lambda = \frac{u_1^{oT} W_h^T u_2^t}{u_1^{oT} (F + \epsilon^2 I) u_1^o}$ is a balance factor.

It seems counter-intuitive that Eq.(7) is also a combination of positive and negative samples, since no negative samples appear in the loss function explicitly. In fact, they come from the optimization of the predictor network. From the findings of [28], the eigenspace of the predictor W_h will gradually align with that of the feature correlation matrix F. Hence the predictor may learn to encode the information of correlation matrix in its parameters. During backpropagation, the encoded information will work as negative gradient and contribute to the direction of optimization.

3.3. Feature Decorrelation Methods

Feature decorrelation methods emerge recently as a new solution to self-supervised learning. It proposes to reduce the redundancy among different feature dimensions so as to avoid collapse. Recent works adopt different loss forms for feature decorrelation. We discuss their relations below.

Relation to Barlow Twins [34]. Barlow Twins utilizes the following loss function:

$$L = \sum_{i=1}^{C} (W_{ii} - 1)^2 + \lambda \sum_{i=1}^{C} \sum_{j \neq i} W_{ij}^2,$$
 (8)

where $W=\frac{1}{N}\sum_{v_1^o,v_2^s\in\mathcal{V}_{\mathrm{batch}}}v_1^ov_2^{sT}$ is a cross-correlation matrix, C denotes the number of feature dimensions and λ

is a balancing hyper-parameter. The diagonal elements of W are encouraged to be close to 1, while those off-diagonal elements are forced to be close to 0.

At first glance, Eq.(8) is drastically different from loss functions of previous methods. However, it actually works in the same way from the view of gradient, which can be calculated as

$$\frac{\partial L}{\partial u_1^o} = \frac{2}{N} \left(\underbrace{-Au_2^s}_{\text{reduce to } -0.1u_2^s} + \lambda \sum_{v_1^o, v_2^s \in \mathcal{V}_{\text{batch}}} \frac{u_2^{sT} v_2^s}{N} v_1^o \right), (9)$$

where $A=I-(1-\lambda)W_{\rm diag}$. Here $(W_{\rm diag})_{ij}=\delta_{ij}W_{ij}$ is the diagonal matrix of W, where δ_{ij} is the Kronecker delta.

We plot the max and min values of $W_{\rm diag}$ in Figure 3(c), which shows $W_{\rm diag}$ is close to a scaled identity matrix. Therefore, we replace A with an identity matrix multiplied by 0.1 in practice. It has been verified that such replacement actually does no harm to the final result (see Table 2(g)). In addition, it should be noted that Barlow Twins applies batch normalization rather than ℓ_2 normalization to the representation v. We have verified that changing to ℓ_2 normalization will not affect the performance (see Table 2(h)).

Relation to VICReg [1]. VICReg does a few modifications to Barlow Twins with the following loss function:

$$L = \frac{1}{N} \sum_{v_1^o, v_2^s \in \mathcal{V}_{\text{batch}}} ||v_1^o - v_2^s||_2^2 + \frac{\lambda_1}{c} \sum_{i=1}^c \sum_{j \neq i}^c W_{ij}^{\prime 2} + \frac{\lambda_2}{c} \sum_{i=1}^c \max(0, \gamma - \text{std}(v_1^o)_i),$$
(10)

where $W' = \frac{1}{N-1} \sum_{v_1^o \in \mathcal{V}_{\text{batch}}} (v_1^o - \bar{v}_1^o) (v_1^o - \bar{v}_1^o)^T$ is the covariance matrix of the same view, $\operatorname{std}(v)_i$ denotes the standard deviation of the *i*-th channel of v, γ is a constant target value for it, and λ_1, λ_2 are balancing weights.

Similarly, its gradient can be derived as:

$$\frac{\partial L}{\partial u_1^o} = \frac{2}{N} \left(-u_2^s + \lambda \sum_{v_1^o \in \mathcal{V}_{\text{batch}}} \frac{\tilde{u}_1^{oT} \tilde{v}_1^o}{N} \tilde{v}_1^o \right) + \underbrace{\frac{2\lambda}{N} \left(\frac{1}{\lambda} u_1^o - B \tilde{u}_1^o \right)}_{\text{Add } o \to 0}, \tag{11}$$

where $\tilde{v}=v-\bar{v}$ is the de-centered sample, $\lambda=\frac{2\lambda_1N^2}{c(N-1)^2}$, and $B=\frac{N}{c\lambda(N-1)}(2\lambda_1W'_{\mathrm{diag}}+\frac{\lambda_2}{2}\mathrm{diag}(\mathbbm{1}(\gamma-\mathrm{std}(v_1^o)>0)\odot\mathrm{std}(v_1^o)))$. Here $\mathrm{diag}(x)$ is a matrix with diagonal filled with the vector x, $\mathbbm{1}(\cdot)$ is the indicator function, and \odot denotes element-wise division.

VICReg does not apply any normalization on v, and instead requires the de-center operation and standard deviation term in the loss function. We have verified that it is able to get rid of such terms by employing ℓ_2 normalization

on v (see Table 2(j)). In fact, we have plotted the cosine similarity between the neglected term and $\sum_{v_1^o \in \mathcal{V}_{\mathrm{batch}}} \frac{\tilde{u}_1^{oT} \tilde{v}_1^o}{N} \tilde{v}_1^o$ in Figure 3(d). They are expected to have similar effect on the training because of similar direction. Eq.(11) can be reduced to only the first term without de-center operation.

Unified Gradient. Because v^s and v^o are mathematically equivalent, the gradient form of feature decorrelation family can be unified as:

$$\frac{\partial L}{\partial u_1^o} = \frac{2}{N} \left(-u_2^t + \lambda \sum_{v^o \in \mathcal{V}_{\text{batch}}} \frac{u^{oT} v^o}{N} v_1^o \right), \tag{12}$$

where the first term $-u_2^t$ acts as the positive gradient, the second term $\sum_{v^o \in \mathcal{V}_{\mathrm{batch}}} \left(u^{oT}v^o/N\right)v_1^o$ is the negative gradient, and λ is also a balance factor. The only difference between methods is the subscript for negative coefficient. Feature decorrelation methods actually work in a similar way with other self-supervised methods. The positive and negative gradient come from the diagonal and off-diagonal elements of the correlation matrix.

4. Key Factors in SSL

As we analyzed before, the gradients for different selfsupervised learning methods share a similar formula:

$$\frac{\partial L}{\partial u_1^o} = \nabla L_p + \lambda \nabla L_n,\tag{13}$$

where the gradient consists of three components: the positive gradient ∇L_p , the negative gradient ∇L_n and the balance factor λ . However, there are still differences on the specific form of these three components, and a natural question arises: will the gradient form affect the performance of self-supervised learning? Furthermore, although these methods share similar gradient formula, they usually differ from each other on the type of target branch and the construction of sample set $\mathcal V$. In this section, we shall conduct a thorough comparison between these methods and present the key factors that influence the final performance.

Although previous works have compared their methods with others, the training settings are usually different. To provide a fair comparison, we use a unified training and evaluation setting, in which only the loss function is changed. Our setting mainly follows [8] (see Appendix B).

4.1. Gradient Form

We first explore how much difference the gradient form can make in different methods. For a fair comparison, the target branch adopts momentum encoder for all methods. The effect of target branch type will be discussed in Section 4.2. It should be noted that the we apply momentum encoder in the loss form and derive the corresponding gradients, so some negative gradient forms do not contain v^m .

	Method	Norm	Pos Grad	Balance Factor	Neg Grad	Sample Set	Linear Eval
Co	ntrastive learning methods						
(a) (b)	MoCo [17] SimCLR* [6]	$\begin{array}{c} \ell_2 \\ \ell_2 \end{array}$	$-u_2^m \\ -u_2^m$	1 1	$\frac{\sum_{v^m \in \mathcal{V}_{\text{bank}}} s_v v^m}{\sum_{v^m \in \mathcal{V}_{\text{batch}} \setminus u_1^o} s_v v^m}$	$\mathcal{V}_{ ext{bank}}$ $\mathcal{V}_{ ext{batch}} \setminus u_1^o$	70.0 70.0
As	ymmetric network methods	3					
(c)	BYOL [21]	ℓ_2	-	-	-	-	70.3
(d)	BYOL(DirectPred [28])	ℓ_2	$-W_h^T u_2^m$	$\frac{u_1^{oT}W_h^T u_2^m}{u_1^{oT}(F+\epsilon^2 I)u_1^o}$	$\sum_{v^o \in \mathcal{V}_{\infty}} (\rho_v u_1^{oT} v^o) v^o$ $\sum_{v^o \in \mathcal{V}_{\infty}} (\rho_v u_1^{oT} v^o) v^o$	\mathcal{V}_{∞}	70.2
(e)	-	ℓ_2	$-u_2^m$	100	$\sum_{v^o \in \mathcal{V}_{\infty}} (\rho_v u_1^{oT} v^o) v^o$	\mathcal{V}_{∞}	70.3
Fea	ature decorrelation methods	S					
(f)	Barlow Twins* [34]	BN	$-Au_2^m$	5×10^{-3}	$\sum_{v_1^o, v_2^m \in \mathcal{V}_{\text{batch}}} \frac{u_2^{mT} v_2^m}{N} v_1^o$	$\mathcal{V}_{\mathrm{batch}}$	69.0
(g)	-	BN	$-u_2^m$	5×10^{-3}	$\sum_{v_1^o, v_2^m \in \mathcal{V}_{\text{batch}}} \frac{u_2 v_2}{N} v_1^o$	$\mathcal{V}_{\mathrm{batch}}$	69.7
(h)	-	ℓ_2	$-u_2^m$	50	$\sum_{v_1^o, v_1^m \in V_1} \frac{u_2^{mT} v_2^m}{N} v_1^o$	$\mathcal{V}_{\mathrm{batch}}$	70.0
(i)	VICReg* [1]	-	$-u_2^m$	4×10^{-5}	$\sum_{v_1^o \in \mathcal{V}_{\text{batch}}} \frac{u_1^{oT} v_1^o}{N} v_1^o + \frac{1}{\lambda} u_1^o - B\tilde{u}_1^o$	$\mathcal{V}_{\mathrm{batch}}$	70.0
(j)	-	ℓ_2	$-u_2^m$	25	$\sum_{v_1^o \in \mathcal{V}_{\text{batch}}} \frac{u_1^{oT} v_1^o}{N} v_1^o$	$\mathcal{V}_{\mathrm{batch}}$	69.8

Table 2. Performance comparison for different methods on ImageNet [12]. "Norm" denotes the normalization applied to the representations before loss calculation. "Pos Grad", "Balance Factor" and "Neg Grad" correspond to the components in Eq. (13). Linear evaluation follows the protocol in [8]. *Note that momentum encoder is used for target branch.

Specifically, we first try to compare and simplify the gradient form within each type of method. This can filter out irrelevant elements at early stage and make the comparison more clear. After that we can compare these methods all together. Because the scales of positive and negative gradients can vary a lot during simplification, we search for the best balance factor for each combination.

Simplification for Contrastive Learning. Table 2(ab) report the performance of different contrastive learning methods. Original MoCo [17] is used in Table 2(a). Because momentum encoder is applied to SimCLR [6] in Table 2(b), the second term in Eq.(3) naturally diminishes. These two methods show nearly no differences on the final results.

We also note that SimCLR uses $\mathcal{V}_{\mathrm{batch}}$ rather than $\mathcal{V}_{\mathrm{bank}}$ as in MoCo, but there is only minor difference. This suggests that with proper training setting, larger number of negative samples may not be necessary for good performance.

Simplification for Asymmetric Network. Table 2(c-e) give the simplification results for asymmetric network methods. The original BYOL [21] and the gradient version of BYOL with DirectPred [28] form are presented in Table 2(cd), respectively, whose results are consistent with the conclusion of [28]. SimSiam [8] is not presented here, because its momentum encoder variant is just BYOL.

In Table 2(e) we substitute W_h in the positive gradient with identity matrix, and reduce the dynamic balance factor to a constant scalar. Such replacement does not lead to performance degradation. Therefore, the gradient form of asymmetric network methods can be unified as Table 2(e).

Simplification for Feature Decorrelation. We demonstrate the results of feature decorrelation methods in Table 2(f-j). For Barlow Twins [34], the matrix A in the pos-

itive gradient of Table 2(f) is first substituted with identity matrix in Table 2(g). The results imply that this will not harm the performance. In Table 2(h), batch normalization is then replaced with ℓ_2 normalization, and no accuracy decrease is observed.

For VICReg [1], we report its result in Table 2(i). In Table 2(j), ℓ_2 normalization is applied to the representation, and the $\lambda_1 u_1 - B\tilde{u}_1$ term is removed from negative gradient. Such simplification produces similar result.

In the end, Table 2(hj) only differ in how to calculate negative coefficients. The comparison indicates that similar performances can be obtained. Thus, the gradient form of feature decorrelation methods can be unified as Table 2(j).

Comparison between Different Methods. Finally, we can compare different kinds of methods with their unified gradient form, *i.e.*, Table 2(bej). Among three components of gradient, they share the same positive gradient, the balance factor is searched for the best one, and the only difference is the negative gradient. Table 2 shows that the performance gap between different methods is actually minor (<0.5% points). What's more, asymmetric network methods are similar with feature decorrelation methods on gradient form, but utilize \mathcal{V}_{∞} instead of $\mathcal{V}_{\mathrm{batch}}$. This implies the construction of \mathcal{V} is not vital for self-supervised learning.

4.2. Target Branch Type

The type of target branch is distinct for different methods in their original implementation. In Section 4.1, we adopts momentum encoder for all methods. Now, we study the effect of different target branch types in Table 3. There can be three choices for the target branch: weight-sharing, stopgradient and momentum-encoder. We use the unified form (*i.e.*, Table 2(bej)) as representatives for these three kinds

Pos Grad	Neg Grad	Contrastive Learning Table 2(b)	Asymmetric Network Table 2(e)	Feature Decorrelation Table 2(j)
stop gradient		67.6	67.9	67.6
momentum		70.0	70.2	69.8
momentum	stop gradient	70.1	70.3	69.8

Table 3. Effect of target branch type. We report ImageNet [12] linear evaluation accuracy after 100-epoch pre-training.

of methods, and change the target branch type. Because a symmetric loss is always employed, the weight-sharing and stop-gradient variants of the gradient form are actually the same. We omit the weight-sharing variant for simplicity.

For the stop-gradient target branch type, the results for different self-supervised learning methods are very similar, which is consistent with the conclusion in Section 4.1. For the momentum-encoder target branch type, it can improve the performance of all three kinds of methods with $\sim 2\%$ points compared to the stop-gradient target branch type. This shows that momentum encoder is beneficial for these self-supervised learning methods, and can provide a consistent performance gain.

We further consider which part of gradient the momentum encoder has effect on. To achieve this, we only adopt momentum encoder output for the positive gradient. Table 3 indicates that it's enough to apply momentum encoder to the positive gradient. This suggests that a consistent and slow-updating positive goal may be very important for self-supervised learning.

5. A Concise Gradient Form for SSL

5.1. UniGrad

The comparison between gradients of different methods leads us to find a concise but effective gradient form for self-supervised learning. The proposed gradient, named Uni-Grad, can be represented as

$$\frac{\partial L}{\partial u_1^o} = -u_2^m + \lambda F u_1^o, \tag{14}$$

where $F=\sum_{v^o\in\mathcal{V}_\infty}\rho_vv^ov^{oT}$. Note that this gradient form is exactly the one described in Table 2(e).

To fully understand this gradient, we give analysis through its corresponding object function:

$$L = \mathbb{E}_{u_1, u_2} \left[-\cos(u_1^o, u_2^m) + \frac{\lambda}{2} \sum_{v^o \in \mathcal{V}_{\infty}} \rho_v \cos^2(u_1^o, v^o) \right], \tag{15}$$

where λ is set to 100 as default. The objective function consists of two terms. The first term maximizes the cosine similarity between positive samples, which encourages modeling the invariance with respect to data augmentations. The second term expects the similarity between negative samples close to zero so as to avoid representational collapse.

Relation to Contrastive Learning. Compare to the InfoNCE [26] used in MoCo [7, 17] and SimCLR [6], Uni-Grad expects the similarity with negative samples close to zero to avoid collapse, while the InfoNCE encourages the similarity with negative samples to be lower than that with positive samples as much as possible. Moreover, UniGrad could encode infinite negative samples via a correlation matrix with less memory cost compared to a memory bank.

Relation to Asymmetric Network. Compare to BYOL [21] and SimSiam [8], our method could learn meaningful representations without the need of a predictor, thus gets rid of additional optimization tricks (usually a larger learning rate is needed for the predictor) and potential influence of the design of this predictor. Compare to Direct-Pred [28] with a optimization-free predictor, UniGrad removes the need for SVD decomposition.

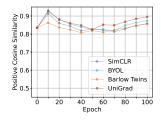
Relation to Feature Decorrelation. Compare to Barlow Twins [34] and VICReg [1], UniGrad could achieve a similar effect to decorrelate different channels without direct optimization of the covariance or cross-correlation matrix (see Figure 2). In addition, our method uses ℓ_2 normalization instead of batch normalization or extra restrictions on the variance of each channel.

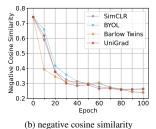
Discussion. Since we have observed close performance achieved by UniGrad and other methods in Table 2, we wonder if the representations learned via various losses could end up with similar properties. In Figure 2, We compare the learning trajectory of different methods from the aspects of the similarity between positive/negative pairs, the k-NN accuracy and the degree of feature decorrelation. We find that there is no significant difference between UniGrad and other methods. The result implies that these methods work in a similar mechanism, which coincides with the comparison of their gradients in Section 4. For instance, SimCLR and BYOL can also learn to decorrelate different channels and Barlow Twins can learn to discriminate positive and negative samples as well. Besides its competitive performance, our method works as a concise version connected to these three kinds of methods without complicated components, such as memory bank and predictor.

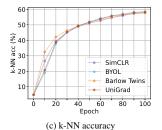
5.2. Application on Data Augmentations

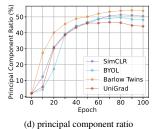
Benefiting from its concise form, UniGrad can be easily extended with commonly used data augmentations [4,5,24, 30, 33, 35] to further boost its performance. As a demonstration, we show how to apply CutMix [24, 33] and multicrop [4,5] to our method below.

CutMix generates new samples by replacing a randomly selected image region with a patch from another image. Given a batch of images, we cut patches from this batch with shuffled order, and paste them onto the original batch. For these mixed images, their positive gradients are calcu-









(a) positive cosine similarity (b) negative c

Figure 2. Learning trajectory for different methods. The metric of principal component ratio is to evaluate feature decorrelation degree. We apply PCA to representations, and count the number of eigenvalues whose cumulative sum first exceeds 90%.

Method	Epoch	Time	Linear Eval
UniGrad	100	38.2h	70.3
UniGrad+CutMix	100	38.2h	71.2
UniGrad+multi-crop	100	114.6h	71.7
UniGrad+CutMix+multi-crop	100	114.6h	72.3

Table 4. Ablation on CutMix and multi-crop.

lated from the normal images and then mixed according to the mixup ratio. F is calculated from normal images only.

Multi-crop samples additional smaller-sized crops to increase the number of views of an image. Specifically, we use 2×224 global views and 6×96 local views, with global scale set to (0.4,1) and local scale set to (0.05,0.4) respectively. For each global view, its positive gradient comes from the other global view. For each local view, its positive samples consist of the average of two global views. F is calculated from global views only.

Ablation Study. We first conduct ablation study to validate the impact of CutMix and multi-crop on UniGrad under the experiments setting described in Section 4. As shown in Table 4, CutMix and multi-crop achieve an improvement of 0.9% and 1.4% respectively, and combining these two strategies together boosts the improvement to 2.0%. We also report the training time in Table 4. The implementation of CutMix only adds negligible training overhead compared to normal training, while multi-crop introduces a relatively heavy training cost. These variants can be used according to the available computational resources.

More Training Epoches. We evaluate the performance of our method with more training epoches. We adopt another set of training setting for faster pretraining (see Appendix B). The linear evaluation setting follows Section 4. Table 5 compares our results with previous methods. UniGrad with CutMix can already surpass other methods that do not use multi-crop. By further employing multi-crop, it shows comparable performance with current state-of-the-art methods. We also transfer the pre-trained model to downstream tasks, including semi-supervised learning on ImageNet [12] and object detection on PASCAL VOC [14] and COCO [25]. Our model is able to achieve competitive results with other leading methods (see Appendix C).

Method	Epoch	Linear Eval
MoCov2 [7]	800	71.1
SimCLR [6]	1000	69.3
BYOL [21]	1000	74.3
SimSiam [8]	800	71.3
Barlow Twins [34]	1000	73.2
VICReg [1]	1000	73.2
DINO (+multi-crop) [5]	800	75.3
TWIST (+multi-crop) [29]	800	75.5
UniGrad+CutMix	800	74.9
UniGrad+CutMix+multi-crop	800	75.5

Table 5. Linear classification on ImageNet [12].

6. Conclusion

In this paper, we present a unified framework for three typical self-supervised learning methods from the perspective of gradient analysis. While previous works appear to be distinct in their loss functions, we demonstrate that they share a similar gradient form. Such form consists of the positive gradient, the negative gradient and the balance factor, which suggests that these methods work in a similar mechanism. We further compare their performances under a fair experiment setting. It's shown that they can deliver similar performances, and momentum encoder is the key factor to boost performance. Finally, we propose UniGrad, a simple but effective gradient form for self-supervised learning. Extensive experiments have shown its effectiveness in linear evaluation and downstream tasks.

Limitations. This work only adopts linear evaluation for performance comparison, while different methods may have a different impact on downstream tasks, *e.g.*, object detection and semantic segmentation. We leave the transfer learning performance comparison for future work.

Potential Negative Societal Impact. This work may inherit the negative impacts of self-supervised learning. Because a large-scale training is usually required, it may consume lots of electricity and cause environmental pollution. This method also learns representations from training dataset and may contain data biases. Future work can seek for a more efficient and unbiased training method.

Acknowledgments The work is supported by the National Key R&D Program of China (2020AAA0105200), Beijing Academy of Artificial Intelligence.

References

- [1] Adrien Bardes, Jean Ponce, and Yann LeCun. Vicreg: Variance-invariance-covariance regularization for self-supervised learning. *arXiv preprint arXiv:2105.04906*, 2021. 1, 2, 3, 5, 6, 7, 8, 13
- [2] Jane Bromley, Isabelle Guyon, Yann LeCun, Eduard Säckinger, and Roopak Shah. Signature verification using a" siamese" time delay neural network. Advances in neural information processing systems, 6, 1993.
- [3] Yue Cao, Zhenda Xie, Bin Liu, Yutong Lin, Zheng Zhang, and Han Hu. Parametric instance classification for unsupervised visual feature learning. In *NeurIPS*, 2020. 2
- [4] Mathilde Caron, Ishan Misra, Julien Mairal, Priya Goyal, Piotr Bojanowski, and Armand Joulin. Unsupervised learning of visual features by contrasting cluster assignments. In *NeurIPS*, 2020. 2, 7
- [5] Mathilde Caron, Hugo Touvron, Ishan Misra, Hervé Jégou, Julien Mairal, Piotr Bojanowski, and Armand Joulin. Emerging properties in self-supervised vision transformers. In *ICCV*, 2021. 2, 3, 7, 8, 15
- [6] Ting Chen, Simon Kornblith, Mohammad Norouzi, and Geoffrey Hinton. A simple framework for contrastive learning of visual representations. In *ICML*, 2020. 1, 2, 4, 6, 7, 8, 11, 12, 14, 15
- [7] Xinlei Chen, Haoqi Fan, Ross Girshick, and Kaiming He. Improved baselines with momentum contrastive learning. *arXiv preprint arXiv:2003.04297*, 2020. 2, 3, 7, 8, 15
- [8] Xinlei Chen and Kaiming He. Exploring simple siamese representation learning. In CVPR, 2021. 1, 2, 3, 4, 5, 6, 7, 8, 14
- [9] Xinlei Chen, Saining Xie, and Kaiming He. An empirical study of training self-supervised vision transformers. arXiv preprint arXiv:2104.02057, 2021.
- [10] Sumit Chopra, Raia Hadsell, and Yann LeCun. Learning a similarity metric discriminatively, with application to face verification. In CVPR, 2005. 2
- [11] ImageNet contributors. Imagenet terms of access. https: //image-net.org/download, 2020. 15
- [12] Jia Deng, Wei Dong, Richard Socher, Li-Jia Li, Kai Li, and Li Fei-Fei. Imagenet: A large-scale hierarchical image database. In CVPR, 2009. 6, 7, 8, 15
- [13] Aleksandr Ermolov, Aliaksandr Siarohin, Enver Sangineto, and Nicu Sebe. Whitening for self-supervised representation learning. In *ICML*, 2021. 2, 3
- [14] Mark Everingham, Luc Van Gool, Christopher KI Williams, John Winn, and Andrew Zisserman. The pascal visual object classes (voc) challenge. In *IJCV*, 2010. **8**, **15**
- [15] Inc. Flickr. Flickr terms & conditions of use. http://aiweb.techfak.uni-bielefeld.de/content/bworld-robot-control-software/, 2020. 15
- [16] Priya Goyal, Piotr Dollár, Ross Girshick, Pieter Noordhuis, Lukasz Wesolowski, Aapo Kyrola, Andrew Tulloch, Yangqing Jia, and Kaiming He. Accurate, large minibatch sgd: Training imagenet in 1 hour. arXiv preprint arXiv:1706.02677, 2017. 14

- [17] Kaiming He, Haoqi Fan, Yuxin Wu, Saining Xie, and Ross Girshick. Momentum contrast for unsupervised visual representation learning. In CVPR, 2020. 1, 2, 3, 6, 7, 11, 14
- [18] Kaiming He, Xiangyu Zhang, Shaoqing Ren, and Jian Sun. Deep residual learning for image recognition. In CVPR, 2016. 14
- [19] Qianjiang Hu, Xiao Wang, Wei Hu, and Guo-Jun Qi. Adco: Adversarial contrast for efficient learning of unsupervised representations from self-trained negative adversaries. In CVPR, 2021. 2
- [20] Tianyu Hua, Wenxiao Wang, Zihui Xue, Yue Wang, Sucheng Ren, and Hang Zhao. On feature decorrelation in selfsupervised learning. In *ICCV*, 2021. 2, 3
- [21] Grill Jean-Bastien, Strub Florian, Altché Florent, Tallec Corentin, Pierre Richemond H., Buchatskaya Elena, Doersch Carl, Bernardo Pires Avila, Zhaohan Guo Daniel, Mohammad Azar Gheshlaghi, Piot Bilal, Kavukcuoglu Koray, Munos Rémi, and Valko Michal. Bootstrap your own latent a new approach to self-supervised learning. In *NeurIPS*, 2020. 1, 2, 4, 6, 7, 8, 14, 15
- [22] Yannis Kalantidis, Mert Bulent Sariyildiz, Noe Pion, Philippe Weinzaepfel, and Diane Larlus. Hard negative mixing for contrastive learning. In *NeurIPS*, 2020. 2
- [23] Junnan Li, Pan Zhou, Caiming Xiong, and Steven CH Hoi. Prototypical contrastive learning of unsupervised representations. In *ICLR*, 2021. 2
- [24] Suichan Li, Dongdong Chen, Yinpeng Chen, Lu Yuan, Lei Zhang, Qi Chu, Bin Liu, and Nenghai Yu. Unsupervised finetuning. arXiv preprint arXiv:2110.09510, 2021. 7
- [25] Tsung-Yi Lin, Michael Maire, Serge Belongie, James Hays, Pietro Perona, Deva Ramanan, Piotr Dollár, and C Lawrence Zitnick. Microsoft coco: Common objects in context. In ECCV, 2014. 8, 15
- [26] Aaron van den Oord, Yazhe Li, and Oriol Vinyals. Representation learning with contrastive predictive coding. arXiv preprint arXiv:1807.03748, 2018. 2, 3, 7
- [27] Pierre H Richemond, Jean-Bastien Grill, Florent Altché, Corentin Tallec, Florian Strub, Andrew Brock, Samuel Smith, Soham De, Razvan Pascanu, Bilal Piot, et al. Byol works even without batch statistics. arXiv preprint arXiv:2010.10241, 2020. 2
- [28] Yuandong Tian, Xinlei Chen, and Surya Ganguli. Understanding self-supervised learning dynamics without contrastive pairs. In *ICML*, 2021. 2, 3, 4, 6, 7, 11, 12
- [29] Feng Wang, Tao Kong, Rufeng Zhang, Huaping Liu, and Hang Li. Self-supervised learning by estimating twin class distributions. *arXiv preprint arXiv:2110.07402*, 2021. 8, 14, 15
- [30] Tongzhou Wang and Phillip Isola. Understanding contrastive representation learning through alignment and uniformity on the hypersphere. In *ICML*, 2020. 2, 7
- [31] Kilian Q Weinberger and Lawrence K Saul. Distance metric learning for large margin nearest neighbor classification. *Journal of machine learning research*, 10(2), 2009. 2
- [32] Yang You, Igor Gitman, and Boris Ginsburg. Scaling sgd batch size to 32k for imagenet training. *arXiv preprint arXiv:1708.03888*, 6:12, 2017. 14

- [33] Sangdoo Yun, Dongyoon Han, Seong Joon Oh, Sanghyuk Chun, Junsuk Choe, and Youngjoon Yoo. Cutmix: Regularization strategy to train strong classifiers with localizable features. In *ICCV*, 2019. 2, 7
- [34] Jure Zbontar, Li Jing, Ishan Misra, Yann LeCun, and Stéphane Deny. Barlow twins: Self-supervised learning via redundancy reduction. In *ICML*, 2021. 1, 2, 3, 4, 6, 7, 8, 12, 14, 15
- [35] Hongyi Zhang, Moustapha Cisse, Yann N Dauphin, and David Lopez-Paz. mixup: Beyond empirical risk minimization. In *ICLR*, 2018. 7
- [36] Rui Zhu, Bingchen Zhao, Jingen Liu, Zhenglong Sun, and Chang Wen Chen. Improving contrastive learning by visualizing feature transformation. In *ICCV*, 2021. 2