

Canonical Voting: Towards Robust Oriented Bounding Box Detection in 3D Scenes

Yang You, Zelin Ye, Yujing Lou, Chengkun Li, Yong-Lu Li, Lizhuang Ma, Weiming Wang*, Cewu Lu* Shanghai Jiao Tong University, China

{qq456cvb, h_e_r_o, louyujing, sjtulck, yonglu_li, ma-lz, wangweiming, lucewu}@sjtu.edu.cn

Abstract

3D object detection has attracted much attention thanks to the advances in sensors and deep learning methods for point clouds. Current state-of-the-art methods like VoteNet regress direct offset towards object centers and box orientations with an additional Multi-Layer-Perceptron network. Both their offset and orientation predictions are not accurate due to the fundamental difficulty in rotation classification. In the work, we disentangle the direct offset into Local Canonical Coordinates (LCC), box scales and box orientations. Only LCC and box scales are regressed, while box orientations are generated by a canonical voting scheme. Finally, an LCC-aware back-projection checking algorithm iteratively cuts out bounding boxes from the generated vote maps, with the elimination of false positives. Our model achieves stateof-the-art performance on three standard real-world benchmarks: ScanNet, SceneNN and SUN RGB-D. Our code is available on https://github.com/qq456cvb/CanonicalVoting.

1. Introduction

With the use of depth cameras and Lidar sensors, 3D object detection is becoming more and more important for real-world scene understanding. Recently, with advances in deep networks for point clouds, several methods [16, 20, 22, 26] have shown state-of-the-art 3D detection results. Among them, the recently proposed VoteNet [16] showed remarkable improvement over previous methods on 3D oriented bounding box detection (rotation around gravity axis).

VoteNet passes the input point cloud through a backbone network and then samples a set of seed points, which generate center votes. These votes are offset, targeted to reach object centers. After that, vote clusters are aggregated through a learned module to generate box orientations and

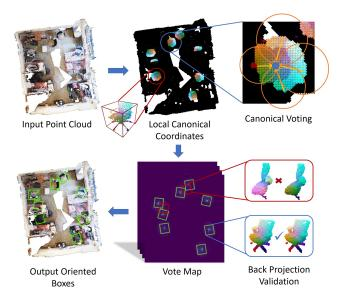


Figure 1. We present a method that regresses Local Canonical Coordinates disentangled from orientations. We leverage a canonical voting module to find possible orientations and object centers. Back projection validation is utilized to further eliminate false positives.

scales. VoteNet resembles with traditional Hough voting in that bounding box centers are proposed in those peaks of votes. However, we find that neither box orientations nor offsets towards object centers are accurately predicted for most points, even with modern 3D sparse convolution techniques [3]. The absolute error of point-wise predicted offsets and box orientations is not even better than random guess in many cases, as shown in Table 1. Though VoteNet proposes a two-stage pipeline and refines the center and orientation in the later stage, the accumulated error cannot be eliminated.

To handle this problem, we disentangle direct offset towards object centers into the following three parts: Local Canonical Coordinates (LCC), box scales and box orientations. First, we estimate **Local Canonical Coordinates** (LCC) and box scales instead of regressing orientations.

^{*}Cewu Lu and Weiming Wang are the corresponding authors. Cewu Lu is member of Qing Yuan Research Institute and MoE Key Lab of Artificial Intelligence, AI Institute, Shanghai Jiao Tong University, China and Shanghai Qi Zhi institute.

	Offset Error	Orientation Error
Direct Regression	0.197	0.806
Random Guess	0.228	0.801

Table 1. Mean absolute error of point wise predicted offsets and orientations, evaluated on ScanNet. We see that direct regression is only slightly better than random guess on offset predictions and worse on orientation predictions.

In LCC, all objects are consistently aligned and centered. In comparison to conventional orientation regression like voteNet, regression of LCC is generally easier because points belonging to the same part of an object are mapped to similar LCCs, no matter how the object rotates. Based on this, our model only needs to solve a task that is similar to part segmentation, for which we have seen great success in recent years [11, 18, 25]. Experiments show that our LCC predictions are far more accurate than direct offset. Therefore, these canonical votes could be directly used without any post-processing step like clustering. Similar ideas on regressing local coordinates have also been explored by previous methods like NOCS [24]. However, it requires an additional Mask-RCNN to do instance segmentation, and then finds a closed-form solution of translation, rotation and scale. This closed-form solution only exists for a single object. If there are multiple instances, no global closed-form solution exists as far as we know.

To solve this problem, we design a **canonical voting** algorithm to find possible object orientations and centers in Euclidean space. Object bounding boxes are proposed by looking at those locations with high votes. However, there will be some votes that accidentally accumulate as false positives. In order to eliminate them, it is crucial to project proposed object coordinates back into canonical space and compare them with LCC predictions. We call this step as **LCC checking with back projection**.

We evaluate our approach on two challenging large-scale 3D scan datasets: ScanNet [4] and SceneNN [9], and one smaller indoor RGB-D dataset: SUN RGB-D [21]. Our approach achieves state-of-the-art performance on ScanNet and SceneNN, with an absolute advance of **9.6** and **5.1** mAP, respectively. It also shows superior performance on SUN RGB-D benchmark. In addition, our experiments show that LCC regression and canonical voting are more robust over direct offset and orientation regression on detecting occluded objects.

To summarize, our contributions are:

- Bypassing orientation regression difficulties through Local Canonical Coordinates and Canonical Voting.
- Devising a back projection validation module to eliminate false positives, achieving high average precision.

 State-of-the-art performance on three 3D bounding box detection benchmarks.

2. Related Work

2.1. 3D Object Detection

There are many previous methods that are able to predict 3D bounding boxes of objects. COG [19] proposes to detect object by capturing contextual relationships among categories and layout. PointPillars [13] utilizes PointNets [18] to learn a representation of point clouds organized in vertical columns (pillars). PointRCNN [20] leverages two stages to do bottom-up 3D proposal generation and further refine these proposals. Frustum PointNet [17] first detects 2D bounding boxes in images and then back projects them into 3D space in order to get 3D bounding boxes. VoteNet [16] and ImVoteNet [15] both utilizes a clustering and voting scheme, though their direct offset predictions are not accurate and need to be refined with another MLP network. PointFusion [26] predicts multiple 3D box hypotheses and their confidences, using the input 3D points as spatial anchors. GSPN [28] generate proposals by reconstructing shapes from noisy observations in a scene. There are also a bunch of instance segmentation methods [6, 12, 27] that predict instances without oriented bounding boxes.

2.2. Voting Methods

Recently, there are several methods that combined deep learning and Hough Voting procedure, for various tasks. VoteNet [16] and ImVoteNet [15] use a PointNet++ [18] backbone and generate votes for each seed point. These votes are then clustered in Euclidean space to form proposals, which are fed into another MLP network to give final detections. PVNet [14] regresses pixel-wise unit vectors pointing to the predefined keypoints and solves a Perspective-n-Point (PnP) problem for pose estimation in RGB images. Zhao et al. [30] parameterizes lines with slopes and biases, and perform Hough transforms to translate deep representations into the parametric domain, in order to detect semantic lines in 2D images. In addition, there are several methods based on point-pair features [5,7] to do a general Hough transform on object 6D poses. They need to sample a quadratic number of point pairs, making them extremely slow in large scenes.

3. Method

3.1. Overview

Figure 2 illustrates our detection pipeline. It can be split into three stages: first, we regress Local Canonical Coordinates, scales and objectness for each scene point, and we explain why it works in comparison to conventional direct offset regression [16]; then a canonical voting algorithm is proposed to generate a vote map on 3D grids; finally, an

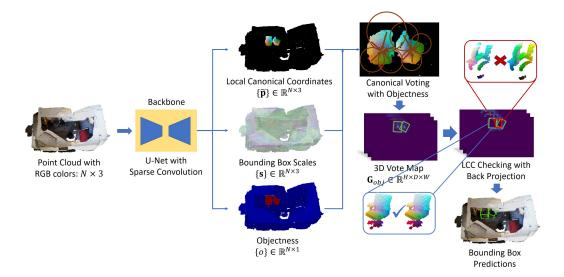


Figure 2. **Our model pipeline.** We first regress Local Canonical Coordinates (LCC), bounding box scales and objectness for each point; then an objectness weighted canonical voting algorithm is conducted to generate votes on 3D grids; finally, an LCC checking module with back projection validation is leveraged to progressively generate bounding boxes from the 3D vote map, which is shown in bird's-eye view.

LCC back projection checking module is leveraged to progressively eliminate false positives and generate bounding boxes. To make it easier to understand, we will first describe the procedure for single-class object prediction and then discuss how it can be extended to multiple classes.

3.2. Regressing Local Canonical Coordinates

Inspired by NOCS [24], we propose to regress Local Canonical Coordinates. Local Canonical Coordinates (LCC), similar to NOCS, is defined as a 3D space contained within a unit cube i.e., $\{x,y,z\} \in [-1,1]$. In LCCs, all the models are consistently aligned and centered. Figure 3 shows an example of LCCs for two chairs.

For each object bounding box, within which LCCs are linked to world coordinates by the bounding box parameters:

$$\begin{split} \mathbf{p} &= \Psi_{\mathbf{s},\alpha,\mathbf{t}}(\tilde{\mathbf{p}}) \\ &= \operatorname{diag}(\mathbf{s}) \cdot \mathbf{R}_y(\alpha) \cdot \tilde{\mathbf{p}} + \mathbf{t} \\ &= \begin{bmatrix} s_x & 0 & 0 \\ 0 & s_y & 0 \\ 0 & 0 & s_z \end{bmatrix} \cdot \begin{bmatrix} \cos(\alpha) & 0 & -\sin(\alpha) \\ 0 & 1 & 0 \\ \sin(\alpha) & 0 & \cos(\alpha) \end{bmatrix} \cdot \tilde{\mathbf{p}} + \begin{bmatrix} t_x \\ t_y \\ t_z \end{bmatrix}, \end{split}$$

where $\mathbf{p} \in \mathbb{R}^3$ is world coordinates and $\tilde{\mathbf{p}} \in \mathbb{R}^3$ is Local Canonical Coordinates (LCC). $\mathbf{s} = [s_x, s_y, s_z]^T$ are bounding box scales, α is the heading angle of the bounding box around gravity axis, which is y-axis in our coordinate system. We follow previous works [16] and only consider the heading angle around the gravity axis. Nonetheless, our model can be applied to full 3D rotations, showing an advancement on current 6D pose estimation benchmarks, with more details

in our supplementary. $\mathbf{t} = [t_x, t_y, t_z]^T$ are bounding box centers. $\mathbf{R}_y(\cdot)$ is an operator that generate a rotation matrix around y-axis given the heading angle.

Every point of an object in world coordinates can be transformed uniquely to LCC by Equation 1. In the following sections, we will denote Equation 1 as $\mathbf{p} = \Psi_{\mathbf{s},\alpha,\mathbf{t}}(\tilde{\mathbf{p}})$.

Then, we regress LCCs and bounding box scales for each point on objects. Specifically, given a point cloud $\{\mathbf{p}_i\}_{i=1}^N$, we point-wise predict $\mathbf{s}_i, \tilde{\mathbf{p}}_i$, with the following loss:

$$L_{reg} = \sum_{j=1}^{|\{B_j\}|} \sum_{i=1}^{N} (\|\mathbf{s}_j^* - \mathbf{s}_i\| + \|\Psi_{\mathbf{s}_j^*, \alpha_j^*, \mathbf{t}_j^*}^{-1}(\mathbf{p}_i) - \tilde{\mathbf{p}}_i\|)$$

$$\cdot \mathbb{1}(\mathbf{p}_i \text{ on object } j\text{'s surface}), \tag{2}$$

where \mathbf{s}_{j}^{*} , α_{j}^{*} , \mathbf{t}_{j}^{*} are ground truth scale, heading angle and translation parameters of bounding box B_{j} , respectively. \mathbf{p}_{i} on object j's surface indicates whether the point \mathbf{p}_{i} is on the surface of the object j with bounding box B_{j} .

It is worth mentioning that our LCC representation is invariant under rotations, while direct offsets are not. We do not predict rotations α_i and object centers \mathbf{t}_i , as these two parameters will be generated from the canonical voting stage described in the next section.

Why Local Canonical Coordinates? At a first glance, it seems that LCCs are indirect and hard to predict. However, this is not the case. Take a 2D image with rotations as an example as shown in Figure 4, and suppose we would like to output direct offsets/LCCs for each pixel with 2D convolutional networks. In the left of Figure 4, we see how direct

offset regression works: each local pattern is mapped into its corresponding direction. When the image rotates, different parts of the duck are mapped to the same output offset (indicated by the same color), since direct offset does not "go with" rotation. This makes it tough to identify different offsets based on such divergent input patterns. In contrast, we can see how LCC regression works from the right of Figure 4: no matter how the image rotates, patterns that belong to the same part (e.g. beak) are always mapped to the same LCC in canonical pose. This makes it easier to learn the relationship between inputs and outputs. The network only needs to classify different parts (with a few of rotated versions) of the object in order to output corresponding LCCs.

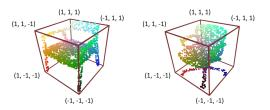


Figure 3. The Local Canonical Coordinate (LCC) space. RGB colors indicate the (x, y, z) positions in the LCC.

Object Symmetry Our LCC representation would result in large errors for symmetric objects (e.g. tables, trash bins) as it is defined for a single orientation. To resolve this, we follow the common practice [8,23,24] by using a variant of loss function. We calculate the loss L_{reg} for all symmetric reflections of an object, and then take the *minimum* of them.

3.3. Canonical Voting with Objectness

Next, we propose a canonical voting algorithm that produces a vote map indicating the likelihood of the existence of any object. In order to filter out those votes from points that do not belong to any objects, an additional objectness score $o_i \in [0,1]$ is predicted for each point, optimized by Cross Entropy loss with ground-truth objectness $o_i^* \in \{0,1\}$. $o_i^* = 1$ if points are on any instance; $o_i^* = 0$ otherwise.

Once we have \mathbf{s}_i , $\tilde{\mathbf{p}}_i$, o_i , every point votes to its corresponding bounding box center, for every possible orientation. To accumulate votes, we discretize continuous Euclidean space into grids $\mathbf{G}_{obj} \in \mathbb{R}^{H \times D \times W}$, where H, D, W is determined by a predefined grid interval τ and the extent of input point clouds. Two additional grids $\mathbf{G}_{rot} \in \mathbb{R}^{H \times D \times W}$, $\mathbf{G}_{scale} \in \mathbb{R}^{H \times D \times W \times 3}$ are leveraged to capture voted heading angles and box scales, respectively. Details are given in Algorithm 1 and this step is visualized in Figure 5.

In line 4 of Algorithm 1, we generate possible point offset to object center without considering rotations. Since every object is considered to be rotated along gravity direction, we rotate the offset for every possible rotation in line 6

Algorithm 1 Canonical voting process.

- 1: **Input**: For each point i = 1, ..., N, scale \mathbf{s}_i , LCC $\tilde{\mathbf{p}}_i$, objectness o_i , world coordinate \mathbf{p}_i .
- 2: **Output**: Accumulated votes for objectness G_{obj} , rotation G_{rot} and scale G_{scale} .
- 3: **for** i = 1, ..., N **do**
- 4: $\mathbf{v}_i = \mathbf{s}_i * \tilde{\mathbf{p}}_i$, where * is element-wise product.
- 5: **for** j = 1, ..., K **do**
- 6: Find possible orientation $r_j = \frac{j}{K} * 2\pi$.
- 7: Find possible center $\bar{\mathbf{p}}_i = \mathbf{p}_i \mathbf{R}_v(r_i) \cdot \mathbf{v}_i$.
- 8: Find $\bar{\mathbf{p}}_i$'s $2^3 = 8$ discrete grid neighborhoods \mathcal{N} .
- 9: Add o_i to \mathcal{N} on \mathbf{G}_{obj} with trilinear interpolation.
- 10: Add $o_i \cdot r_j$ to \mathcal{N} on \mathbf{G}_{rot} with trilinear interpolation.
- 11: Add $o_i \cdot \mathbf{s_i}$ to \mathcal{N} on \mathbf{G}_{scale} with trilinear interpolation
- 12: end for
- 13: **end for**
- 14: Normalize rotation and scale by element-wise division: $\mathbf{G}_{rot} = \frac{\mathbf{G}_{rot}}{\mathbf{G}_{obj}}, \mathbf{G}_{scale} = \frac{\mathbf{G}_{scale}}{\mathbf{G}_{obj}}.$

up to a predefined resolution K. In line 7, possible object centers are found by inverting Equation 1. Then a vote will be accumulated in a predefined grid through trilinear interpolation. Finally, the voted heading angle map and scale map are weighted by objectness in line 14. 120 possible rotations are tested for each point, and the algorithm is highly paralleled and implemented on GPU. This step is linear in the number of points, and it generally runs within 30ms.

Every Point is a First-class Citizen Every single point participates in the canonical voting process in our model. As a consequence, our model is more robust than previous methods on detecting occluded objects, as each point would generate a vote. In contrast, previous two-stage methods like VoteNet generate proposals by clustering or sub-sampling, where occluded objects are more likely to be missed.

3.4. Iterative Bounding Box Generation

LCC Checking with Back Projection Because of the exhaustive orientation search in canonical voting process, there will be some false peaks in the resulting vote map \mathbf{G}_{obj} , as shown in Figure 6. In order to eliminate them, we leverage an LCC checking process with back projection. Specifically, we first generate a bounding box candidate according to the peak of \mathbf{G}_{obj} , \mathbf{G}_{rot} and \mathbf{G}_{scale} . Then, we back project original points into Local Canonical Coordinates $\tilde{\mathbf{p}}'$ according to the current candidate bounding box. Finally, we check whether the projected LCCs $\tilde{\mathbf{p}}'$ are consistent with dense LCC predictions $\tilde{\mathbf{p}}$ of the network. If the candidate box is placed wrongly, then its orientation will be inaccurate and the projected LCCs will be inconsistent with those of network predictions. This is described in Algorithm 2.

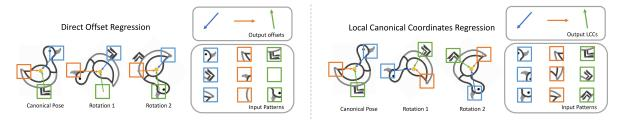


Figure 4. An illustration on why LCC works better than direct offset regression. Left: direct offset regression maps different parts of the object to the same output offsets. Right: LCC regression maps the same part to the same LCC in canonical pose, regardless of the rotation. Therefore, it is easier for a network to regress LCCs by doing a part segmentation task. Image from Clipart Library.

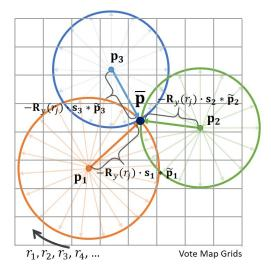


Figure 5. Canonical Voting Process in Bird's-eye view. For each point, we estimate its LCC $\tilde{\mathbf{p}}$ and bounding box scales \mathbf{s} . Then for each possible bounding box orientations $r_1, r_2, r_3, r_4, \ldots$, we generate a vote towards the box center \mathbf{p} by subtracting rotated $\mathbf{s} * \tilde{\mathbf{p}}$ from its world coordinate \mathbf{p} . As last, these votes are accumulated in a predefined 3D grid by trilinear interpolation.

In Algorithm 2, from line 4 to line 6, a bounding box center is proposed greedily from the peaks in G_{obj} , which is repeated until the vote count is below some threshold δ . Then we read the scale and heading angle at the corresponding location of G_{scale} and G_{rot} , and the world coordinate of bounding box center is retrieved by converting discrete grid index to continuous coordinate.

Next, we back project all the points back into LCCs $\tilde{\mathbf{p}}'$ according to the current candidate bounding box in line 13. If $\tilde{\mathbf{p}}'$ is within the proposed bounding box, we set its vote count to 0 in \mathbf{G}_{obj} , so that it will never be detected again. Afterwards, two additional validation steps are leveraged to filter out those false positives. The first is to check if there are enough positive points (with probability β) within the bounding box, and the other is to check whether the back projected LCCs $\tilde{\mathbf{p}}'$ are consistent with network LCC predictions

Algorithm 2 Bounding Box Generation with LCC Back Projection Checking.

```
1: Input: Accumulated votes for objectness G_{obj}, rotation
      \mathbf{G}_{rot} and scale \mathbf{G}_{scale}; for i = 1, \dots, N, scale \mathbf{s}_i, LCC
       \tilde{\mathbf{p}}_i, objectness o_i, point \mathbf{p}_i.
 2: Output: Predicted bounding box set B.
 3: Initialize \mathbf{B} = \{\}.
 4: while True do
           [h, d, w]^T = \operatorname{argmax}(\mathbf{G}_{obj}).
 5:
          if G_{obj}[h,d,w] < \delta then
 6:
 7:
               break
 8:
           end if
           Convert grid index [h, d, w]^T to world coordinate t.
 9:
           \mathbf{s} := \mathbf{G}_{scale}[h, d, w], \, \alpha := \mathbf{G}_{rot}[h, d, w].
10:
           err := 0, pos := 0, cnt := 0, o_{sum} := 0.
11:
           for i = 1, \ldots, N do
12:
               \begin{array}{l} \text{Let } \tilde{\mathbf{p}}_i' = \Psi_{\mathbf{s},\alpha,\mathbf{t}}^{-1}(\mathbf{p}_i). \\ \text{if } -1 < \tilde{\mathbf{p}}_i' < 1 \text{ then} \end{array}
13:
14:
                   cnt := cnt + 1.
15:
16:
                   Convert world coordinate \mathbf{p}_i to grid index
                    [h_i, d_i, w_i]^T.
                    \mathbf{G}_{obj}[h_i, d_i, w_i] := 0.
17:
                   if o_i > 0.3 then
18:
19:
                        pos := pos + 1.
20:
                        o_{sum} := o_{sum} + o_i.
                        err := err + o_i \cdot ||\tilde{\mathbf{p}}_i - \tilde{\mathbf{p}}_i'||_2.
21:
                   end if
22:
               end if
23:
24:
          \begin{array}{l} \textbf{if } pos > \beta \cdot cnt \text{ and } \frac{err}{o_{sum}} < \gamma \textbf{ then} \\ \text{Add bounding box } \left\{ \mathbf{s}, \alpha, \mathbf{t} \right\} \text{ to } \mathbf{B}. \end{array}
25:
26:
           end if
27:
28: end while
```

 $\tilde{\mathbf{p}}$ in line 21. This process is visualized in Figure 6.

3.5. Extension to Multiple Classes

Extension to multiple classes is quite straight-forward. In addition to scale \mathbf{s}_i , LCC $\tilde{\mathbf{p}}_i$ and objectness o_i , a per-point class score c_i is predicted, trained with cross entropy loss.

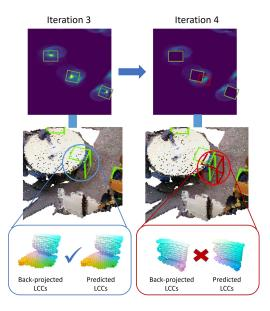


Figure 6. LCC Checking with Back Projection Module. LCC coordinates are visualized as RGB colors. At iteration 3, three true positive (in green) boxes for (partial) chairs are generated. When their coordinates are back projected to LCCs, they are consistent with network predictions. At iteration 4, due to the exhaustive orientation search in the canonical voting process, there is a false positive box (in red). It is eliminated by comparing the LCCs backprojected by the candidate box and those from network predictions.

The bounding box generation algorithm is almost identical to Algorithm 2, except that we determine the class with the majority votes of points within the bounding box.

4. Experiments

4.1. Experimental Setup

Dataset ScanNet is a richly annotated dataset of 3D reconstructed meshes of indoor scenes. Since original ScanNet does not provide amodal or oriented bounding box annotation, we use the oriented bounding box labels provided by Scan2CAD [1], where they annotate 14K+ oriented object bounding boxes for all 1506 scenes in ScanNet. Scan2CAD contains 9 common categories with rotation-aligned models.

SceneNN [9] is an RGB-D scene dataset consisting of 100 scenes. We follow [10] to evaluate on 76 scenes with orientated bounding box annotations. We directly transfer the model trained on ScanNet in order to see its generalization ability. Categories that appear in both SceneNN and ScanNet are reported.

SUN RGB-D [21] is a single-view RGB-D dataset for scene understanding. It consists of 5K RGB-D training images annotated with oriented 3D bounding boxes for 37 object categories. We follow a standard evaluation protocol and report performance on the 10 most common categories.

Compared Methods We compare with a number of prior methods on 3D bounding box estimation: PointFusion [26], GSPN [28], F-PointNet [17], VoteNet [16], H3DNet [29] and BRNet [2]. Note that both PointFusion and F-PointNet require additional 2D corresponding images, which are not annotated by [10] on SceneNN. Therefore, only GSPN, VoteNet and H3DNet results are reported on SceneNN. DSS [22] and COG [19] are also reported on SUN RGB-D.

Evaluation Metrics Evaluation metric is average precision with 3D bounding box IoU under various thresholds. We also find that our network performs better when trained separately for each category, due to the similarity of LCCs within each category. Therefore, we report results under two settings: separate training for each category and joint training for all categories.

Implementation Details Our detection pipeline takes an RGB point cloud as input. To augment data, we follow the same strategy as [1] so that point clouds are rotated around gravity direction four times (90° increments with 20° random jitter). We follow the common practice to discretize point clouds into voxels with grid size 0.03 and adopt 3D Minkowski convolution networks with a similar structure as ResNet34. The output size is 7NC + 1, consisting 3NC scales, 3NC LCC coordinates, NC + 1 class scores including backgrounds. We train the network from scratch with Adam optimizer, batch size 3 with an initial learning rate of 0.001. We set $\beta = 0.2$, $\gamma = 0.3$, $\delta = 60$ in Algorithm 2, and use heading angle directions $(cos(\alpha), sin(\alpha))$ rather than raw heading angle α . Non-Maximum-Suppression with threshold 0.3 is leveraged on generated bounding boxes.

SUN RGB-D dataset does not provide segmentation labels but bounding boxes for each individual object. In order to train the objectness score, we consider all the points in a slightly enlarged (i.e., 1.2×) bounding box belong to this object. Furthermore, because of the limited data (i.e., single RGB-D frames compared to multi-view reconstructed scenes in ScanNet), the generated vote map is not accurate enough. To solve this problem, instead of a deterministic bounding box generation procedure, we sample multiple box candidates with probability proportional to the vote map, and then leverage a refinement module to further refine these bounding boxes. For more details of this architecture, we refer the reader to the supplementary.

4.2. Evaluation on ScanNet and SceneNN

We first report performance of our model on ScanNet validation set under two training settings: separately trained for each category and trained jointly for all categories. The results are listed in Table 2. Our model outperforms previous methods under both training settings on Scan2CAD benchmark. It has an improvement of 3.3 mAP when trained

	Trashbin	Bathtub	Bookshelf	Cabinet	Chair	Display	Sofa	Table & Desk	Others	mAP ₅₀
PointFusion [26]	4.5/-	6.2/-	4.6/-	5.3/-	25.1/-	0.6/-	3.8/-	3.1/-	6.6/-	6.6/-
GSPN [28]	0.9/-	5.4/-	0.0/-	0.5/-	16.8/-	0.2/-	14.2/-	5.1/-	0.1/-	4.8/-
F-PointNet [17]	0.0/2.3	7.9/9.2	3.8/6.9	12.8/14.7	39.3/34.1	0.0/1.2	16.9/15.6	9.9/11.7	4.4/6.6	10.6/11.4
VoteNet [16]	2.3/5.2	7.4/9.8	0.0/0.1	1.9/4.4	52.1/71.0	1.4 /0.1	2.5/0.5	17.0/10.2	8.5/6.4	10.3/11.9
H3DNet [29]	2.4/1.5	10.5 /3.2	1.1/0.5	9.8/4.4	23.7/28.7	0.2/0.0	23.7/3.2	31.5 /5.8	6.0/3.6	12.1/5.7
BRNet [2]	0.9/0.1	1.4/0.0	0.2/0.0	1.8/0.1	48.5/10.3	0.0/0.0	1.5/0.2	10.5/3.4	10.1 /2.7	8.3/1.9
Ours	0.5/32.6	0.5/6.9	14.2/8.9	17.0/15.2	57.6/75.5	0.1/0.0	39.5/31.3	3.2/ 23.9	6.4/0.3	15.4/21.7

Table 2. **3D oriented instance bounding box detection results on ScanNet val set, with Scan2CAD labels.** Results under both joint and separate training settings are reported, separated by slashes.

	Table & Desk	Chair	Cabinet	Sofa	Display	mAP ₅₀
GSPN [28]	8.4/-	34.6/-	0.2/-	9.8/-	0.0/-	10.6/-
VoteNet [16]	24.8 /27.3	65.2/78.0	1.5/1.0	15.4/2.4	0.7 /0.0	21.5 /21.7
H3DNet [29]	12.1/7.4	29.4/38.2	0.8/0.7	10.5/14.8	0.0/0.0	10.6/12.2
BRNet [2]	17.3/5.2	58.3/13.3	0.4/0.0	0.8/0.1	0.0/0.0	15.4/3.7
Ours	11.9/43.4	68.1/79.6	2.5/2.2	22.8 /8.8	0.0/0.0	21.1/ 26.8

Table 3. 3D oriented instance bounding box detection results on SceneNN. Our model achieves the highest mAP_{50} .

jointly and **9.8** mAP when trained separately for each category. Our model outperforms baseline methods on Trashbin by **28.1** AP, Sofa by **15.8** AP, which is a large margin. Our model achieves even better performance when trained separately because it could benefit from Local Canonical Coordinate definitions that are similar and consistent in each category (Figure 3). In contrast, previous methods do not gain much or even perform worse when training separately.

Then we report our model's performance by directly evaluating on SceneNN dataset with network trained on ScanNet. The results are listed in Table 3. Our method achieves highest mAP with good generalization ability. Some qualitative results in cluttered scenes are demonstrated in Figure 8.

4.3. Evaluation on SUN RGB-D

Next, we evaluate on SUN RGB-D dataset, which contains single RGB-D frames instead of complete 3D scans. Quantitative results are listed in Table 4, where our method also achieves state-of-the-art performance. All the compared methods are trained and evaluated jointly. With the help of our proposed canonical voting module, we are able to get higher mAP_{50} . This demonstrates that the voting center sampled from our vote map is more accurate than that of a simple Farthest Point Sampling (FPS) module.

4.4. Detailed Analysis

Robustness on Occluded/Partial Objects As we explained in Section 3.3, each individual point is a first-class citizen, which has an advantage over previous methods on detecting occluded or partial objects, as these objects usually

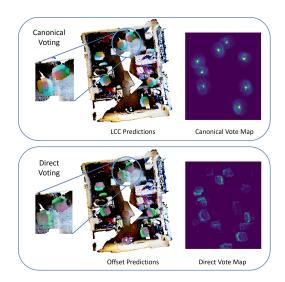


Figure 7. LCC regression accumulates votes much better than direct offset regression. LCC/offset predictions are visualized as RGB color tuples. In the top, we see that with LCC predictions, object centers are aggregated with good locality. On the contrary, direct offsets are not distinguishable on xz-plane (perpendicular to gravity axis) and object centers fail to accumulate with voting.

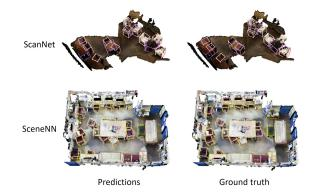


Figure 8. Qualitative results on ScanNet and SceneNN.

contain fewer points and any clustering or sub-sampling step would miss them by chance. To quantitatively illustrate this,

	mAP_{25}	mAP_{50}
DSS [22]	42.1	-
COG [19]	47.6	-
F-PointNet [17]	54.0	-
VoteNet [16]	57.7	32.9
H3DNet [29]	60.1	39.0
BRNet [2]	61.1	43.7
Ours	61.3	44.3

Table 4. Quantitative comparison on SUN RGB-D.

we define a *partial index* to be the number of points on an object, normalized by its bounding box volume. Intuitively, when an object has a small partial index, it is more likely to be occluded as fewer points are visible. We quantize these partial indexes into integers from 1 to 10, and plot the average recall for each discrete index, shown in Figure 9. Our method gives higher AR_{50} on severely occluded objects.

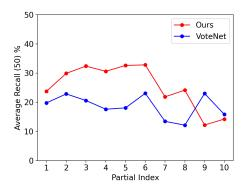


Figure 9. Average Recall₅₀ comparison for partially occluded **objects.** Our method is better on those partial/occluded objects.

LCC + Canonical Voting vs. Direct Offset + Voting We compare with our method with a baseline that implements the direct offset prediction and naive voting algorithm. Qualitative results are demonstrated in Figure 7. Our model predicts LCCs accurately, and these LCCs can be directly utilized to vote in Euclidean space. On the contrary, direct offset predictions are inaccurate and fail to accumulate in Euclidean space. Quantitative results are listed in Table 5.

How Does Back Projection Validation Help In Table 5, we show the effectiveness of our LCC checking module with back projection. Without back projection, mAP experiences a large drop on both ScanNet and SceneNN datasets.

Effect of Objectness Objectness filters out many unlikely votes at the first stage. Here, we compare with a baseline

algorithm where every point votes with weight one.

	ScanNet	SceneNN
Ours (direct voting)	0.0	0.0
Ours (no back projection check)	8.1	10.0
Ours (no objectness)	12.2	21.4
Ours (final)	21.7	26.8

Table 5. Ablation study results, evaluated by mAP₅₀, with separate models. Results reported on ScanNet.

Decoupled Orientation/Translation Error and Running Time The running time and decoupled orientation/translation error of all compared methods are listed in Table 6. Our method outperforms previous methods by a large margin in terms of orientation error.

	Ori. Error(°)	Trans. Error(m)	Proc. Time(s)	mAP_{50}
PointFusion [26]	77.3	0.07	0.23	6.6
F-PointNet [17]	62.5	0.09	0.46	10.6
VoteNet [16]	76.2	0.05	0.43	10.3
H3DNet [29]	65.4	0.03	0.78	12.1
BRNet [2]	79.1	0.05	0.47	8.3
Ours	10.8	0.05	0.32	15.4

Table 6. Decoupled rotation/translation error (for mAP $_{50}$) and running time analysis on ScanNet with joint models. Running time is reported on i9-7900X CPU with 1080Ti GPU.

5. Conclusion

In this work, we propose a new method for robust oriented bounding box detection in large scale 3D scenes. We regress Local Canonical Coordinates (LCC) instead of direct offsets. Bounding box orientations are generated by Canonical Voting. LCC checking with back projection is leveraged to eliminate false positives. Results show that our model achieves state-of-the-art performance.

6. Acknowledgements

This work was supported by the National Key Research and Development Project of China (No. 2021ZD0110700), the National Natural Science Foundation of China under Grant 51975350, Shanghai Municipal Science and Technology Major Project (2021SHZDZX0102), Shanghai Qi Zhi Institute, and SHEITC (2018-RGZN-02046). This work was also supported by the Shanghai AI development project (2020-RGZN-02006) and "cross research fund for translational medicine" of Shanghai Jiao Tong University (zh2018qnb17, zh2018qna37, YG2022ZD018).

References

- [1] Armen Avetisyan, Manuel Dahnert, Angela Dai, Manolis Savva, Angel X. Chang, and Matthias Niessner. Scan2cad: Learning cad model alignment in rgb-d scans. In *The IEEE Conference on Computer Vision and Pattern Recognition (CVPR)*, June 2019. 6
- [2] Bowen Cheng, Lu Sheng, Shaoshuai Shi, Ming Yang, and Dong Xu. Back-tracing representative points for voting-based 3d object detection in point clouds. In *Proceedings of the IEEE/CVF Conference on Computer Vision and Pattern Recognition*, pages 8963–8972, 2021. 6, 7, 8
- [3] Christopher Choy, Jun Young Gwak, and Silvio Savarese. 4d spatio-temporal convnets: Minkowski convolutional neural networks. In Proceedings of the IEEE Conference on Computer Vision and Pattern Recognition, pages 3075–3084, 2019.
- [4] Angela Dai, Angel X Chang, Manolis Savva, Maciej Halber, Thomas Funkhouser, and Matthias Nießner. Scannet: Richlyannotated 3d reconstructions of indoor scenes. In *Proceedings of the IEEE Conference on Computer Vision and Pattern Recognition*, pages 5828–5839, 2017. 2
- [5] Bertram Drost, Markus Ulrich, Nassir Navab, and Slobodan Ilic. Model globally, match locally: Efficient and robust 3d object recognition. In 2010 IEEE computer society conference on computer vision and pattern recognition, pages 998–1005. Ieee, 2010. 2
- [6] Lei Han, Tian Zheng, Lan Xu, and Lu Fang. Occuseg: Occupancy-aware 3d instance segmentation. In *Proceedings* of the IEEE/CVF Conference on Computer Vision and Pattern Recognition, pages 2940–2949, 2020. 2
- [7] Stefan Hinterstoisser, Vincent Lepetit, Naresh Rajkumar, and Kurt Konolige. Going further with point pair features. In European conference on computer vision, pages 834–848. Springer, 2016. 2
- [8] Tomas Hodan, Daniel Barath, and Jiri Matas. Epos: estimating 6d pose of objects with symmetries. In *Proceedings of the IEEE/CVF conference on computer vision and pattern recognition*, pages 11703–11712, 2020. 4
- [9] Binh-Son Hua, Quang-Hieu Pham, Duc Thanh Nguyen, Minh-Khoi Tran, Lap-Fai Yu, and Sai-Kit Yeung. Scenenn: A scene meshes dataset with annotations. In 2016 Fourth International Conference on 3D Vision (3DV), pages 92–101. IEEE, 2016. 2, 6
- [10] Binh-Son Hua, Minh-Khoi Tran, and Sai-Kit Yeung. Point-wise convolutional neural networks. In *Proceedings of the IEEE Conference on Computer Vision and Pattern Recognition*, pages 984–993, 2018. 6
- [11] Qiangui Huang, Weiyue Wang, and Ulrich Neumann. Recurrent slice networks for 3d segmentation of point clouds. In *Proceedings of the IEEE Conference on Computer Vision and Pattern Recognition*, pages 2626–2635, 2018. 2
- [12] Li Jiang, Hengshuang Zhao, Shaoshuai Shi, Shu Liu, Chi-Wing Fu, and Jiaya Jia. Pointgroup: Dual-set point grouping for 3d instance segmentation. In *Proceedings of the IEEE/CVF Conference on Computer Vision and Pattern Recognition*, pages 4867–4876, 2020. 2

- [13] Alex H Lang, Sourabh Vora, Holger Caesar, Lubing Zhou, Jiong Yang, and Oscar Beijbom. Pointpillars: Fast encoders for object detection from point clouds. In *Proceedings of the IEEE Conference on Computer Vision and Pattern Recogni*tion, pages 12697–12705, 2019. 2
- [14] Sida Peng, Yuan Liu, Qixing Huang, Xiaowei Zhou, and Hujun Bao. Pvnet: Pixel-wise voting network for 6dof pose estimation. In *Proceedings of the IEEE Conference on Com*puter Vision and Pattern Recognition, pages 4561–4570, 2019.
- [15] Charles R Qi, Xinlei Chen, Or Litany, and Leonidas J Guibas. Imvotenet: Boosting 3d object detection in point clouds with image votes. In *Proceedings of the IEEE/CVF Conference on Computer Vision and Pattern Recognition*, pages 4404–4413, 2020.
- [16] Charles R Qi, Or Litany, Kaiming He, and Leonidas J Guibas. Deep hough voting for 3d object detection in point clouds. In Proceedings of the IEEE International Conference on Computer Vision, pages 9277–9286, 2019. 1, 2, 3, 6, 7, 8
- [17] Charles R Qi, Wei Liu, Chenxia Wu, Hao Su, and Leonidas J Guibas. Frustum pointnets for 3d object detection from rgb-d data. In *Proceedings of the IEEE conference on computer* vision and pattern recognition, pages 918–927, 2018. 2, 6, 7, 8
- [18] Charles R Qi, Hao Su, Kaichun Mo, and Leonidas J Guibas. Pointnet: Deep learning on point sets for 3d classification and segmentation. In *Proceedings of the IEEE Conference* on Computer Vision and Pattern Recognition, pages 652–660, 2017. 2
- [19] Zhile Ren and Erik B Sudderth. Three-dimensional object detection and layout prediction using clouds of oriented gradients. In *Proceedings of the IEEE Conference on Computer Vision and Pattern Recognition*, pages 1525–1533, 2016. 2, 6, 8
- [20] Shaoshuai Shi, Xiaogang Wang, and Hongsheng Li. Pointrcnn: 3d object proposal generation and detection from point cloud. In *Proceedings of the IEEE Conference on Computer Vision and Pattern Recognition*, pages 770–779, 2019. 1, 2
- [21] Shuran Song, Samuel P Lichtenberg, and Jianxiong Xiao. Sun rgb-d: A rgb-d scene understanding benchmark suite. In *Proceedings of the IEEE conference on computer vision and pattern recognition*, pages 567–576, 2015. 2, 6
- [22] Shuran Song and Jianxiong Xiao. Deep sliding shapes for amodal 3d object detection in rgb-d images. In *Proceedings* of the IEEE Conference on Computer Vision and Pattern Recognition, pages 808–816, 2016. 1, 6, 8
- [23] Chen Wang, Danfei Xu, Yuke Zhu, Roberto Martín-Martín, Cewu Lu, Li Fei-Fei, and Silvio Savarese. Densefusion: 6d object pose estimation by iterative dense fusion. In *Proceedings of the IEEE Conference on Computer Vision and Pattern Recognition*, pages 3343–3352, 2019. 4
- [24] He Wang, Srinath Sridhar, Jingwei Huang, Julien Valentin, Shuran Song, and Leonidas J Guibas. Normalized object coordinate space for category-level 6d object pose and size estimation. In *Proceedings of the IEEE Conference on Com*puter Vision and Pattern Recognition, pages 2642–2651, 2019. 2, 3, 4

- [25] Wenxuan Wu, Zhongang Qi, and Li Fuxin. Pointconv: Deep convolutional networks on 3d point clouds. In *Proceedings* of the IEEE Conference on Computer Vision and Pattern Recognition, pages 9621–9630, 2019. 2
- [26] Danfei Xu, Dragomir Anguelov, and Ashesh Jain. Pointfusion: Deep sensor fusion for 3d bounding box estimation. In Proceedings of the IEEE Conference on Computer Vision and Pattern Recognition, pages 244–253, 2018. 1, 2, 6, 7, 8
- [27] Bo Yang, Jianan Wang, Ronald Clark, Qingyong Hu, Sen Wang, Andrew Markham, and Niki Trigoni. Learning object bounding boxes for 3d instance segmentation on point clouds. In *Advances in Neural Information Processing Systems*, pages 6740–6749, 2019. 2
- [28] Li Yi, Wang Zhao, He Wang, Minhyuk Sung, and Leonidas J Guibas. Gspn: Generative shape proposal network for 3d instance segmentation in point cloud. In *Proceedings of the IEEE conference on computer vision and pattern recognition*, pages 3947–3956, 2019. 2, 6, 7
- [29] Zaiwei Zhang, Bo Sun, Haitao Yang, and Qixing Huang. H3dnet: 3d object detection using hybrid geometric primitives. In *European Conference on Computer Vision*, pages 311–329. Springer, 2020. 6, 7, 8
- [30] Kai Zhao, Qi Han, Chang-Bin Zhang, Jun Xu, and Ming-Ming Cheng. Deep hough transform for semantic line detection. IEEE Transactions on Pattern Analysis and Machine Intelligence, 2021. 2