**GyF** 

This CVPR paper is the Open Access version, provided by the Computer Vision Foundation. Except for this watermark, it is identical to the accepted version; the final published version of the proceedings is available on IEEE Xplore.

# Masked Motion Encoding for Self-Supervised Video Representation Learning

Xinyu Sun<sup>1 2\*</sup> Peihao Chen<sup>1\*</sup> Liangwei Chen<sup>1</sup> Changhao Li<sup>1</sup> Thomas H. Li<sup>6</sup> Mingkui Tan<sup>1 5 7†</sup> Chuang Gan<sup>3 4</sup>

<sup>1</sup>South China University of Technology, <sup>2</sup>Information Technology R&D Innovation Center of Peking University

<sup>3</sup>UMass Amherst, <sup>4</sup>MIT-IBM Watson AI Lab, <sup>5</sup>Key Laboratory of Big Data and Intelligent Robot, Ministry of Education

<sup>6</sup>Peking University Shenzhen Graduate School, <sup>7</sup>Pazhou Laboratory

### Abstract

How to learn discriminative video representation from unlabeled videos is challenging but crucial for video analysis. The latest attempts seek to learn a representation model by predicting the appearance contents in the masked regions. However, simply masking and recovering appearance contents may not be sufficient to model temporal clues as the appearance contents can be easily reconstructed from a single frame. To overcome this limitation, we present Masked Motion Encoding (MME), a new pretraining paradigm that reconstructs both appearance and motion information to explore temporal clues. In MME, we focus on addressing two critical challenges to improve the representation performance: 1) how to well represent the possible long-term motion across multiple frames; and 2) how to obtain fine-grained temporal clues from sparsely sampled videos. Motivated by the fact that human is able to recognize an action by tracking objects' position changes and shape changes, we propose to reconstruct a motion trajectory that represents these two kinds of change in the masked regions. Besides, given the sparse video input, we enforce the model to reconstruct dense motion trajectories in both spatial and temporal dimensions. Pre-trained with our MME paradigm, the model is able to anticipate longterm and fine-grained motion details. Code is available at https://github.com/XinyuSun/MME.

## 1. Introduction

Video representation learning plays a critical role in video analysis like action recognition [15, 32, 79], action localization [12,81], video retrieval [4,82], videoQA [40], *etc.* Learning video representation is very difficult for two reasons. Firstly, it is extremely difficult and labor-intensive to annotate videos, and thus relying on annotated data to learn

video representations is not scalable. Also, the complex spatial-temporal contents with a large data volume are difficult to be represented simultaneously. How to perform self-supervised videos representation learning only using unlabeled videos has been a prominent research topic [7,13,49].

Taking advantage of spatial-temporal modeling using a flexible attention mechanism, vision transformers [3, 8, 25, 26, 53] have shown their superiority in representing video. Prior works [5, 37, 84] have successfully introduced the mask-and-predict scheme in NLP [9, 23] to pre-train an image transformer. These methods vary in different reconstruction objectives, including raw RGB pixels [37], handcrafted local patterns [75], and VQ-VAE embedding [5], all above are static appearance information in images. Based on previous successes, some researchers [64,72,75] attempt to extend this scheme to the video domain, where they mask 3D video regions and reconstruct appearance information. However, these methods suffers from two limitations. First, as the appearance information can be well reconstructed in a single image with an extremely high masking ratio (85%) in MAE [37]), it is also feasible to be reconstructed in the tube-masked video frame-by-frame and neglect to learn important temporal clues. This can be proved by our ablation study (cf. Section 4.2.1). Second, existing works [64, 75] often sample frames sparsely with a fixed stride, and then mask some regions in these sampled frames. The reconstruction objectives only contain information in the sparsely sampled frames, and thus are hard to provide supervision signals for learning fine-grained motion details, which is critical to distinguish different actions [3,8].

In this paper, we aim to design a new mask-and-predict paradigm to tackle these two issues. Fig. 1(a) shows two key factors to model an action, *i.e.*, position change and shape change. By observing the position change of the person, we realize he is jumping in the air, and by observing the shape change that his head falls back and then tucks to his chest, we are aware that he is adjusting his posture to cross the bar. We believe that anticipating these changes helps the model better understand an action.

<sup>\*</sup>Equal contribution. Email: {csxinyusun, phchencs}@gmail.com <sup>†</sup>Corresponding author. Email: mingkuitan@scut.edu.cn

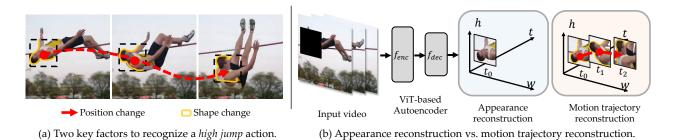


Figure 1. **Illustration of motion trajectory reconstruction for Masked Motion Encoding.** (a) Position change and shape change over time are two key factors to recognize an action, we leverage them to represent the motion trajectory. (b) Compared with the current appearance reconstruction task, our motion trajectory reconstruction takes into account both appearance and motion information.

Based on this observation, instead of predicting the appearance contents, we propose to predict *motion trajectory*, which represents **impending** position and shape changes, for the mask-and-predict task. Specifically, we use a dense grid to sample points as different object parts, and then track these points using optical flow in adjacent frames to generate trajectories, as shown in Fig. 1(b). The motion trajectory contains information in two aspects: the position features that describe relative movement; and the shape features that describe shape changes of the tracked object along the trajectory. To predict this motion trajectory, the model has to learn to reason the semantics of masked objects based on the visible patches, and then learn the correlation of objects among different frames and try to estimate their accurate motions. We name the proposed mask-and-predict task as Masked Motion Encoding (MME).

Moreover, to help the model learn fine-grained motion details, we further propose to interpolate the motion trajectory. Taking sparsely sampled video as input, the model is asked to reconstruct spatially and temporally dense motion trajectories. This is inspired by the video frame interpolation task [77] where a deep model can reconstruct dense video at the pixel level from sparse video input. Different from it, we aim to reconstruct the fine-grained motion details of moving objects, which has higher-level motion information and is helpful for understanding actions. Our main contributions are as follows:

- Existing mask-and-predict task based on appearance reconstruction is hard to learn important temporal clues, which is critical for representing video content. Our Masked Motion Encoding (MME) paradigm overcomes this limitation by asking the model to reconstruct motion trajectory.
- Our motion interpolation scheme takes a sparsely sampled video as input and then predicts dense motion trajectory in both spatial and temporal dimensions. This scheme endows the model to capture long-term and fine-grained motion clues from sparse video input.

Extensive experimental results on multiple standard video recognition benchmarks prove that the representations learned from the proposed mask-and-predict task achieve state-of-the-art performance on downstream action recognition tasks. Specifically, pre-trained on Kinetics-400 [10], our MME brings the gain of 2.3% on Something-Something V2 [34], 0.9% on Kinetics-400, 0.4% on UCF101 [59], and 4.7% on HMDB51 [44].

## 2. Related Work

Self-supervised Video Representation Learning. Selfsupervised video representation learning aims to learn discriminative video features for various downstream tasks in the absence of accurate video labels. To this end, most of the existing methods try to design an advanced pretext task like predicting the temporal order of shuffled video crops [78], perceiving the video speediness [7, 13] or solving puzzles [43,49]. In addition, contrastive learning is also widely used in this domain [14, 16, 36, 41, 46, 54, 57, 68, 69], which constrains the consistency between different augmentation views and brings significant improvement. In particular, ASCNet and CoCLR [36, 41] focus on mining hard positive samples in different perspectives. Optical flow has also been proven to be effective in capturing motion information [70, 76]. Besides, tracking video objects' movement is also used in self-supervised learning [17, 18, 65, 73, 74]. Among them, Wang et al. [74] only utilizes the spatial encoder to extract frame appearance information. CtP framework [65] and Siamese-triplet network [73] only require the model to figure out the position and size changes of a specific video patch. Different from these methods, our proposed MME trace the fine-grained movement and shape changes of different parts of objects in the video, hence resulting in a superior video representation. Tokmakov et al. [63] utilize Dense Trajectory to provide initial pseudo labels for video clustering. However, the model does not predict trajectory motion features explicitly. Instead, we consider long-term and fine-grained trajectory motion features as explicit reconstruction targets.

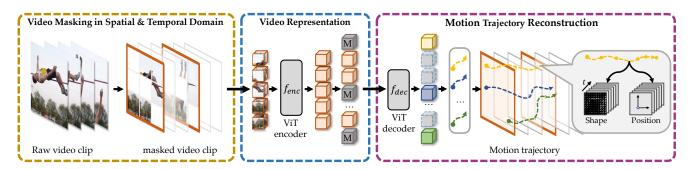


Figure 2. **Overview of Masked Motion Encoding (MME)**. Given a sparsely sampled video, we first divide it into several patches and randomly mask out some of them. And then, we feed the remaining patches to a ViT encoder to extract video representation. Last, a lightweight ViT decoder is involved to predict the content in the masked region, *i.e.*, a motion trajectory containing position changes and shape changes of moving objects.

Mask Modeling for Vision Transformer. Recently, BEiT and MAE [5, 37] show two excellent mask image modeling paradigms. BEVT [72] and VideoMAE [64] extend these two paradigms to the video domain. To learn visual representations, BEVT [72] predicts the discrete tokens generated by a pre-trained VQ-VAE tokenizer [56]. Nevertheless, pre-training such a tokenizer involves an unbearable amount of data and computation. In contrast, VideoMAE [64] pretrain the Vision Transformer by regressing the RGB pixels located in the masked tubes of videos. Due to asymmetric encoder-decoder architecture and extremely high masking ratio, model pre-training is more efficient with VideoMAE. Besides, MaskFeat [75] finds that predicting the Histogram of Gradient (HOG [21]) of masked video contents is a strong objective for the mask-and-predict paradigm. Existing methods only consider static information in each video frame, thus the model can speculate the masked area by watching the visible area in each frame independently and failed to learn important temporal clues (cf. Section 3.1). Different from the video prediction methods [35, 51, 58, 60] that predict the future frames in pixel or latent space, our Masked Motion Encoding paradigm predicts incoming finegrained motion in masked video regions, including position changes and shape changes.

### 3. Proposed Method

We first revisit the current masked video modeling task for video representation learning (cf. Section 3.1). Then, we introduce our masked motion encoding (MME), where we change the task from recovering appearance to recovering motion trajectory (cf. Section 3.2).

#### 3.1. Rethinking Masked Video Modeling

Given a video clip sampled from a video, self-supervised video representation learning aims to learn a feature encoder  $f_{enc}(\cdot)$  that maps the clip to its corresponding feature that best describes the video. Existing masked video modeling methods [64, 75] attempt to learn such a feature

encoder through a mask-and-predict task. Specifically, the input clip is first divided into multiple non-overlapped 3D patches. Some of these patches are randomly masked and the remaining patches are fed into the feature encoder, followed by a decoder  $f_{dec}(\cdot)$  to reconstruct the information in the masked patches. Different works aim to reconstruct different information (*e.g.*, raw pixel in VideoMAE [64] and HOG in MaskFeat [75]).

However, the existing works share a common characteristic where they all attempt to recover static appearance information of the masked patches. Since an image with a high masking ratio (85% in MAE [37]) can be well reconstructed [37,75], we conjecture that the masked appearance information of a video can also be reconstructed frame by frame independently. In this sense, the model may focus more on the contents in the same frame. This may hinder the models from learning important temporal clues, which is critical for video representation. We empirically study this conjecture in the ablation study (cf. Section 4.2.1).

#### 3.2. General Scheme of MME

To better learn temporal clues of a video, our MME changes the reconstruction content from static appearance information to object motion information, including position and shape change of objects. As shown in Fig. 2, a video clip is sparsely sampled from a video and is divided into a number of non-overlapped 3D patches of size  $t \times h \times w$ , corresponding to time, height, and width. We follow VideoMAE [64] to use the tube masking strategy, where the masking map is the same for all frames, to mask a subset of patches. For computation efficiency, we follow MAE [37] to only feed the unmasked patches (and their positions) to the encoder. The output representation together with learnable [MASK] tokens are fed to a decoder to reconstruct motion trajectory z in the masked patches. The training loss for MME is

$$\mathcal{L} = \sum_{i \in \mathcal{I}} |\mathbf{z}_i - \hat{\mathbf{z}}_i|^2, \tag{1}$$

where  $\hat{z}$  is the predicted motion trajectory, and  $\mathcal{I}$  is the index set of motion trajectories in all masked patches.

Motivated by the fact that we humans recognize actions by perceiving position changes and shape changes of moving objects, we leverage these two types of information to represent the motion trajectory. Through pre-training on MME task, the model is endowed with the ability to explore important temporal clues. Another important characteristic of the motion trajectory is that it contains finegrained motion information extracted at raw video rate. This fine-grained motion information provides the model with a supervision signal to anticipate fine-grained action from sparse video input. In the following, we will introduce the proposed motion trajectory in detail.

#### **3.3. Motion Trajectory for MME**

The motion of moving objects can be represented in various ways such as optical flow [27], histograms of optical flow (HOF) [45], and motion boundary histograms (MBH) [45]. However, these descriptors can only represent short-term motion between two adjacent frames. We hope our motion trajectory represents long-term motion, which is critical for video representation. To this end, inspired by DT [66], we first track the moving object in the following L frames to cover a longer range of motion, resulting in a trajectory  $\mathbf{T}$ , *i.e.*,

$$\mathbf{T} = (\mathbf{p}_t, \mathbf{p}_{t+1}, \cdots, \mathbf{p}_{t+L}), \qquad (2)$$

where  $\mathbf{p}_t = (x_t, y_t)$  represents a point located at  $(x_t, y_t)$  of frame t, and  $(\cdot, \cdot)$  indicates the concatenation operation. Along this trajectory, we fetch the position features  $\mathbf{z}^p$  and shape features  $\mathbf{z}^s$  of this object to compose a motion trajectory  $\mathbf{z}$ , *i.e.*,

$$\mathbf{z} = (\mathbf{z}^p, \mathbf{z}^s). \tag{3}$$

The position features are represented by the position transition relative to the last time step, while the shape features are the HOG descriptors of the tracked object in different time steps.

Tracking objects using spatially and temporally dense trajectories. Some previous works [2, 18, 19, 24] try to use one trajectory to represent the motion of an individual object. In contrast, DT [66] points out that tracking spatially dense feature points sampled on a grid space performs better since it ensures better coverage of different objects in a video. Following DT [66], we use spatially dense grid points as the initial position of each trajectory. Specifically, we uniformly sample K points in a masked patch of size  $t \times h \times w$ , where each point indicates a part of an object. For each point, we track it through temporally dense L frames according to the dense optical flow, resulting in K trajectories. In this way, the model is able to capture spatially and

temporally dense motion information of objects through the mask-and-predict task.

As a comparison, the reconstruction contents in existing works [64, 75] often extract temporally sparse videos sampled with a large stride s > 1. The model takes as input a sparse video and predicts these sparse contents for learning video representation. Different from these works, our model also takes as input sparse video but we push the model to interpolate motion trajectory containing finegrained motion information. This simple trajectory interpolation task does not increase the computational cost of the video encoder but helps the model learn more fine-grained action information even given sparse video as input. More details about dense flow calculating and trajectory tracking can be found in Appendix.

**Representing position features.** Given a trajectory **T** consisting of the tracked object position at each frame, we are more interested in the related movement of objects instead of their absolute location. Consequently, we represent the position features with related movement between two adjacent points  $\Delta \mathbf{p}_t = \mathbf{p}_{t+1} - \mathbf{p}_t$ , *i.e.*,

$$\mathbf{z}^{p} = (\Delta \mathbf{p}_{t}, ..., \Delta \mathbf{p}_{t+L-1}), \tag{4}$$

where  $\mathbf{z}^p$  is a  $L \times 2$  dimensional feature. As each patch contains K position features, we concatenate and normalize them as position features part of the motion trajectory.

**Representing shape features.** Besides embedding the movement, the model also needs to be aware of the shape changes of objects to recognize actions. Inspired by HOG [21], we use histograms of oriented gradients (HOG) with 9 bins to describe the shape of objects.

Compared with existing works [64, 75] that reconstruct HOG in every single frame, we are more interested in the dynamic shape changes of an object, which can better represent action in a video. To this end, we follow DT [66] to calculate trajectory-aligned HOG, consisting of HOG features around all tracked points in a trajectory, *i.e.*,

$$\mathbf{z}^{s} = (\text{HOG}(\mathbf{p}_{t}), ..., \text{HOG}(\mathbf{p}_{t+L-1})),$$
(5)

where  $HOG(\cdot)$  is the HOG descriptor and  $z^s$  is a  $L \times 9$  dimensional feature. Also, as one patch contains K trajectories, we concatenate K trajectory-aligned HOG features and normalize them to the standard normal distribution as the shape features part of the motion trajectory.

### 4. Experiments

**Implementation details.** We conduct experiments on Kinetics-400 (K400), Something-Something V2 (SSV2), UCF101 and HMDB51 datasets. Unless otherwise stated, we follow previous trails [64] and feed the model a

Method	Backbone	Pre-train	Label	Epoch	Frames	GFLOPs	Param.	Acc.@1
TimeSformer [8]	ViT-B	IN-21K	1	15	8	$196 \times 1 \times 3$	121M	59.5
ViViT-L [3]	ViT-L	IN-21K+K400	~	35	16	$3992 \times 3 \times 4$	311M	65.4
Motionformer [53]	ViT-B	IN-21K+K400	~	35	16	$370 \times 1 \times 3$	109M	66.5
SlowFast [29]	ResNet-101	K400	~	196	8+32	$106\times1\times3$	53M	63.1
MViT [26]	MViT-B	K400	~	100	64	$455\times1\times3$	37M	67.7
SVT [57]	ViT-B	IN-21K+K400	×	20	8+64	$196\!\times\!1\!\times\!3$	121M	59.6
LSTCL [68]	Swin-B	K400	×	200	16	$360 \times 5 \times 1$	88M	67.0
BEVT [72]	Swin-B	K400+DALL-E	×	150	32	$282 \times 1 \times 3$	88M	67.1
VIMPAC [62]	ViT-L	HowTo100M+DALLE	×	100	10	N/A $ imes$ 10 $ imes$ 3	307M	68.1
VideoMAE [64]	ViT-B	SSv2	×	400	16	$180 \times 2 \times 3$	87M	67.6
VideoMAE [64]	ViT-B	SSv2	×	800	16	$180 \times 2 \times 3$	87M	69.3
VideoMAE [64]	ViT-B	K400	×	800	16	$180\!\times\!2\!\times\!3$	87M	68.2
MME (Ours)	ViT-B	SSv2	×	400	16	$180 \times 2 \times 3$	87M	69.2
MME (Ours)	ViT-B	SSv2	×	800	16	$180 \times 2 \times 3$	87M	70.0
MME (Ours)	ViT-B	K400	×	400	16	$180 \times 2 \times 3$	87M	69.3
MME (Ours)	ViT-B	K400	×	800	16	$180\!\times\!2\!\times\!3$	87M	70.5

Table 1. **Comparison with state-of-the-arts on Something-Something V2.** Our MME outperforms the previous best method. Remarkably, MME show better transferability ability (transfer from K400 to SSv2) compared with VideoMAE.

Method	Backbone	Pre-train	Label	Epoch	Frames	GFLOPs	Param.	Acc.@1
TimeSformer [8]	ViT-B	IN-21K	1	15	8	$196 \times 1 \times 3$	121M	78.3
Motionformer [53]	ViT-B	IN-21K	~	35	16	$370 \times 10 \times 3$	121M	79.7
Motionformer [53]	ViT-HR	IN-21K	$\checkmark$	35	16	$959\!\times\!10\!\times\!3$	382M	81.1
VIMPAC [62]	ViT-L	HowTo100M+DALLE	×	100	10	N/A $\times 10 \times 3$	307M	77.4
SVT [57]	ViT-B	IN-21K+K400	×	20	8+64	$196\!\times\!1\!\times\!3$	121M	78.1
BEVT [72]	Swin-B	K400+DALL-E	×	150	32	$282\!\times\!1\!\times\!3$	88M	76.2
BEVT [72]	Swin-B	IN21K+K400+DALL-E	×	150	32	$282\!\times\!1\!\times\!3$	88M	80.6
LSTCL [68]	Swin-B	K400	×	200	16	$360 \times 5 \times 1$	88M	81.5
OmniMAE [33]	ViT-B	IN1K+K400	×	1600	32	$180 \times 5 \times 3$	87M	80.6
VideoMAE [64]	ViT-B	K400	×	1600	16	$180 \times 5 \times 3$	87M	80.9
ST-MAE [28]	ViT-B	K400	×	1600	16	$180\!\times\!7\!\times\!3$	87M	81.3
MME (Ours)	ViT-B	K400	×	1600	16	$180\!\times\!7\!\times\!3$	87M	81.8

Table 2. Comparison with state-of-the-arts on Kinetics-400. Our MME outperforms the previous best method.

 $224 \times 224$  16-frame clip with strides 4 and 3 for K400 and SSV2 respectively. We use vanilla ViT-Base [25] as the backbone in all experiments. As for the motion trajectory, we set the trajectory length to L = 6 and the number of trajectories in each patch to K = 4. Our models are trained on 16 NVIDIA GeForce RTX 3090 GPUs. Note that for all the ablation studies, we use a smaller pre-training dataset and reduce the input patches of fine-tuning to speed up the experiments, details can be found in Appendix.

### 4.1. Comparisons with State-of-the-arts

**Fine-tuning.** On the temporal-heavy dataset SSv2, we conduct experiments using two settings, namely in-domain pre-training (*i.e.*, pre-train and fine-tune on the same dataset) and cross-domain pre-training (*i.e.*, pre-train and fine-tune on different datasets). In Tab. 1, we have two main observations. 1) Our MME significantly performs

better than previous state-of-the-arts VideoMAE [64] on both in-domain and cross-domain settings. Specifically, under cross-domain settings (transferring from K400 to SSv2) with 800 epochs, our MME outperforms it by 2.3%, increasing the accuracy from 68.2% to 70.5%. 2) Our MME performs better under cross-domain setting compared with indomain setting, which is contrary to the existing observation on VideoMAE [64] and ST-MAE [28]. We attribute it to our masked motion encoding pretext task that helps models focus more on learning temporal clues instead of learning domain-specific appearance information (*e.g.*, color, lighting). The learned temporal clues are more universal across different domains for video representation. This also shows the potential for taking advantage of larger datasets for pretraining, which we leave for future work.

In Tab. 2, our MME also achieves state-of-the-art performance on another large-scale dataset K400 with a gain

Method	Backbone	Pre-train	UCF101	HMDB51
XDC [1]	R(2+1)D	IG65M	94.2	67.1
GDT [52]	R(2+1)D	IG65M	95.2	72.8
CVRL [54]	R50	K400	92.9	67.9
$\text{CORP}_f$ [39]	R50	K400	93.5	68.0
$\rho$ BYOL [30]	R50	K400	94.2	72.1
VideoMAE [64]	ViT-B	K400	96.1	73.3
MME (Ours)	ViT-B	K400	96.5	78.0

Table 3. Comparison with state-of-the-arts on UCF101 andHMDB51.

of 0.5%. In Tab. 3, we also evaluate the transferability of MME by transferring a K400 pre-trained model to two small-scale datasets, namely UCF101 and HMDB51. Our MME achieves a large gain of 4.7% on HMDB51 and 0.4% on UCF101 compared with VideoMAE. This further demonstrates the strong ability of MME to learn from the large-scale dataset and transfer it to a small-scale one.

**Linear probing.** We further evaluate our MME under liner probing setting on the SSv2 dataset as this dataset focuses more on the action. We follow SVT [57] to fix the transformer backbone and train a linear layer for 20 epochs. In Tab. 4, our method significantly outperform previous contrastive-based method [57] by 10.9% and masked video modeling methods [64] by 4.9%. These results indicate that the representation learned from our MME task contains more motion clues for action recognition.

#### 4.2. Ablation Study on Reconstruction Content

In this section, we investigate the effect of different reconstruction contents, including appearance, short-term motion, and the proposed long-term fine-grained motion.

#### 4.2.1 Evaluating Appearance Reconstruction

In section 3.1, we conjecture that appearance reconstruction is finished in each video frame independently. To verify this conjecture, we corrupt the temporal information of a video by randomly shuffling its frames. Since the video frames are randomly permuted, it is hard for a model to leverage information from other frames to reconstruct the current frame through their temporal correlation. We mask 90% regions of these videos following VideoMAE [64]. In Fig. 3 (a), we find that the reconstruction error (*i.e.*, L2 error between predicted and ground-truth pixel) convergences to a low value. We also conduct the same experiment using raw video without shuffling. The model undergoes a similar convergence process. This demonstrates that the masked pixels are well reconstructed without temporal information.

To further evaluate whether the model pre-trained on the appearance reconstruction task (*i.e.*, VideoMAE) can well capture important temporal clues, we transfer two

Method	Backbone	Pre-train	Acc.@1
TimeSformer [8]	ViT-B	IN-21K	14.0
SVT [57]	ViT-B	IN-21K+K400	18.3
VideoMAE [64]	ViT-B	SSv2	24.3
MME (Ours)	ViT-B	SSv2	29.2

Table 4. Linear Probing on Something-Something V2.

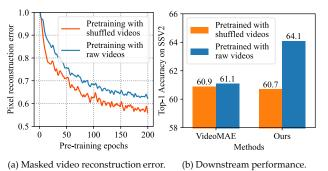


Figure 3. We perform mask-and-predict pre-training using temporal shuffled videos and raw videos and then transfer them to the downstream task. (a) Masked appearance (*i.e.*pixels) is well reconstructed without temporal information. (b) Our MME outperforms VideoMAE when both provided temporal information.

VideoMAE models (pre-trained on shuffled videos and raw videos, respectively) to the downstream action recognition task. In Fig. 3 (b), these two models perform competitively, indicating that removing the temporal information from the pre-training videos barely affects the learned video representation. We speculate this is because the VideoMAE model pays little attention to temporal information when performing the appearance reconstruction pre-training task. As a comparison, our MME paradigm performs significantly better than VideoMAE when the temporal information is provided for pre-training (64.1% vs.60.9%). Once the temporal information is removed, MME performs similarly with VideoMAE (60.7% vs.60.9). This demonstrates our MME paradigm takes great advantage of temporal information in the pre-training phase.

#### 4.2.2 Evaluating Motion Reconstruction

In the following ablations, we separately verify the effectiveness of two proposals of our methods:

**Effectiveness of motion trajectory.** We compare our motion trajectory with two appearance reconstruction baselines and three short-term motion reconstruction baselines.

• Appearance reconstruction baselines: 1) HOG: predicting HOG features [21] in the middle frame of each 3D patch [75]. 2) **Pixel**: predicting all the pixels of each 3D patch [28, 37, 64].

Reconstruction content	Acc.@1	Acc.@5
Pixel	61.1	86.6
HOG	61.1	86.9
HOG + Flow	60.9	86.4
HOG + HOF	61.3	86.6
HOG + MBH	61.4	86.8
HOG + Traj. w/o shape	63.5	88.2
Traj. (ours)	64.1	88.4

Table 5. **Comparison of different Reconstruction content.** Our motion trajectory outperforms all the other contents.

Reconstruction content	Interpolation	Acc.@1	Acc.@5
HOG	×	61.1	86.9
HOG	√	60.9	86.8
HOG + MBH	×	61.3	86.8
HOG + MBH	√	61.4	86.8
Traj. (ours)	×	62.2	87.5
Traj. (ours)	√	64.1	<b>88.4</b>

Table 6. **Effectiveness of trajectory interpolation.** Interpolating the motion trajectory brings significant improvement compared to the baselines.

• Short-term motion reconstruction baselines: 1) Flow: predicting the dense optical flow map of the masked patches. 2) HOF: predicting the histogram of optical flow orientation. 3) MBH: predicting the motion boundary histogram, which is the second-order local statistic of optical flow.

In Tab. 5, two types of appearance reconstruction contents (i.e., Pixel and HOG) perform similarly. Based on the HOG baseline, predicting additional short-term motion contents brings slight improvement (at least by 0.2%) except for directly predicting optical flow (decreases by 0.2%). We suspect that predicting the dense flow map for each pixel is too hard for a model and thus harms the performance. Instead, the histogram version of flow (*i.e.*, HOF and MBH) help to reduce the prediction ambiguity [75], resulting in better performance. Furthermore, after adding our slight variant of motion trajectory (i.e., with position features but without shape features shown in Eq. (3)), the performance improves significantly compared to both appearance reconstruction baselines (by 2.4%) and short-term motion reconstruction baselines (by 2.1%). On top of this variant, adding trajectory-aligned shape features further brings additional gain by 0.6%. Because tracking the trajectory of objects in multiple frames provides long-term motion compared to short-term motion reconstruction, we believe the learning of long-term motion clues is one of the keys to enhancing video representation.

Effectiveness of trajectory interpolation. In MME, we feed temporally sparse video to the model and push it to interpolate temporally dense trajectories. We are interested in whether interpolating appearance (i.e., HOG) or short-term motion contents (i.e., MBH) benefit learning fine-grained motion details. To this end, we conduct experiments to predict dense HOG and MBH, *i.e.*, predicting these features of all frames within a masked patch even though these frames are not sampled as input. In Tab. 6, interpolating HOG or MBH brings little improvement. We suspect this is because these dense features represent the continuous movement of objects poorly, as they have not explicitly tracked the moving objects. In contrast, our temporally dense motion trajectory tracks the object densely, providing temporal finegrained information for learning. The trajectory interpolation improves our MME by 1.9%. This result proves that the learning of **fine-grained motion** details is another key to enhancing video representation.

### 4.3. Ablation Study on MME Design

In this section, we conduct ablation studies to investigate the effect of different parameters for MME pre-training.

**Trajectory length.** Trajectory length L indicates how many frames we track an object for extracting the motion trajectory. If L = 0, our method degrades to MaskFeat [75], which only predicts HOG features in the masked patch. In Tab. 7a, MME achieves the best performance when L = 6. This is because a longer trajectory provides more motion information for learning. But if the trajectory is too long, the drift of flow introduces accumulated noise when tracking the objects, which harms the performance.

**Trajectory density.** In our experiments, we spatially dense track K = 4 motion trajectories. We conduct experiments to evaluate whether it is necessary to densely track multiple trajectories in a patch. Specifically, we assume only one object exists in a patch, and thus the 4 trajectories are similar. We merge these 4 trajectories as one by averaging or selecting the most salient one. We then consider the merged trajectories as the trajectory motion. In Tab. 7c, using dense trajectories significantly outperform the merged baselines. We suspect the spatial dense trajectories provide more motion information for learning.

**Trajectory normalization.** Due to the irregular distribution of motion and shape information in the video, the trajectory values in different patches vary a lot. To help the model better model the trajectory, we adopt the patch norm method to normalize the trajectory values in each patch into a standard normal distribution, as has also been done in MAE [37]. The mean and variance are calculated by all K = 4 trajectories in a patch. Tab. 7b shows the effectiveness of adopting the patch norm.

Length	Acc.@1	Acc.@5		Setting		Setting Acc.@1 Acc.@5		,	Trajectory density		Acc.@1	Acc.@5	
L = 4	63.2	88.0	w/	w/o patch norm.		62.1	87.44		Dense		64.1	8	8.4
L = 6	64.1	88.4		1			00.4		Sparse (N	/lax)	60.2	8	6.3
L = 8	63.3	88.0	W	/ pate	h norm.	64.1	88.4		Sparse (M	lean)	61.8	8	37.1
(a) Effect of trajectory length. (b) Effect of trajectory normalization.							(c) Effe	ct of tra	jectories d	ensit	y.		
Stride	Acc.@1	Acc.@5	Ra	atio	Туре	Acc.@1	Acc.@5	Туј	e Depth	FLO	Ps Acc.	@1	Acc.0
s = 4	62.9	87.7		0%	Tube	62.7	87.8	Joi	1	510	64.	1	88.4
s = 3	64.1	88.4		0%	Tube	64.1	88.4	JOI	11 2	550	63.4	4	88.3
0	63.5	88.3	40	0%	Tube	61.3	86.9		1	560	63.4	1	88.4
s = 2	05.5				Cube	61.2	86.9	Se	<b>)</b> . 2	650	63.		88.0

Table 7. Pre-training details. We explore the detailed setting of our MME pre-training. The default entry is marked in gray .

**Sampling stride.** In order to control the difficulty of interpolating the motion trajectory, we ablate different temporal sampling strides leading to different levels of the sparse input video. With a medium sampling stride (s = 2), our MME achieves the best performance. We also found that the performance decreases when the input video shares the same stride as the dense motion trajectory (s = 1). One possible reason is that it is difficult for the model to anticipate fine-grained motion details in this case.

**Spatial masking strategy.** We ablated study different spatial masking strategies and ratios in Tab. 7e. We start from the default setting of MaskFeat [75] that uses a cube masking strategy with a 40% masking ratio, then we increase the masking ratio and adopt the tube masking strategy proposed by VideoMAE [64]. Using tube masking with a medium masking ratio (70%) performs the best.

**Decoder setting.** We use several transformer blocks as decoder to reconstruct motion trajectory. We ablate different architectures of the decoder in Tab. 7f. Using a slight decoder with 1 transformer block performs the best, with the lowest computational cost. Increasing the depth of the decoder or using two parallel decoders to separately predict the position and shape features introduces more computational cost but brings little improvement.

### 4.4. Visualization Results

We visualize the predicted motion trajectory in Fig. 4. The model is able to reconstruct the spatial and temporally dense trajectories of different object parts from a temporally sparse input video. Even without seeing the object in the current frame (the hand being masked out), the model is able to locate it through contextual patches and accurately estimate its trajectory. We only visualize the position changes since our prediction of HOG features has similar quality to the previous work [75].

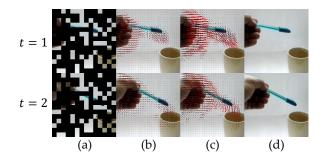


Figure 4. **Visualization of predicted motion trajectory**. Each column represents (from left to right): (a) Masked frames; (b) ground truth; (c) prediction; (d) original frame.

## 5. Conclusion

We present Masked Motion Encoding, a simple maskand-predict paradigm that learns video representation by reconstructing the motion contents of masked regions. In particular, we reconstruct motion trajectory, which tracks moving objects densely to record their position and shape changes. By reconstructing this motion trajectory, the model learns long-term and fine-grained motion clues from sparse input videos. Empirical results show that our method outperforms the state-of-the-art mask-and-predict methods on Something-Something V2, Kinetics-400, UCF-101, and HMDB-51 datasets for action recognition.

## Acknowledgement

This work was partially supported by the National Natural Science Foundation of China (NSFC) (No. 62072190, 62072186), Ministry of Science and Technology Foundation Project (No. 2020AAA0106900), Program for Guangdong Introducing Innovative and Enterpreneurial Teams (No. 2017ZT07X183), Guangdong Basic and Applied Basic Research Foundation (No. 2019B1515130001).

### References

- Humam Alwassel, Dhruv Mahajan, Bruno Korbar, Lorenzo Torresani, Bernard Ghanem, and Du Tran. Self-supervised learning by cross-modal audio-video clustering. In *NeurIPS*, pages 9758–9770, 2020. 6
- [2] Nadeem Anjum and Andrea Cavallaro. Multifeature object trajectory clustering for video analysis. *IEEE Transactions* on Circuits and Systems for Video Technology, 18:1555– 1564, 2008. 4
- [3] Anurag Arnab, Mostafa Dehghani, Georg Heigold, Chen Sun, Mario Lučić, and Cordelia Schmid. Vivit: A video vision transformer. In *ICCV*, pages 6836–6846, 2021. 1, 5
- [4] Max Bain, Arsha Nagrani, Gül Varol, and Andrew Zisserman. Frozen in time: A joint video and image encoder for end-to-end retrieval. In *ICCV*, pages 1728–1738, 2021. 1
- [5] Hangbo Bao, Li Dong, Songhao Piao, and Furu Wei. Beit: BERT pre-training of image transformers. In *ICLR*, 2022. 1, 3, 13
- [6] Herbert Bay, Tinne Tuytelaars, and Luc Van Gool. Surf: Speeded up robust features. In *ECCV*, pages 404–417, 2006.
   12
- [7] Sagie Benaim, Ariel Ephrat, Oran Lang, Inbar Mosseri, William T Freeman, Michael Rubinstein, Michal Irani, and Tali Dekel. Speednet: Learning the speediness in videos. In *CVPR*, pages 9922–9931, 2020. 1, 2
- [8] Gedas Bertasius, Heng Wang, and Lorenzo Torresani. Is space-time attention all you need for video understanding. In *ICML*, pages 813–824, 2021. 1, 5, 6
- [9] Tom Brown, Benjamin Mann, Nick Ryder, Melanie Subbiah, Jared D Kaplan, Prafulla Dhariwal, Arvind Neelakantan, Pranav Shyam, Girish Sastry, Amanda Askell, et al. Language models are few-shot learners. In *NeurIPS*, pages 1877–1901, 2020. 1
- [10] Joao Carreira and Andrew Zisserman. Quo vadis, action recognition? a new model and the kinetics dataset. In *CVPR*, pages 6299–6308, 2017. 2
- [11] Mark Chen, Alec Radford, Rewon Child, Jeffrey Wu, Heewoo Jun, David Luan, and Ilya Sutskever. Generative pretraining from pixels. In *ICML*, pages 1691–1703, 2020. 13
- [12] Peihao Chen, Chuang Gan, Guangyao Shen, Wenbing Huang, Runhao Zeng, and Mingkui Tan. Relation attention for temporal action localization. *IEEE Transactions on Multimedia*, 22:2723–2733, 2019.
- [13] Peihao Chen, Deng Huang, Dongliang He, Xiang Long, Runhao Zeng, Shilei Wen, Mingkui Tan, and Chuang Gan. Rspnet: Relative speed perception for unsupervised video representation learning. In AAAI, pages 1045–1053, 2021.
  1, 2
- [14] Peihao Chen, Dongyu Ji, Kunyang Lin, Runhao Zeng, Thomas H Li, Mingkui Tan, and Chuang Gan. Weaklysupervised multi-granularity map learning for vision-andlanguage navigation. In *NeurIPS*, 2022. 2
- [15] Peihao Chen, Yang Zhang, Mingkui Tan, Hongdong Xiao, Deng Huang, and Chuang Gan. Generating visually aligned sound from videos. *IEEE Transactions on Image Processing*, 29:8292–8302, 2020. 1

- [16] Zhenfang Chen, Lin Ma, Wenhan Luo, Peng Tang, and Kwan-Yee K Wong. Look closer to ground better: Weaklysupervised temporal grounding of sentence in video. arXiv, 2020. 2
- [17] Zhenfang Chen, Lin Ma, Wenhan Luo, and Kwan-Yee K Wong. Weakly-supervised spatio-temporally grounding natural sentence in video. In ACL, 2019. 2
- [18] Zhenfang Chen, Jiayuan Mao, Jiajun Wu, Kwan-Yee Kenneth Wong, Joshua B Tenenbaum, and Chuang Gan. Grounding physical concepts of objects and events through dynamic visual reasoning. arXiv, 2021. 2, 4
- [19] Zhenfang Chen, Kexin Yi, Yunzhu Li, Mingyu Ding, Antonio Torralba, Joshua B Tenenbaum, and Chuang Gan. Comphy: Compositional physical reasoning of objects and events from videos. In *ICLR*, 2022. 4
- [20] Ekin D Cubuk, Barret Zoph, Jonathon Shlens, and Quoc V Le. Randaugment: Practical automated data augmentation with a reduced search space. In *CVPR*, pages 702–703, 2020. 13
- [21] Navneet Dalal and Bill Triggs. Histograms of oriented gradients for human detection. In *CVPR*, pages 886–893, 2005.
   3, 4, 6, 13
- [22] Navneet Dalal, Bill Triggs, and Cordelia Schmid. Human detection using oriented histograms of flow and appearance. In *ECCV*, pages 428–441, 2006. 13
- [23] Jacob Devlin, Ming-Wei Chang, Kenton Lee, and Kristina Toutanova. Bert: Pre-training of deep bidirectional transformers for language understanding. In NAACL-HLT, pages 4171–4186, 2018. 1
- [24] Mingyu Ding, Zhenfang Chen, Tao Du, Ping Luo, Josh Tenenbaum, and Chuang Gan. Dynamic visual reasoning by learning differentiable physics models from video and language. In *NeurIPS*, volume 34, pages 887–899, 2021. 4
- [25] Alexey Dosovitskiy, Lucas Beyer, Alexander Kolesnikov, Dirk Weissenborn, Xiaohua Zhai, Thomas Unterthiner, Mostafa Dehghani, Matthias Minderer, Georg Heigold, Sylvain Gelly, Jakob Uszkoreit, and Neil Houlsby. An image is worth 16x16 words: Transformers for image recognition at scale. In *ICLR*, 2021. 1, 5
- [26] Haoqi Fan, Bo Xiong, Karttikeya Mangalam, Yanghao Li, Zhicheng Yan, Jitendra Malik, and Christoph Feichtenhofer. Multiscale vision transformers. In *ICCV*, pages 6824–6835, 2021. 1, 5
- [27] Gunnar Farnebäck. Two-frame motion estimation based on polynomial expansion. In SCIA, pages 363–370, 2003. 4
- [28] Christoph Feichtenhofer, Haoqi Fan, Yanghao Li, and Kaiming He. Masked autoencoders as spatiotemporal learners. In *NeurIPS*, 2022. 5, 6
- [29] Christoph Feichtenhofer, Haoqi Fan, Jitendra Malik, and Kaiming He. Slowfast networks for video recognition. In *ICCV*, pages 6202–6211, 2019. 5
- [30] Christoph Feichtenhofer, Haoqi Fan, Bo Xiong, Ross B. Girshick, and Kaiming He. A large-scale study on unsupervised spatiotemporal representation learning. In *CVPR*, pages 3299–3309, 2021. 6
- [31] Martin A Fischler and Robert C Bolles. Random sample consensus: a paradigm for model fitting with applications to

image analysis and automated cartography. *Communications* of the ACM, 24:381–395, 1981. 12

- [32] Chuang Gan, Deng Huang, Peihao Chen, Joshua B Tenenbaum, and Antonio Torralba. Foley music: Learning to generate music from videos. In *European Conference on Computer Vision (ECCV)*, pages 758–775, 2020. 1
- [33] Rohit Girdhar, Alaaeldin El-Nouby, Mannat Singh, Kalyan Vasudev Alwala, Armand Joulin, and Ishan Misra. Omnimae: Single model masked pretraining on images and videos. arXiv preprint arXiv:2206.08356, 2022. 5
- [34] Raghav Goyal, Samira Ebrahimi Kahou, Vincent Michalski, Joanna Materzynska, Susanne Westphal, Heuna Kim, Valentin Haenel, Ingo Fruend, Peter Yianilos, Moritz Mueller-Freitag, et al. The" something something" video database for learning and evaluating visual common sense. In *ICCV*, pages 5842–5850, 2017. 2
- [35] Agrim Gupta, Stephen Tian, Yunzhi Zhang, Jiajun Wu, Roberto Martín-Martín, and Li Fei-Fei. Maskvit: Masked visual pre-training for video prediction. arXiv preprint arXiv:2206.11894, 2022. 3
- [36] Tengda Han, Weidi Xie, and Andrew Zisserman. Selfsupervised co-training for video representation learning. In *NeurIPS*, pages 5679–5690, 2020. 2
- [37] Kaiming He, Xinlei Chen, Saining Xie, Yanghao Li, Piotr Dollár, and Ross Girshick. Masked autoencoders are scalable vision learners. In *CVPR*, pages 16000–16009, 2022. 1, 3, 6, 7
- [38] Elad Hoffer, Tal Ben-Nun, Itay Hubara, Niv Giladi, Torsten Hoefler, and Daniel Soudry. Augment your batch: Improving generalization through instance repetition. In *CVPR*, pages 8126–8135, 2020. 13
- [39] Kai Hu, Jie Shao, Yuan Liu, Bhiksha Raj, Marios Savvides, and Zhiqiang Shen. Contrast and order representations for video self-supervised learning. In *ICCV*, pages 7939–7949, 2021. 6
- [40] Deng Huang, Peihao Chen, Runhao Zeng, Qing Du, Mingkui Tan, and Chuang Gan. Location-aware Graph Convolutional Networks for Video Question Answering. In AAAI, 2020. 1
- [41] Deng Huang, Wenhao Wu, Weiwen Hu, Xu Liu, Dongliang He, Zhihua Wu, Xiangmiao Wu, Mingkui Tan, and Errui Ding. Ascnet: Self-supervised video representation learning with appearance-speed consistency. In *ICCV*, pages 8096– 8105, 2021. 2
- [42] Gao Huang, Yu Sun, Zhuang Liu, Daniel Sedra, and Kilian Q. Weinberger. Deep networks with stochastic depth. In *ECCV*, pages 646–661, 2016. 13
- [43] Longlong Jing, Xiaodong Yang, Jingen Liu, and Yingli Tian. Self-supervised spatiotemporal feature learning via video rotation prediction. arXiv preprint arXiv:1811.11387, 2018. 2
- [44] Hildegard Kuehne, Hueihan Jhuang, Estíbaliz Garrote, Tomaso Poggio, and Thomas Serre. Hmdb: a large video database for human motion recognition. In *ICCV*, pages 2556–2563, 2011. 2
- [45] Ivan Laptev, Marcin Marszalek, Cordelia Schmid, and Benjamin Rozenfeld. Learning realistic human actions from movies. In *CVPR*, pages 1–8, 2008. 4, 13

- [46] Yuan Liu, Jingyuan Chen, Zhenfang Chen, Bing Deng, Jianqiang Huang, and Hanwang Zhang. The blessings of unlabeled background in untrimmed videos. In *CVPR*, pages 6176–6185, 2021. 2
- [47] Ilya Loshchilov and Frank Hutter. SGDR: stochastic gradient descent with warm restarts. In *ICLR*, 2017. 13
- [48] Ilya Loshchilov and Frank Hutter. Decoupled weight decay regularization. In *ICLR*, 2019. 13
- [49] Dezhao Luo, Chang Liu, Yu Zhou, Dongbao Yang, Can Ma, Qixiang Ye, and Weiping Wang. Video cloze procedure for self-supervised spatio-temporal learning. In AAAI, pages 11701–11708, 2020. 1, 2
- [50] Adam Paszke, Sam Gross, Francisco Massa, Adam Lerer, James Bradbury, Gregory Chanan, Trevor Killeen, Zeming Lin, Natalia Gimelshein, Luca Antiga, et al. Pytorch: An imperative style, high-performance deep learning library. In *NeurIPS*, pages 8024–8035, 2019. 13
- [51] Viorica Patraucean, Ankur Handa, and Roberto Cipolla. Spatio-temporal video autoencoder with differentiable memory. In *ICLR Workshop*, 2016. 3
- [52] Mandela Patrick, Yuki M Asano, Polina Kuznetsova, Ruth Fong, Joao F Henriques, Geoffrey Zweig, and Andrea Vedaldi. Multi-modal self-supervision from generalized data transformations. arXiv preprint arXiv:2003.04298, 2020. 6
- [53] Mandela Patrick, Dylan Campbell, Yuki M. Asano, Ishan Misra Florian Metze, Christoph Feichtenhofer, Andrea Vedaldi, and João F. Henriques. Keeping your eye on the ball: Trajectory attention in video transformers. In *NeurIPS*, pages 12493–12506, 2021. 1, 5
- [54] Rui Qian, Tianjian Meng, Boqing Gong, Ming-Hsuan Yang, Huisheng Wang, Serge Belongie, and Yin Cui. Spatiotemporal contrastive video representation learning. In *CVPR*, pages 6964–6974, 2021. 2, 6
- [55] Zhiwu Qing, Shiwei Zhang, Ziyuan Huang, Xiang Wang, Yuehuan Wang, Yiliang Lv, Changxin Gao, and Nong Sang. Mar: Masked autoencoders for efficient action recognition. arXiv preprint arXiv:2207.11660, 2022. 13
- [56] Aditya Ramesh, Mikhail Pavlov, Gabriel Goh, Scott Gray, Chelsea Voss, Alec Radford, Mark Chen, and Ilya Sutskever. Zero-shot text-to-image generation. In *ICML*, pages 8821– 8831, 2021. 3
- [57] Kanchana Ranasinghe, Muzammal Naseer, Salman Khan, Fahad Shahbaz Khan, and Michael Ryoo. Self-supervised video transformer. In *CVPR*, pages 2874–2884, 2022. 2, 5, 6
- [58] Adria Recasens, Pauline Luc, Jean-Baptiste Alayrac, Luyu Wang, Florian Strub, Corentin Tallec, Mateusz Malinowski, Viorica Pătrăucean, Florent Altché, Michal Valko, et al. Broaden your views for self-supervised video learning. In *ICCV*, pages 1255–1265, 2021. 3
- [59] Khurram Soomro, Amir Roshan Zamir, and Mubarak Shah. Ucf101: A dataset of 101 human actions classes from videos in the wild. *arXiv preprint arXiv:1212.0402*, 2012. 2
- [60] Nitish Srivastava, Elman Mansimov, and Ruslan Salakhudinov. Unsupervised learning of video representations using lstms. In *ICML*, pages 843–852, 2015. 3

- [61] Christian Szegedy, Vincent Vanhoucke, Sergey Ioffe, Jon Shlens, and Zbigniew Wojna. Rethinking the inception architecture for computer vision. In *CVPR*, pages 2818–2826, 2016. 13
- [62] Hao Tan, Jie Lei, Thomas Wolf, and Mohit Bansal. Vimpac: Video pre-training via masked token prediction and contrastive learning. *arXiv preprint arXiv:2106.11250*, 2021.
  5
- [63] Pavel Tokmakov, Martial Hebert, and Cordelia Schmid. Unsupervised learning of video representations via dense trajectory clustering. In *ECCV 2020 Workshops*, pages 404–421. Springer, 2020. 2
- [64] Zhan Tong, Yibing Song, Jue Wang, and Limin Wang.
   VideoMAE: Masked autoencoders are data-efficient learners for self-supervised video pre-training. In *NeurIPS*, 2022. 1, 3, 4, 5, 6, 8, 13
- [65] Guangting Wang, Yizhou Zhou, Chong Luo, Wenxuan Xie, Wenjun Zeng, and Zhiwei Xiong. Unsupervised visual representation learning by tracking patches in video. In *CVPR*, pages 2563–2572, 2021. 2
- [66] Heng Wang, Alexander Kläser, Cordelia Schmid, and Cheng-Lin Liu. Dense trajectories and motion boundary descriptors for action recognition. *International journal of computer vision*, 103:60–79, 2013. 4, 14
- [67] Heng Wang and Cordelia Schmid. Action recognition with improved trajectories. In *ICCV*, pages 3551–3558, 2013. 12, 14
- [68] Jue Wang, Gedas Bertasius, Du Tran, and Lorenzo Torresani. Long-short temporal contrastive learning of video transformers. arXiv preprint arXiv:2106.09212, 2021. 2, 5
- [69] Jinpeng Wang, Yuting Gao, Ke Li, Yiqi Lin, Andy J Ma, Hao Cheng, Pai Peng, Feiyue Huang, Rongrong Ji, and Xing Sun. Removing the background by adding the background: Towards background robust self-supervised video representation learning. In *CVPR*, pages 11804–11813, 2021. 2
- [70] Jiangliu Wang, Jianbo Jiao, Linchao Bao, Shengfeng He, Yunhui Liu, and Wei Liu. Self-supervised spatio-temporal representation learning for videos by predicting motion and appearance statistics. In CVPR, pages 4006–4015, 2019. 2
- [71] Limin Wang, Yuanjun Xiong, Zhe Wang, Yu Qiao, Dahua Lin, Xiaoou Tang, and Luc Van Gool. Temporal segment networks for action recognition in videos. *IEEE transactions* on pattern analysis and machine intelligence, 41:2740–2755, 2018. 12
- [72] Rui Wang, Dongdong Chen, Zuxuan Wu, Yinpeng Chen, Xiyang Dai, Mengchen Liu, Yu-Gang Jiang, Luowei Zhou, and Lu Yuan. Bevt: Bert pretraining of video transformers. In *CVPR*, pages 14733–14743, 2021. 1, 3, 5
- [73] Xiaolong Wang and Abhinav Gupta. Unsupervised learning of visual representations using videos. In *ICCV*, pages 2794– 2802, 2015. 2
- [74] Xiaolong Wang, Allan Jabri, and Alexei A. Efros. Learning correspondence from the cycle-consistency of time. In *CVPR*, pages 2566–2576, 2019. 2
- [75] Chen Wei, Haoqi Fan, Saining Xie, Chao-Yuan Wu, Alan Yuille, and Christoph Feichtenhofer. Masked feature prediction for self-supervised visual pre-training. In *CVPR*, pages 14668–14678, 2022. 1, 3, 4, 6, 7, 8, 13

- [76] Donglai Wei, Joseph J. Lim, Andrew Zisserman, and William T. Freeman. Learning and using the arrow of time. In *CVPR*, pages 8052–8060, 2018. 2
- [77] Xiaoyu Xiang, Yapeng Tian, Yulun Zhang, Yun Fu, Jan P Allebach, and Chenliang Xu. Zooming slow-mo: Fast and accurate one-stage space-time video super-resolution. In *CVPR*, pages 3370–3379, 2020. 2
- [78] Dejing Xu, Jun Xiao, Zhou Zhao, Jian Shao, Di Xie, and Yueting Zhuang. Self-supervised spatiotemporal learning via video clip order prediction. In *CVPR*, pages 10334–10343, 2019. 2
- [79] Shen Yan, Xuehan Xiong, Anurag Arnab, Zhichao Lu, Mi Zhang, Chen Sun, and Cordelia Schmid. Multiview transformers for video recognition. In *CVPR*, pages 3333–3343, 2022. 1
- [80] Sangdoo Yun, Dongyoon Han, Seong Joon Oh, Sanghyuk Chun, Junsuk Choe, and Youngjoon Yoo. Cutmix: Regularization strategy to train strong classifiers with localizable features. In *ICCV*, pages 6023–6032, 2019. 13
- [81] Runhao Zeng, Chuang Gan, Peihao Chen, Wenbing Huang, Qingyao Wu, and Mingkui Tan. Breaking winner-takes-all: Iterative-winners-out networks for weakly supervised temporal action localization. *IEEE Transactions on Image Processing*, 28(12):5797–5808, 2019. 1
- [82] Runhao Zeng, Haoming Xu, Wenbing Huang, Peihao Chen, Mingkui Tan, and Chuang Gan. Dense regression network for video grounding. In *The IEEE/CVF Conference on Computer Vision and Pattern Recognition (CVPR)*, June 2020. 1
- [83] Hongyi Zhang, Moustapha Cissé, Yann N. Dauphin, and David Lopez-Paz. mixup: Beyond empirical risk minimization. In *ICLR*, 2018. 13
- [84] Jinghao Zhou, Chen Wei, Huiyu Wang, Wei Shen, Cihang Xie, Alan L. Yuille, and Tao Kong. Image BERT pre-training with online tokenizer. In *ICLR*, 2022. 1