This CVPR paper is the Open Access version, provided by the Computer Vision Foundation. Except for this watermark, it is identical to the accepted version; the final published version of the proceedings is available on IEEE Xplore.

# **Point-VOS: Pointing Up Video Object Segmentation**

Sabarinath Mahadevan<sup>1,\*</sup> Idil Esen Zulfikar<sup>1,\*</sup> Paul Voigtlaender<sup>2,\*</sup> Bastian Leibe<sup>1</sup> <sup>1</sup>RWTH Aachen University, Germany <sup>2</sup>Google Research

 $^{1}$ {mahadevan, zulfikar, leibe}@vision.rwth-aachen.de  $^{2}$ voigtlaender@google.com

pointvos.github.io

#### Abstract

Current state-of-the-art Video Object Segmentation (VOS) methods rely on dense per-object mask annotations both during training and testing. This requires timeconsuming and costly video annotation mechanisms. We propose a novel Point-VOS task with a spatio-temporally sparse point-wise annotation scheme that substantially reduces the annotation effort. We apply our annotation scheme to two large-scale video datasets with text descriptions and annotate over 19M points across 133K objects in 32K videos. Based on our annotations, we propose a new Point-VOS benchmark, and a corresponding point-based training mechanism, which we use to establish strong baseline results. We show that existing VOS methods can easily be adapted to leverage our point annotations during training, and can achieve results close to the fully-supervised performance when trained on pseudo-masks generated from these points. In addition, we show that our data can be used to improve models that connect vision and language, by evaluating it on the Video Narrative Grounding (VNG) task. We will make our code and annotations available at https://pointvos.github.io.

#### 1. Introduction

Video Object Segmentation (VOS) has grown into a very popular research field [5, 34, 46, 48] that has shown considerable progress over the past few years [10, 12, 61], branching out into new downstream tasks with language referring expressions [22] or user interactions [7]. New datasets have been instrumental in advancing progress in VOS [3, 15, 19, 47, 53, 59]. However, the relatively costly annotation process necessary for creating VOS datasets has so far been a major limiting factor. The traditional VOS task requires temporally dense object segmentation masks for the frames of each training video. As a result, existing video segmentation datasets [19, 34, 35, 47] are usually relatively small in scale, and past community efforts to scale them up to at least several thousand videos required substantial annotation effort [3, 13, 15, 59]. Given the community's clear trend to connect vision to language [37, 54] and

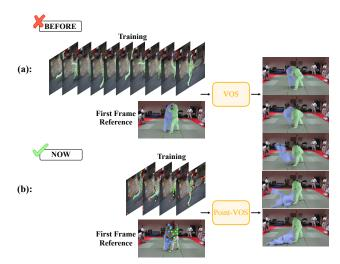


Figure 1. Comparison of the conventional VOS task with our new Point-VOS task. (a) The conventional VOS task utilizes dense segmentation mask for each frame during training and initializes the first-frame reference with dense masks. (b) We propose to change this paradigm and use only spatially sparse point annotations on a sparse subset of frames during training, and only a few points for the first-frame reference initialization. Green and blue dots represent foreground points and red dots background points.

the consequent need for even larger datasets [39], there is thus an urgent need to reduce the annotation cost for videos.

Some approaches try to mitigate this problem by reducing the reliance of vision models on annotated training data, *e.g.*, by self-supervised learning [55, 58] or exploiting image-level mask annotations [1]. Another strategy has been to create semi-automatic annotation pipelines [53] that generate pseudo ground-truth masks from more readily available data, such as existing bounding box annotations. Nevertheless, neither of those presents a general solution.

In this work, we address the annotation cost problem by proposing an entirely point-based VOS framework, Point-VOS. Inspired by recent point-guided image segmentation methods [4, 9], Point-VOS moves away from using full mask supervision and instead relies on spatio-temporally sparse point annotations as weak supervision signals for VOS (see Fig. 1). Our point-based formulation enables us to design an efficient semi-automatic annotation pipeline (see Fig. 4) that requires substantially less annotation effort to create human-validated ground-truth video annotations.

<sup>\*</sup> These authors contributed equally to this work.

We demonstrate the value of our proposed annotation pipeline by annotating two large-scale video datasets, Point-VOS Oops [17] (PV-Oops) and Point-VOS Kinetics [20] (PV-Kinetics), with altogether 19M points for 133K objects in 32K videos. Our annotations cover almost an order of magnitude more videos and objects than major previous VOS datasets [3, 15, 19, 34, 35, 47, 53, 59] (see Tab. 1). In particular, we show how our annotation pipeline can make use of existing information from the Video Localized Narratives corpus (VidLN [54]) in order to bootstrap the annotation process by automatically converting mouse traces from VidLN into Point-VOS initializations.

We launch a new Point-VOS benchmark based on these datasets, where VOS methods are expected to use only point annotations both as training supervision and as test-time initialization. We also develop two strong baselines by (i) adapting the state-of-the-art VOS method STCN [12] to work directly with points instead of masks, and (ii) training STCN on pseudo-masks generated from point annotations. Our experiments show that, despite the weaker level of supervision, this Point-VOS STCN baseline already reaches more than 90% of the performance of the original STCN when applied to the DAVIS benchmark [35] (see Sec. 4.2).

Finally, we also show a direct use case of our point annotations for language-guided VOS. As a consequence of our use of VidLN data to bootstrap the point annotation pipeline, the point annotations in PV-Oops and PV-Kinetics are connected to nouns in longer language captions (the Video Localized Narratives), describing the referred object's actions in the video. Thus, our annotations are multi-modal and bridge the gap between open-vocabulary language object descriptions and the corresponding video object segmentations. We showcase the usefulness of the multi-modal annotations by training a Video Narrative Grounding (VNG) [54] model using our datasets, resulting in significant improvements on two VNG benchmarks.

In summary, we make the following contributions: (1) We propose the new Point-VOS task for point-guided VOS, that includes weakly supervised training on spatiotemporally sparse point annotations. (2) We propose a novel and efficient semi-automatic annotation pipeline for Point-VOS that substantially reduces the annotation effort for creating human-validated ground-truth video annotations. (3) We demonstrate the value of our proposed annotation pipeline by annotating and releasing two large video datasets, PV-Oops and PV-Kinetics. By design, those datasets feature multi-modal vision-language annotations that connect open-vocabulary language object descriptions to the corresponding video object annotations. (4) We establish a new benchmark based on these datasets, where we train and test VOS methods either on point annotations or on pseudo masks, and present strong baselines. (5) We realize the potential of multi-modal vision-language annotations in

Dataset	Videos	Objects	Annotations	Positive Points	Negative Points	Ambiguous Points
DAVIS'16 [34]	50	50	3.4K	-	-	-
DAVIS'17 [35]	90	205	13.5K	-	-	-
YT-VOS [59]	4.4K	7.7K	197K	-	-	-
BURST [3]	2.9K	16K	600K	-	-	-
VISOR [13]	7.8K	ŧ	271K	-	-	-
VOST [47]	713	†	175K	-	-	-
MOSE [15]	2.1K	5.2K	431K	-	-	-
PV-Oops	8.4K	13.1K	93K	548K	1.2M	18K
<b>PV-Kinetics</b>	23.9K	120K	965K	5.2M	12.6M	253K

Table 1. **Comparison of VOS datasets with ours.** Our Point-VOS data is much larger compared to existing VOS datasets. "Annotations" counts for each object in how many frames it is annotated. †: The number of objects is not reported.

our proposed datasets and showcase their use for languageguided VOS.

# 2. Related Work

Video Object Segmentation Datasets. DAVIS [34, 35] is one of the first densely annotated VOS datasets, with 90 videos. Later, the YouTube-VOS (YT-VOS) dataset [59] with 4.4K videos further advanced the state-of-the-art. Later datasets [3, 13, 15, 36, 47] focused on specific VOS sub-challenges; among them, VISOR [13] is the largest in terms of the number of videos with 7.8K kitchen videos. Despite the growing interest in the VOS task, VOS datasets are still small in scale mainly due to their expensive annotation process. In contrast, we introduce a much more efficient point-wise annotation scheme that enables us to annotate about 32K videos, 4 times more than VISOR.

**Fully-Supervised VOS Methods.** Early VOS methods [6, 27, 44, 49, 50] use online learning at test time which makes them very slow. The following methods [32, 51, 60] alleviate this by propagating predictions frame-by-frame, using limited context and accumulating errors on the way. Recent methods [10, 12, 33] address this by incorporating a larger temporal context using an external memory (*e.g.*, STM [33] and its extensions [10–12, 41]). More recent works [1, 2, 61] use Transformers with spatio-temporal attention. All of these methods rely on dense segmentation masks. In contrast, we use much cheaper point annotations in our work.

Weakly-Supervised VOS Methods. Weakly supervised VOS approaches can be mainly classified into two types: (i) The first type aims at reducing the first-frame supervision at test time by either using points [3] or bounding boxes [25, 45, 52, 56, 62] instead of dense masks while still relying on dense annotations for training. (ii) The second type [1, 21, 53] reduces the training supervision by exclusively using image-level datasets or by using bounding boxes instead of masks, while still relying on dense masks

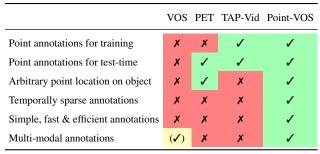


Table 2. Comparison of the design decisions of our new spatially-temporally sparse point annotation scheme in Point-VOS with the annotation schemes in other tasks: VOS [34], Point Exemplar-guided Tracking (PET) [3] and Tracking Any Point in a Video (TAP-Vid) [16]. ( $\checkmark$ ): Multi-modal annotations are only available for some extensions of VOS datasets [14, 22, 40] that initialize by a referring expression.

for the reference at test time. Unlike these methods, we use weak point supervision both at training and test times.

**Point Supervision for Images.** Point supervision during training has already been explored for various image tasks such as instance segmentation [4, 8, 9, 23, 28, 38, 42, 43], action recognition [30, 31] and object counting [24]. [9] annotate points on objects and show that instance segmentation methods can be effectively trained on them. [4] use an efficient mobile friendly point annotation scheme to collect a new image dataset. However, unlike our method, these methods work only with images and sometimes require object-level bounding boxes [9] for annotating points.

**Point Supervision for Videos.** Existing video-level point based annotations [16, 63] are mainly used for point tracking, which requires point correspondences that are again expensive to obtain and not relevant for tasks such as VOS. In contrast, we focus on annotating *random* points, *i.e.*, we want points that are on a certain object, but we do not require points in different frames to correspond to the exact same part of the object. To the best of our knowledge, [3] is the only previous attempt that utilizes point annotations for VOS-related tasks. However, different from our work, [3] makes use of point annotations only to initialize the first frame at test time while keeping the training supervision unchanged.

Video Annotations. We also compare the design decisions of the point annotation scheme in Point-VOS with existing video annotation schemes in Tab. 2. Conventional VOS uses dense masks that are expensive to annotate. PET [3] uses point initialization at test-time but still dense masks for training. TAP-Vid [16] uses exact point correspondences for training that are extremely costly to annotate. In contrast, Point-VOS expects that only random points on objects are annotated and the annotation effort is even further reduced by making use of temporal sparsity.

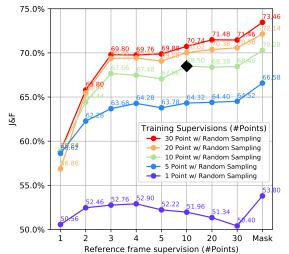


Figure 2. Training *vs.* test-time point supervision results using simulated points on the DAVIS validation set. ♦ represents our chosen setting, i.e. 10 points for training supervision and 10 points for test-time supervision.

### **3.** Point Annotations for VOS

In the conventional VOS task, the training set contains N videos  $V = \{v_1, v_2, ..., v_N\}$ , where each video  $v \in V$  with  $T_v$  frames and  $O_v$  objects consist of a set of images  $I_{v} = \{I_1, I_2, ..., I_{T_v}\}$  and a set of dense segmentation masks  $M_v = \{m_{t,o}|t \in \{1,..., T_v\}, o \in \{1,..., O_v\}\}$ . At test-time, the input is a video  $v \notin V$  and the corresponding reference segmentation masks  $M^R = \{m_1^R, m_2^R, ..., m_{OR}^R\}$  for  $O^R$  objects in a single frame (usually the first). The conventional VOS method then has to generate temporally consistent segmentation masks  $\hat{M}_v = \{\hat{m}_{t,o}|t \in \{1,..., T_v\}, o \in \{1,..., O^R\}\}$  for the  $O^R$  foreground objects for each frame of the video.

In our proposed Point-VOS task, we update this task by replacing the training masks M and reference masks  $M^R$  with point annotations, and by working with a sparse set of frames. Hence, in a Point-VOS training set, each video  $v \in V$  has a set of images  $I_v = \{I_1, I_2, ..., I_{T_v}\}$  and a set of point annotations  $P_v = \{P_{t,o} | t \in T_v^{sparse}, o \in \{1, ..., O_v\}\}$  with  $T_v^{sparse} \subset \{1, ..., T_v\}, |T_v^{sparse}| \ll T_v$ , where each  $P_{t,o}$  is a set of points for object o in frame t. At test-time, a Point-VOS method is initialized with reference points  $P^R = \{P_1^R, P_2^R, ..., P_{OR}^R\}$  on  $O^R$  objects in the reference frame. The expected output  $\hat{M}_v$  is the same as for the original VOS task, *i.e.*, a predicted segmentation mask for each frame of each object.

#### **3.1. Simulating Point Annotations**

To study the effect of training and initializing with points rather than masks, we perform a series of experiments where we train jointly on the DAVIS and YT-VOS training sets and evaluate on the DAVIS validation set.

First, we analyze the number of points required for training supervision and for test-time initialization. For this, we sample points randomly from each of the available groundtruth masks in every annotated video frame such that these points are at least d = 20 pixels apart from each other. When the required number of points under the distance constraint cannot be sampled, *e.g.*, when the ground-truth masks are very small, we retain the maximum possible number of points under the constraint.

We then use an STCN [12] version that is adapted to work with points (see Sec. 4), and train multiple models with varying numbers of points used for training supervision. We evaluate each model on the DAVIS validation set with different numbers of points for initialization on the ref-achieves good results and adding more points during training only gives minor gains. When we have less than 10 points during training, the performance strongly degrades. For inference, we find that more points on the reference frame lead to better results. However, this increases the testtime annotation burden and is a trade-off which is highly application dependent. As a result, we propose to evaluate different numbers of points (up to 10) on the reference frame ( $\blacklozenge$ ). We also tried other sampling strategies such as farthest-point sampling, but random sampling gave better results (see supplement for details).

Next, we analyze the number of frames required for training on randomly sampled points 10 per frame per object. Starting from all frames, we sub-sample (evenly-spaced) up to 20 frames for each video. Fig. 3 shows the results of STCN trained on such a temporally sparse training set. We find that the performance of STCN saturates at 10 frames (—), where increasing it further does not yield any noticeable performance improvements, and having less than 10 frames deteriorates the performance. Here again, we try different frame sampling techniques, such as random sampling, but do not observe any performance difference (details in the supplement). In summary, we find 10 points per object on 10 frames to be a good setting ( $\bigstar$ ).

#### 3.2. Semi-Automatic Annotation Scheme

We design a very efficient semi-automatic point annotation pipeline to annotate videos with points (Fig. 4). Instead of annotating points in multiple frames manually from scratch, we aim to generate point candidates automatically that then only need to be quickly verified by human annotators.

**Pseudo-mask Generation.** To annotate an object, as a starting point we require only a rough localization of it (*e.g.*, by a few points) in a single frame of the video. We then convert this rough localization into a pseudo-mask using the interactive segmentation method DynaMITe [38]. called Dyna-MITe [38].

**Pseudo-mask Propagation.** We feed the pseudo-mask from the previous step into STCN [12] to propagate it

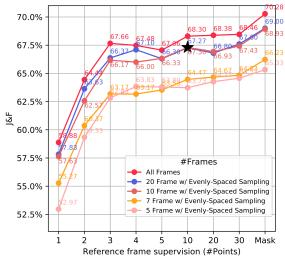


Figure 3. STCN results on DAVIS validation set for varying temporal sparsity, when trained on 10 randomly sampled points per frame per object.  $\star$  represents our chosen setting, *i.e.* 10 points for training supervision and 10 points for test-time supervision, on 10 frames.

both forward and backward in time to all other frames of the video and obtain pixel-wise binary probability maps  $\mathcal{P}=\{p_1,p_2,...,p_T\}$  for all frames  $1,\ldots,T$  of the video.

Point Sampling. Because both DynaMITe and STCN can introduce errors in the previous process, we do not use the resulting pseudo-masks directly, but instead, we use the STCN output probability maps to sample points and let human annotators verify them. We sub-sample the probability maps temporally equally-spaced to 10 frames. Then, for each object and each retained frame, we threshold the probability map into (i) a high probability region that likely represents the foreground object, (ii) a low probability region that likely represents the background, and (iii) an uncertain region. Points from the uncertain region are hard for STCN and hence might provide a valuable learning signal after being manually annotated. For each of the 10 frames, we then randomly sample 10 potential background points from the low-probability region, 7 potential foreground points from the high-probability region, and 3 ambiguous points from the uncertain region. Here, we again ensure that each of these points are at least d distance apart from each other, and we obtain in total up to 200 points per object.

Annotator Verification. We show the annotators the rough localization information used to generate the points, overlaid on the image, so that they understand which object should be considered. Next, we show them the foreground point candidates one by one overlaid on the image (see Fig. 4, right). They use a hotkey to either accept or reject this foreground point candidate or to indicate it is ambiguous. We repeat the same procedure with the background point candidates, and finally with the points with

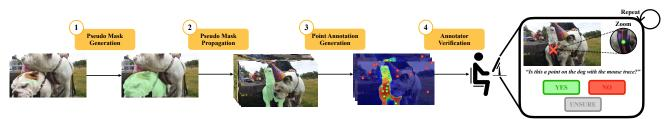


Figure 4. Semi-automatic annotation pipeline used to annotate VidLN data. We first extract a mouse trace segment for each noun in VidLN captions, and convert it into a pseudo mask using DynaMITe. Then, we use STCN to propagate the pseudo-mask across the video. Finally, we use the STCN output probability maps to sample sparse point annotations and let annotators verify them.

high uncertainty. By batching points of the same type (*e.g.*, foreground candidates) together, the annotators can very quickly verify them.

#### **3.3. Point-VOS Datasets**

For our annotations, we choose two large datasets from Video Localized Narratives (VidLN [54]). VidLN provides annotations, where annotators speak to provide a caption for the video, and while speaking, they move their mouse pointer over the object they refer to in multiple key-frames to provide a rough localization. Leveraging VidLN annotations has primarily two advantages for us: (i) the mouse traces can be used to automatically select foreground objects in a video, and correspondingly give us a free rough localization as starting point for our annotation scheme; and (ii) the associated text description can be used to develop multi-modal VOS algorithms. We build on the "locationoutput question" annotations from Oops [17] because they provide a set of mouse traces for nouns that are already verified to have good quality. Additionally, we choose Kinetics [20], because it is by far the largest VidLN dataset.

To convert the continuous mouse traces into segments, we first use the NLP toolkit spaCy to find nouns in the VidLN captions, and then for each noun retrieve a rough localization by mouse trace segments  $\mathcal{T} = \{t_1, t_2, ..., t_n\}$  on keyframes  $F = \{f_1, f_2, ..., f_n\}$  provided by VidLN [54]. We extract the mouse trace segment  $t_k$  on the key frame  $f_k$  on which it has the largest area. Each noun is thus localized with a corresponding mouse trace segment on a single key-frame.

Instance Segmentation from Mouse Traces. We adapt DynaMITe to work with mouse traces instead of user clicks and hence our version of DynaMITe takes a mouse trace segment  $t_k$  and the corresponding frame  $f_k$  as input, and generates a binary segmentation mask  $m_k$  as output. More details can be found in the supplement.

**Point Verification.** On average, we get 147 points per object to be verified and, following this procedure, an annotator spends on average 140 seconds per object, *i.e.*, 0.95 seconds per point. In contrast, annotating a single dense mask can take  $\sim 80s$  [26]. If we consider annotating an object with a mask in each frame of a single video in the DAVIS training set with an average of 70 frames, it takes

about 5600s, which is 40 times slower than our annotation scheme. This demonstrates that our annotation scheme achieves an extreme speedup and lets us annotate much larger datasets than existing VOS benchmarks. Moreover, [16] report that annotating point correspondences over 250 frames for 10 objects with 3 points per object takes 3.3 hours, *i.e.*, 1,188*s* per object. This is 8 times slower than our annotation scheme, which shows that our point annotations are also much faster than annotating point correspondences.

The statistics of our point annotations in Tab. 1 show that in total we annotated more than 19M points for 133K objects in 32K videos. Thus, we annotated significantly more videos and objects than the largest existing VOS datasets VISOR [13] and BURST [3]. Our annotations cover 4 times more videos than VISOR, consisting of 7.8K videos, and 8 times more objects than BURST with 16K objects.

PV-Oops. Oops [17] consists of fail videos of unintentional action, often filmed by amateurs in diverse environments. They contain a lot of camera jitter and motion blur, making tracking and segmentation challenging. We create the Point-VOS Oops dataset (PV-Oops), and annotate more than 13K objects in 8.4K videos that are split into a training and a validation set. We also create a PV-Oops benchmark to measure Point-VOS performance on this challenging domain. For 991 objects in the validation set, we annotate points in the first frame for initialization and dense pixel masks for up to 3 frames per object for evaluation. By conducting simulation experiments on DAVIS, we found that the results evaluated against either masks in only 3 frames, or in all frames, correlate extremely well, meaning that 3 frames are sufficient for evaluation purposes (see supplement for details).

**PV-Kinetics.** Kinetics [20] is a very large-scale action recognition dataset with 650K videos that cover 700 action classes. The Kinetics videos are approximately 10s long and are annotated with action labels. Similar to Oops, for the Point-VOS Kinetics (PV-Kinetics) dataset, we use the subset of videos with VidLN annotations and annotate 120K objects with points across 23.9K videos.

With our new annotations, we obtain the largest VOSrelated dataset in terms of the number of videos that cover a wide range of human actions. Fig. 5 shows some example



Figure 5. Example point annotations for PV-Oops (top) and PV-Kinetics (bottom). The objects are connected to nouns from a large vocabulary. Green dots represent foreground points and red dots background points.

point annotations from PV-Oops and PV-Kinetics. More detailed statistics and more annotation visualizations are available in the supplement.

# 4. Experiments

#### 4.1. Point-VOS Benchmark

We propose a new benchmark for the Point-VOS task in order to evaluate what a method can achieve by using point annotations for training and testing. At test time, for each foreground object, we provide multiple sets of point initializations with varying degrees of sparsity (1, 2, 5, or 10 points) on the corresponding reference frame, and also report their mean scores. This reflects different trade-offs at test-time between annotation effort and result quality.

For training, we use point annotations from our annotated PV-Oops and PV-Kinetics datasets, in addition to Point-VOS versions PV-DAVIS and PV-YT of the popular VOS training sets, that we create by sub-sampling the object masks both spatially and temporally, as explained in Sec. 3.1. The methods are then evaluated on the validation sets of PV-DAVIS, PV-YT, and PV-Oops. For PV-DAVIS and PV-Oops, we use the popular  $\mathcal{J}\&\mathcal{F}$  metric, and report the mean score for the different point initilizations. On the PV-YT validation set, consistent with the original task, we report the  $\mathcal{J}$  and  $\mathcal{F}$  scores for both seen and unseen classes, along with their overall mean  $\mathcal{G}$ . Owing to the limited evaluations permitted by the YT-VOS evaluation server, we only consider initialization with 10 points. We compute all scores on dense ground truth masks.

**Point-STCN Baseline.** As a first baseline, we adapt STCN to work with points both for training supervision and testtime initialization, and we call this adaptation Point-STCN. Point-STCN makes minimal changes to the original STCN model, showing that existing VOS methods can be easily adapted to work with our Point-VOS datasets.

The original STCN method is first pre-trained on synthetic video sequences created by augmenting static images, and then fine-tuned on the densely labelled DAVIS and YT-

Pre-training	FT	Mean	1-point	2-point	5-point	10-point
PV-Oops	x	59.8	48.6	57.8	65.5	67.7
<b>PV-Kinetics</b>	X	50.4	29.5	41.5	60.7	69.7
PV-Oops + PV-Kinetics	s X	54.2	35.2	45.9	63.6	71.9
_	~	61.3	49.4	60.8	67.2	67.7
PV-Oops	1	62.8	50.6	62.4	67.7	70.4
<b>PV-Kinetics</b>	1	62.8	48.0	61.7	69.6	72.0
PV-Oops + PV-Kinetics	s 🗸	63.1	48.4	61.4	69.5	72.9

Table 3. **PV-DAVIS benchmark results** ( $\mathcal{J\&F}$ ) of Point-STCN. FT: fine-tuning on PV-DAVIS and PV-YT.

Pre-training	FT	${\mathcal G}$	$\mathcal{I}_{\mathcal{S}}$	$\mathcal{F}_{\mathcal{S}}$	Iu	$\mathcal{F}_{\mathcal{U}}$
PV-Oops	X	51.6	60.8	62.0	40.1	43.5
<b>PV-Kinetics</b>	X	49.6	48.2	50.6	46.3	53.4
PV-Oops + PV-Kinetics	s X	52.2	52.4	54.2	47.7	54.5
_	1	51.9	59.2	60.5	41.7	46.5
PV-Oops	1	54.4	61.1	62.6	44.6	49.5
<b>PV-Kinetics</b>	1	56.6	61.5	64.4	46.9	53.6
PV-Oops+ PV-Kinetics	1	57.2	62.5	64.7	47.7	53.7

Table 4. **PV-YT benchmark results of Point-STCN** when initialized with 10-points. FT: fine-tuning on PV-DAVIS and PV-YT.

Training	Mean	1-point	2-point	5-point	10-point
PV-DAVIS + PV-YT	48.6	40.5	47.4	52.7	53.8
PV-Kinetics	42.5	27.3	35.7	50.3	56.7
PV-Oops	61.2	54.6	60.2	64.4	65.5

Table 5. PV-Oops benchmark results  $(\mathcal{J}\&\mathcal{F})$  of Point-STCN.

VOS video datasets. Additionally, STCN also uses a synthetic dataset called BL30K [11], which we do not use in our work. For Point-STCN, we also start from static image pre-training, and then directly train on our spatiallytemporally sparse Point-VOS data. Here, we start by training on PV-DAVIS and PV-YT, and then further explore the benefits of adding our new PV-Oops and PV-Kinetics data as an additional pre-training step. More details about the implementation of Point-STCN are in the supplement.

Tabs. 3 and 4 demonstrate that the newly annotated PV-

Oops and PV-Kinetics data bring large improvements as compared to starting from static images, especially for the settings where we fine-tune these models on PV-YT and PV-DAVIS. *E.g.*, the mean  $\mathcal{J}\&\mathcal{F}$  on PV-DAVIS improves from 61.3% to 63.1%, and  $\mathcal{G}$  on PV-YT improves from 51.9% to 57.2% when pre-training with both PV-Oops and PV-Kinetics. This demonstrates that our new PV-Oops and PV-Kinetics annotations serve as good initilizations for adapting models to other target domains. For results without fine-tuning, we observe that training on PV-Kinetics improves the scores only when sufficiently many points (>5) are available as test-time initialization. This could be attributed to the domain mismatch between Kinetics and YT-VOS/DAVIS, hence requiring more test-time information.

Tab. 5 shows the results on PV-Oops. Using our PV-Oops annotations improve the performance from 48.6% to 61.2%  $\mathcal{J}\&\mathcal{F}$  as compared to Point-STCN trained on just PV-DAVIS and PV-YT. This shows that using points, VOS models can be adapted to target domains with a strongly reduced annotation effort.

**Pseudo-mask Baseline.** As an alternative to training on points directly, we consider using the points to first generate pseudo-masks and then train STCN on those pseudo-masks. For this, we use the same training procedure that was used to train original STCN, but replace the bootstrapped cross-entropy loss with a more robust *Huberised cross-entropy loss* [29, 53] to reduce the influence of errors in the pseudo-masks. At test-time, we first generate pseudo-masks from the different point initializations and then use these masks as reference. The pseudo-masks provide much more useful information than points, but require an additional model at test-time and increase the run-time.

We generally use DynaMITe [38] to generate pseudomasks from the point annotations. For the training set, we feed both positive and negative points for each object in every annotated frame to DynaMITe, while for the validation set, we only use the available foreground point initialization. Recently, the very strong SAM [23] segmentation model became available, so for some additional setups we create masks with SAM with ViT-H backbone instead of DynaMITe and also report those results.

Similar to the previous baseline setup, we first train STCN on pseudo-masks generated from PV-DAVIS and PV-YT, and then later include the additional data from PV-Oops and PV-Kinetics as an additional pre-training step. Tabs. 6 and 7 show that the performance of STCN consistently improves with additional Point-VOS data on both PV-DAVIS and PV-YT. Without fine-tuning, the additional Point-VOS data improves the mean  $\mathcal{J}\&\mathcal{F}$  for PV-DAVIS from 65.6% to 70.4% as compared to just using the static image pre-training, showing that the additional video annotations are very helpful. Likewise, the results on PV-YT improve the  $\mathcal{G}$  from 63.0% to 68.3%. Also after

Pre-training	FT	Mean	1-point	2-point	5-point	10-point
_	x	65.6	55.2	67.4	69.5	70.4
PV-Oops	X	67.2	59.0	69.8	69.1	70.9
PV-Kinetics	X	68.9	59.9	71.1	71.6	73.0
PV-Oops + PV-Kinetics	X	70.4	61.1	72.5	73.2	74.8
_	1	70.3	61.6	72.0	72.7	75.0
PV-Oops	1	70.6	61.0	72.4	73.1	75.8
PV-Kinetics	1	71.0	62.4	72.9	73.6	75.0
PV-Oops + PV-Kinetics	1	71.6	63.0	73.4	74.4	75.8
PV-Oops + PV-Kinetics *	* 🗸	67.4	44.8	69.1	77.0	78.8

Table 6. **PV-DAVIS benchmark results** ( $\mathcal{J}\&\mathcal{F}$ ) of STCN [12] trained with pseudo-masks. FT: fine-tuning on PV-DAVIS and PV-YT, \*: using SAM pseudo-masks.

Pre-training	FT	${\mathcal G}$	$\mathcal{J}_{\mathcal{S}}$	$\mathcal{F}_{\mathcal{S}}$	Iu	$\mathcal{F}_{\mathcal{U}}$
_	X	63.0	63.8	66.0	58.2	63.7
PV-Oops	X	63.6	67.9	69.9	55.5	61.0
PV-Kinetics	X	67.3	67.8	70.5	62.0	69.0
PV-Oops + PV-Kinetics	×	68.3	70.0	72.7	62.1	68.5
_	1	67.7	69.4	72.7	60.9	67.8
PV-Oops	1	67.7	69.5	73.0	60.3	68.0
PV-Kinetics	1	68.1	70.6	73.7	60.4	67.6
PV-Oops + PV-Kinetics	1	68.7	70.5	73.7	61.8	68.8
PV-Oops + PV-Kinetics *	* 🗸	73.7	75.5	77.6	68.1	73.9

Table 7. **PV-YT benchmark results of STCN [12] trained with pseudo-masks, and evaluated on 10-points.** FT: fine-tuning on PV-DAVIS and PV-YT, \*: using SAM pseudo-masks.

Training	Mean	1-point	2-point	5-point	10-point
_	57.1	50.7	56.7	60.4	60.8
PV-DAVIS+PV-YT	61.3	55.9	61.2	63.9	64.3
PV-Kinetics	61.3	55.4	60.9	64.2	64.7
PV-Oops	64.9	59.7	64.9	67.4	67.7
PV-Oops*	57.7	40.5	57.6	65.9	66.7

Table 8. **PV-Oops benchmark results**  $(\mathcal{J}\&\mathcal{F})$  of STCN [12] trained with pseudo-masks, starting from static-image pre-training. \*: using SAM pseudo-masks.

fine-tuning, consistent improvements can be seen on both datasets. On DAVIS, using SAM pseudo-masks instead of DynaMITe is beneficial when more points are available at test-time, but leads to significantly worse results for initialization with only 1 or 2 points. This is likely because SAM tends to generate part-based segmentations for a low number of points.

Tab. 8 again shows that fine-tuning STCN on the PV-Oops training data significantly improves the results on the PV-Oops benchmark from 57.1% mean  $\mathcal{J}\&\mathcal{F}$  to 64.9%, as compared to just using static images, further boosting the baseline performance.

Task	Training	Testing	$\mathcal{J}\&\mathcal{F}$
1 VOS	Masks	Masks	85.3
<ul><li>2 Point-VOS</li><li>3 Point-VOS*</li></ul>	Points <sup>†</sup> Pseudo-Masks <sup>†</sup>	Points Pseudo-Masks	67.7 76.9
<ul><li>④ Hybrid</li><li>⑤ Hybrid*</li></ul>	Masks Masks	Points Pseudo-Masks	78.3 80.4

Table 9. Ablations on DAVIS using different training and testtime supervisions. \*: SAM pseudo-masks, †: temporally sparse. Hybrid: masks during training, points at test-time.

#### 4.2. Ablation Study

In Tab. 9, we compare the conventional VOS task with Point-VOS on the DAVIS validation set. The training and testing columns denote the annotations available at training and test-time, respectively for each task setup.

In the original VOS setup (①), STCN achieves 85.3% $\mathcal{J}\&\mathcal{F}$ . The Point-VOS setup (②) just on points yields 67.7%  $\mathcal{J}\&\mathcal{F}$ , which is around 80% of the original VOS quality (①). However, when we use pseudo-masks (③), the gap closes more and we achieve 76.9%  $\mathcal{J}\&\mathcal{F}$ , which is more than 90% of the original VOS quality (①). This result is remarkable, considering that ③ has a three-fold disadvantage compared to ①: 1) weak point supervision instead of masks during training, 2) temporal sparsity during training, 3) sparse point initialization instead of masks at test-time.

We also consider a *Hybrid* task setting, which uses dense mask annotations for training but point-based initialization for testing (see supplement for implementation details). Results on the Hybrid setup show that switching from VOS to point-based training has a larger negative effect on quality than switching to point-based initialization  $(1) \rightarrow (4) vs. (4) \rightarrow (2)$ ). Again, the use of pseudo-masks improves results (5) and shrinks the gap towards the original VOS setup.

#### 4.3. Language-Guided Tasks

As described in Sec. 3.2, each object that we annotated is linked to a noun in a sentence. Hence, those multi-modal annotations can be used to improve models connecting vision and language, *e.g.*, for the Video Narrative Grounding (VNG) [54] task. In VNG, the input to a method is a text description (*e.g.*, "A green parrot with a red-black neckline is playing with the other parrot" [54]) in which the position of certain nouns (*e.g.*, both instances of "parrot") is marked. For each marked noun, the VNG method has to segment the corresponding noun in each frame of the video.

Our multi-modal point annotations link each point to a noun in a sentence, which matches the setup of VNG. We combine the pseudo-masks generated by DynaMITe based on the annotated points with the language annotations to create our new Oops-VNG and Kinetics-VNG training sets that cover 133K objects in 32K videos. This is 3 times larger than the existing VNG datasets OVIS-VNG [36, 54] and UVO-VNG [54, 57] that span 45K objects in 8K videos.

Pre-Training	UVO-FT	OVIS-VNG		UVO- VNG
		No-FT	FT	
Static	×	28.5	32.4	39.6
Static + PV-Oops	×	24.5	31.4	32.9
Static + PV-Kinetics	×	33.9	35.1	51.8
Static	1	32.0	32.7	46.4
Static + PV-Oops	1	31.8	32.6	48.0
Static + PV-Kinetics	1	32.0	35.0	52.8
Static + PV-Kinetics *	1	32.9	34.4	52.5

Table 10. **OVIS-VNG and UVO-VNG results** ( $\mathcal{J}\&\mathcal{F}$ ) of **RF-VNG**. All models start with COCO-PNG pre-training. UVO-FT: fine-tuning on UVO-VNG data, FT: fine-tuning on OVIS-VNG data, NO-FT: no fine-tuning. \*: using SAM pseudo-masks.

We conduct experiments using the state-of-the-art VNG method RF-VNG [54]. The original RF-VNG is trained in 3 steps: 1) pre-training on static images of the COCO-PNG [18] training set, 2) optional training on UVO-VNG, 3) optional fine-tuning on the OVIS-VNG training set for evaluation on the OVIS-VNG validation set. We use the same training recipe, but insert another pre-training step be-tween steps 1) and 2), where we train RF-VNG [54] on our new Oops-VNG or our new Kinetics-VNG training sets.

Tab. 10 demonstrates that adding our new data significantly improves the baseline results for the VNG task. *E.g.*, the best result on OVIS-VNG improves from 32.7% J&Fto 35.0%, and for UVO-VNG, from 46.4\% to 52.8%, *i.e.*, we achieve an improvement of 6.4 percentage points.

# 5. Conclusion

In this work, we have proposed a point-based VOS task, Point-VOS, and a point-wise annotation scheme, which is much more efficient than the existing dense-mask annotation scheme. We use this to annotate two large-scale multimodal VOS datasets that are much larger than the largest available densely annotated VOS datasets. In addition, we also introduce a point-based training strategy for the VOS methods and correspondingly show that existing VOS methods can be easily adapted to leverage our point annotations. Finally, our experiments show the benefits of our newly annotated point data by advancing the state-of-theart performance for various uni-modal and multi-modal (vision+language) benchmarks.

Acknowledgments. We would like to thank Rodrigo Benenson, Amit Kumar Rana, and Vittorio Ferrari for their helpful feedback and discussions. We also would like to thank all our annotators. This project was partially funded by BMBF project NeuroSys-D (03ZU1106DA) and EU Network of Excellence TAILOR (H2020-ICT-2019-952215). The compute resources for several experiments were granted by the Gauss Centre for Supercomputing e.V. through the John von Neumann Institute for Computing on the GCS Supercomputer JUWELS at Julich Supercomputing Centre.

# References

- Ali Athar, Jonathon Luiten, Alexander Hermans, Deva Ramanan, and Bastian Leibe. HODOR: High-level Object Descriptors for Object Re-segmentation in Video Learned from Static Images. In *CVPR*, 2022. 1, 2
- [2] Ali Athar, Alexander Hermans, Jonathon Luiten, Deva Ramanan, and Bastian Leibe. TarViS: A Unified Architecture for Target-based Video Segmentation. In CVPR, 2023. 2
- [3] Ali Athar, Jonathon Luiten, Paul Voigtlaender, Tarasha Khurana, Achal Dave, Bastian Leibe, and Deva Ramanan. BURST: A Benchmark for Unifying Object Recognition, Segmentation and Tracking in Video. In WACV, 2023. 1, 2, 3, 5
- [4] Rodrigo Benenson and Vittorio Ferrari. From colouring-in to pointillism: revisiting semantic segmentation supervision. *arXiv preprint arXiv:2210.14142*, 2022. 1, 3
- [5] Thomas Brox and Jitendra Malik. Object Segmentation by Long Term Analysis of Point Trajectories. In ECCV, 2010.
  1
- [6] Sergi Caelles, Kevis-Kokitsi Maninis, Jordi Pont-Tuset, Laura Leal-Taixé, Daniel Cremers, and Luc Van Gool. One-Shot Video Object Segmentation. In CVPR, 2017. 2
- [7] Sergi Caelles, Alberto Montes, Kevis-Kokitsi Maninis, Yuhua Chen, Luc Van Gool, Federico Perazzi, and Jordi Pont-Tuset. The 2018 DAVIS Challenge on Video Object Segmentation. arXiv:1803.00557, 2018. 1
- [8] Xi Chen, Zhiyan Zhao, Yilei Zhang, Manni Duan, Donglian Qi, and Hengshuang Zhao. Focalclick: Towards practical interactive image segmentation. In *CVPR*, 2022. 3
- [9] Bowen Cheng, Omkar Parkhi, and Alexander Kirillov. Pointly-supervised instance segmentation. In *CVPR*, 2022.
  1, 3
- [10] Ho Kei Cheng and Alexander G. Schwing. XMem: Long-Term Video Object Segmentation with an Atkinson-Shiffrin Memory Model. In *ECCV*, 2022. 1, 2
- [11] Ho Kei Cheng, Yu-Wing Tai, and Chi-Keung Tang. Modular interactive video object segmentation: Interaction-to-mask, propagation and difference-aware fusion. In CVPR, 2021. 6
- [12] Ho Kei Cheng, Yu-Wing Tai, and Chi-Keung Tang. Rethinking Space-Time Networks with Improved Memory Coverage for Efficient Video Object Segmentation. In *NeurIPS*, 2021. 1, 2, 4, 7
- [13] Ahmad Darkhalil, Dandan Shan, Bin Zhu, Jian Ma, Amlan Kar, Richard Higgins, Sanja Fidler, David Fouhey, and Dima Damen. EPIC-KITCHENS VISOR Benchmark: VIdeo Segmentations and Object Relations. In *NeurIPS Track on Datasets and Benchmarks*, 2022. 1, 2, 5
- [14] Henghui Ding, Chang Liu, Shuting He, Xudong Jiang, and Chen Change Loy. MeViS: A Large-scale Benchmark for Video Segmentation with Motion Expressions. In *ICCV*, 2023. 3
- [15] Henghui Ding, Chang Liu, Shuting He, Xudong Jiang, Philip HS Torr, and Song Bai. MOSE: A new dataset for video object segmentation in complex scenes. In *ICCV*, 2023. 1, 2
- [16] Carl Doersch, Ankush Gupta, Larisa Markeeva, Adrià Recasens, Lucas Smaira, Yusuf Aytar, João Carreira, Andrew

Zisserman, and Yi Yang. Tap-vid: A benchmark for tracking any point in a video. In *NeurIPS*, 2022. 3, 5

- [17] Dave Epstein, Boyuan Chen, and Carl Vondrick. Oops! Predicting Unintentional Action in Video. In *CVPR*, 2020. 2, 5
- [18] Cristina González, Nicolás Ayobi, Isabela Hernández, José Hernández, Jordi Pont-Tuset, and Pablo Arbeláez. Panoptic narrative grounding. In CVPR, 2021. 8
- [19] Lingyi Hong, Wenchao Chen, Zhongying Liu, Wei Zhang, Pinxue Guo, Zhaoyu Chen, and Wenqiang Zhang. LVOS: A Benchmark for Long-term Video Object Segmentation. arXiv preprint arXiv:2211.10181, 2022. 1, 2
- [20] Will Kay, Joao Carreira, Karen Simonyan, Brian Zhang, Chloe Hillier, Sudheendra Vijayanarasimhan, Fabio Viola, Tim Green, Trevor Back, Paul Natsev, et al. The kinetics human action video dataset. arXiv preprint arXiv:1705.06950, 2017. 2, 5
- [21] A. Khoreva, R. Benenson, E. Ilg, T. Brox, and B. Schiele. Lucid data dreaming for object tracking. In *CVPRW*, 2017.
  2
- [22] Anna Khoreva, Anna Rohrbach, and Bernt Schiele. Video object segmentation with language referring expressions. In *ACCV*, 2019. 1, 3
- [23] Alexander Kirillov, Eric Mintun, Nikhila Ravi, Hanzi Mao, Chloe Rolland, Laura Gustafson, Tete Xiao, Spencer Whitehead, Alexander C Berg, Wan-Yen Lo, et al. Segment anything. In *ICCV*, 2023. 3, 7
- [24] Issam H. Laradji, Negar Rostamzadeh, Pedro O. Pinheiro, David Vázquez, and Mark Schmidt. Where are the Blobs: Counting by Localization with Point Supervision. In *ECCV*, 2018. 3
- [25] Fanchao Lin, Hongtao Xie, Yan Li, and Yongdong Zhang. Query-Memory Re-Aggregation for Weaklysupervised Video Object Segmentation. In AAAI, 2021. 2
- [26] Tsung-Yi Lin, Michael Maire, Serge J. Belongie, James Hays, Pietro Perona, Deva Ramanan, Piotr Dollár, and C. Lawrence Zitnick. Microsoft coco: Common objects in context. In *ECCV*, 2014. 5
- [27] Jonathon Luiten, Paul Voigtlaender, and B. Leibe. PRe-MVOS: Proposal-generation, Refinement and Merging for Video Object Segmentation. In ACCV, 2018. 2
- [28] Sabarinath Mahadevan, Paul Voigtlaender, and Bastian Leibe. Iteratively Trained Interactive Segmentation. In *BMVC*, 2018. 3
- [29] Aditya Krishna Menon, Ankit Singh Rawat, Sashank J. Reddi, and Sanjiv Kumar. Can gradient clipping mitigate label noise? In *ICLR*, 2020. 7
- [30] Pascal Mettes and Cees G. M. Snoek. Pointly-Supervised Action Localization. *IJCV*, 2018. 3
- [31] Pascal Mettes, Jan C. van Gemert, and Cees G. M. Snoek. Spot On: Action Localization from Pointly-Supervised Proposals. In ECCV, 2016. 3
- [32] Seoung Wug Oh, Joon-Young Lee, Kalyan Sunkavalli, and Seon Joo Kim. Fast Video Object Segmentation by Reference-Guided Mask Propagation. In CVPR, 2018. 2
- [33] Seoung Wug Oh, Joon-Young Lee, Ning Xu, and Seon Joo Kim. Video object segmentation using space-time memory networks. In *ICCV*, 2019. 2

- [34] F. Perazzi, J. Pont-Tuset, B. McWilliams, L. Van Gool, M. Gross, and A. Sorkine-Hornung. A Benchmark Dataset and Evaluation Methodology for Video Object Segmentation. In *CVPR*, 2016. 1, 2, 3
- [35] Jordi Pont-Tuset, Federico Perazzi, Sergi Caelles, Pablo Arbeláez, Alexander Sorkine-Hornung, and Luc Van Gool. The 2017 DAVIS Challenge on Video Object Segmentation. arXiv:1704.00675, 2017. 1, 2
- [36] Jiyang Qi, Yan Gao, Yao Hu, Xinggang Wang, Xiaoyu Liu, Xiang Bai, Serge Belongie, Alan Yuille, Philip Torr, and Song Bai. Occluded Video Instance Segmentation: A Benchmark. *IJCV*, 2022. 2, 8
- [37] Alec Radford, Jong Wook Kim, Chris Hallacy, Aditya Ramesh, Gabriel Goh, Sandhini Agarwal, Girish Sastry, Amanda Askell, Pamela Mishkin, Jack Clark, et al. Learning transferable visual models from natural language supervision. In *International conference on machine learning*, pages 8748–8763. PMLR, 2021. 1
- [38] Amit Rana, Sabarinath Mahadevan, Alexander Hermans, and Bastian Leibe. DynaMITe: Dynamic Query Bootstrapping for Multi-object Interactive Segmentation Transformer. In *ICCV*, 2023. 3, 4, 7
- [39] Christoph Schuhmann, Romain Beaumont, Richard Vencu, Cade Gordon, Ross Wightman, Mehdi Cherti, Theo Coombes, Aarush Katta, Clayton Mullis, Mitchell Wortsman, et al. Laion-5b: An open large-scale dataset for training next generation image-text models. *Advances in Neural Information Processing Systems*, 35:25278–25294, 2022. 1
- [40] Seonguk Seo, Joon-Young Lee, and Bohyung Han. Urvos: Unified referring video object segmentation network with a large-scale benchmark. In *Computer Vision–ECCV 2020:* 16th European Conference, Glasgow, UK, August 23–28, 2020, Proceedings, Part XV 16, pages 208–223. Springer, 2020. 3
- [41] Hongje Seong, Junhyuk Hyun, and Euntai Kim. Kernelized memory network for video object segmentation. In ECCV, 2020. 2
- [42] Konstantin Sofiiuk, Ilia Petrov, Olga Barinova, and Anton Konushin. f-brs: Rethinking backpropagating refinement for interactive segmentation. In CVPR, 2020. 3
- [43] Konstantin Sofiiuk, Ilia Petrov, and Anton Konushin. Reviving Iterative Training with Mask Guidance for Interactive Segmentation. arXiv preprint arXiv:2102.06583, 2021. 3
- [44] Mingjie Sun, Jimin Xiao, Eng Gee Lim, Yanchun Xie, and Jiashi Feng. Adaptive ROI generation for video object segmentation using reinforcement learning. *PR*, 2020. 2
- [45] Mingjie Sun, Jimin Xiao, Eng Gee Lim, Bingfeng Zhang, and Yao Zhao. Fast template matching and update for video object tracking and segmentation. In CVPR, 2020. 2
- [46] P. Sundberg, T. Brox, M. Maire, P. Arbelaez, and J. Malik. Occlusion boundary detection and figure/ground assignment from optical flow. In *CVPR*, 2011. 1
- [47] Pavel Tokmakov, Jie Li, and Adrien Gaidon. Breaking the "Object" in Video Object Segmentation. In CVPR, 2023. 1, 2
- [48] David Tsai, Matthew Flagg, and James M. Rehg. Motion Coherent Tracking with Multi-label MRF optimization. In *BMVC*, 2010. 1

- [49] Paul Voigtlaender and Bastian Leibe. Online Adaptation of Convolutional Neural Networks for the 2017 DAVIS Challenge on Video Object Segmentation. In CVPRW, 2017. 2
- [50] Paul Voigtlaender and Bastian Leibe. Online adaptation of convolutional neural networks for video object segmentation. In *BMVC*, 2017. 2
- [51] Paul Voigtlaender, Yuning Chai, Florian Schroff, Hartwig Adam, Bastian Leibe, and Liang-Chieh Chen. Feelvos: Fast end-to-end embedding learning for video object segmentation. In *CVPR*, 2019. 2
- [52] Paul Voigtlaender, Jonathon Luiten, Philip HS Torr, and Bastian Leibe. Siam r-cnn: Visual tracking by re-detection. In *CVPR*, 2020. 2
- [53] Paul Voigtlaender, Lishu Luo, Chun Yuan, Yong Jiang, and Bastian Leibe. Reducing the Annotation Effort for Video Object Segmentation Datasets. In WACV, 2021. 1, 2, 7
- [54] Paul Voigtlaender, Soravit Changpinyo, Jordi Pont-Tuset, Radu Soricut, and Vittorio Ferrari. Connecting Vision and Language with Video Localized Narratives. In *CVPR*, 2023. 1, 2, 5, 8
- [55] Carl Vondrick, Abhinav Shrivastava, Alireza Fathi, Sergio Guadarrama, and Kevin Murphy. Tracking emerges by colorizing videos. In *ECCV*, 2018. 1
- [56] Qiang Wang, Li Zhang, Luca Bertinetto, Weiming Hu, and Philip HS Torr. Fast online object tracking and segmentation: A unifying approach. In CVPR, 2019. 2
- [57] Weiyao Wang, Matt Feiszli, Heng Wang, and Du Tran. Unidentified video objects: A benchmark for dense, openworld segmentation. In *ICCV*, 2021. 8
- [58] Xiaolong Wang, Allan Jabri, and Alexei A. Efros. Learning Correspondence from the Cycle-Consistency of Time. In *CVPR*, 2019. 1
- [59] Ning Xu, Linjie Yang, Yuchen Fan, Dingcheng Yue, Yuchen Liang, Jianchao Yang, and Thomas Huang. Youtube-vos: A large-scale video object segmentation benchmark. arXiv preprint arXiv:1809.03327, 2018. 1, 2
- [60] Linjie Yang, Yuchen Fan, and Ning Xu. Video instance segmentation. In *ICCV*, 2019. 2
- [61] Zongxin Yang, Yunchao Wei, and Yi Yang. Associating Objects with Transformers for Video Object Segmentation. In *NeurIPS*, 2021. 1, 2
- [62] Bin Zhao, Goutam Bhat, Martin Danelljan, Luc Van Gool, and Radu Timofte. Generating masks from boxes by mining spatio-temporal consistencies in videos. In *Proceedings* of the IEEE/CVF International Conference on Computer Vision, pages 13556–13566, 2021. 2
- [63] Yang Zheng, Adam W. Harley, Bokui Shen, Gordon Wetzstein, and Leonidas J. Guibas. Pointodyssey: A large-scale synthetic dataset for long-term point tracking. In *ICCV*, 2023. 3