

This CVPR paper is the Open Access version, provided by the Computer Vision Foundation. Except for this watermark, it is identical to the accepted version; the final published version of the proceedings is available on IEEE Xplore.

Towards General Robustness Verification of MaxPool-based Convolutional Neural Networks via Tightening Linear Approximation

Yuan Xiao¹, Shiqing Ma², Juan Zhai², Chunrong Fang¹^{*}, Jinyuan Jia³, Zhenyu Chen^{1,4*}

¹ State Key Laboratory for Novel Software Technology, Nanjing University, China

²University of Massachusetts Amherst, United States ³ Pennsylvania State University, United States ⁴ Shenzhen Research Institute, Nanjing University, China

Abstract

The robustness of convolutional neural networks (CNNs) is vital to modern AI-driven systems. It can be quantified by formal verification by providing a certified lower bound, within which any perturbation does not alter the original input's classification result. It is challenging due to nonlinear components, such as MaxPool. At present, many verification methods are sound but risk losing some precision to enhance efficiency and scalability, and thus, a certified lower bound is a crucial criterion for evaluating the performance of verification tools. In this paper, we present MaxLin, a robustness verifier for Maxpoolbased CNNs with tight Linear approximation. By tightening the linear approximation of the MaxPool function, we can certify larger certified lower bounds of CNNs. We evaluate MaxLin with open-sourced benchmarks, including LeNet and networks trained on the MNIST, CIFAR-10, and Tiny ImageNet datasets. The results show that MaxLin outperforms state-of-the-art tools with up to 110.60% improvement regarding the certified lower bound and 5.13 \times speedup for the same neural networks. Our code is available at https://github.com/xiaoyuanpigo/maxlin.

1. Introduction

Convolutional neural networks (CNNs) have achieved remarkable success in various applications, such as speech recognition [47] and image classification [34]. However, accompanied by outstanding effectiveness, neural networks are often vulnerable to environmental perturbation and adversarial attacks [31, 39]. Such fragility will lead to disastrous consequences in safety-critical domains, e.g., selfdriving [16] and face recognition [17]. Therefore, a formal and deterministic robustness guarantee is indispensable before a network is deployed [3].

The methodology of robustness verification can be divided into two categories: complete verifiers and incomplete verifiers. Complete methods [20, 21] can verify the robustness of piece-wise linear networks without losing any precision but fail to work on more complex network structures [25]. Incomplete but sound verification [19, 38, 43, 51] aims to scale to different types of CNNs. The major challenge of robustness verification of CNNs stems from their non-linear properties. Most incomplete verifiers [19, 28, 41, 43, 48] focus on the ReLU- and Sigmoidbased networks whose activations are uni-variate functions and are simple to verify, ignoring multi-variate functions like MaxPool. Multi-variate function MaxPool is widely adopted in CNNs [18, 26, 46] yet is far more complex to verify. Until recently, some attempts [4, 27, 37, 45] have been made to certify the robustness of MaxPool-based CNNs. Unfortunately, many of these verification frameworks [37, 41, 48] can only certify l_{∞} perturbation form. Furthermore, these existing methods are limited in terms of (1) efficiency: multi-neuron relaxation [33] fail to scale to larger models due to long calculation time; (2) precision: single-neuron relaxation [4, 27, 37, 45] has loose certified lower bounds because of imprecise approximation.

To address the above challenges, in this work, we propose MaxLin, an efficient and tight verification framework for MaxPool-based networks via tightening linear approximation. Specifically, to tighten linear approximation, we minimize the maximum value of the upper linear bound and minimize the average precision loss of the lower linear bound of MaxPool. We also prove that our proposed upper bound is block-wise tightest. Compared with existing neuron-wise tightness, our method acheives better certified results. Further, based on single-neuron relaxation, MaxLin gives the linear bounds directly after choosing the first and second maximum values of the upper and lower bound of the MaxPool's input. Thus, MaxLin has high computation efficiency. A simple example of MaxLin's computation process is shown in Figure 1. Moreover, MaxLin easily integrates with state-of-the-art verifiers, e.g., CNN-Cert [4],

^{*}Chunrong Fang and Zhenyu Chen are the corresponding authors.

3DCertify [27], and α , β -CROWN [41, 48]. The integration allows MaxLin to certify different types of MaxPoolbased networks (e.g., CNNs or PointNet) with various activation functions (e.g., Sigmoid, Artan, Tanh or ReLU) against l_1 , l_2 , l_{∞} -norm perturbations.

We evaluate MaxLin with open-sourced benchmarks on the MNIST [24], CIFAR-10 [23], and Tiny ImageNet [11] datasets. The experiment results show that MaxLin outperforms the state-of-the-art techniques including CNN-Cert [4], DeepPoly [37], 3DCertify [27], and Ti-Lin [45] with up to 110.60%, 62.17%, 39.94%, and 49.26% improvement in terms of tightness, respectively. MaxLin has higher efficiency with up to $5.13 \times$ speedup than 3DCertify and comparable efficiency as CNN-Cert, DeepPoly, and Ti-Lin. Further, we compare MaxLin with branch and bound (BaB) methods, including α,β -CROWN [41, 48, 50], ERAN¹ and MN-BaB [12], on ERAN benchmarks. The results show that MaxLin has much higher certified accuracy and less time cost across different perturbation ranges.

In summary, our work proposes an incomplete robustness verification technique, MaxLin, with tighter linear approximation and better efficiency, which works for various CNNs and l_p -norm perturbations. By tightening linear approximation for MaxPool, our approach outperforms the state-of-the-art tools with up to 110.60% improvement to the certified robustness bounds and up to $5.13 \times$ speedup.

2. Related Work

We now introduce some topics closely related to robustness verification and then introduce other related robustness verification techniques.

2.1. Adversarial Attacks and Defenses

Many research studies [7–9, 15, 36, 39, 42] show machine learning models are vulnerable to adversarial examples. Adversarial examples pose severe concerns for the deployment of machine learning models in security and safety-critical applications such as autonomous driving. To defend against adversarial examples, many defenses [10, 15, 19–21, 28, 29, 41, 43, 48] were proposed. Empirical defenses [5, 35] cannot provide a formal robustness guarantee and they are often broken by adaptive, unseen attacks [1, 6, 14]. Thus, we study certified defenses in this work. In particular, we focus on MaxPool-based convolutional neural networks which are widely used for image classification.

2.2. Robustness Verification for MaxPool-based CNNs

As MaxPool is hard to verify, only a few research on robustness verification takes MaxPool into consideration. Recently, a survey on certified defense is proposed [30]. Verification approaches are usually divided into two classes: complete verification and incomplete verification. As for complete verifiers, Marabou [21] extends Reluplex [20] and proposes a precise SMT-based verification framework to verify arbitrary piece-wise linear network, including ReLUbased networks with MaxPool lavers. However, this complete method cannot apply to other non-linear functions, such as Sigmoid and Tanh. Recently, PRIMA [33] proposes a general verification framework based on multi-neuron relaxation and can apply to MaxPool-based networks. Further, MN-BaB [12] proposes a complete neural network verifier that builds on the tight multi-neuron constraints proposed in PRIMA. However, multi-neuron relaxation methods may contain an exponential number of linear constraints at the worst case [40] and cannot verify large models in a feasible time(one day per input) [25].

To break the scalability barrier of the above work and accelerate the verification process, linear approximation based on single-neuron relaxation has been created. CNN-Cert [4] proposes an efficient verification framework with non-trivial linear bounds for MaxPool. However, CNN-Cert is loose in terms of tightness and only applies to layered CNNs and ResNet. DeepPoly [37] proposes a versatile verification framework for different networks. However, it certifies very loose robustness bounds and certifies robustness only against l_{∞} perturbation form. Recently, 3DCertify propose a novel verifier built atop DeepPoly and can certify the robustness of PointNet. 3DCertify uses the Double Description method to tighten the linear approximation for MaxPool. However, its linear approximation is still loose and it is time-consuming. Ti-Lin [45] proposes the neuronwise tightest linear bounds for MaxPool by producing the smallest over-approximation zone. However, MaxPool often comes after ReLU, Sigmoid, or other non-linear layers, which pose a big challenge to tighten and thus, Ti-Lin is still loose in tightness.

3. Preliminaries

This section introduces the minimal necessary background of our approach.

3.1. MaxPool-based Neural Networks

We focus on certifying the robustness of MaxPool-based networks for classification tasks. Our methods can refine the abstraction of the MaxPool function in arbitrary networks. For simplicity, we formally use $F : \mathbb{R}^{n_0} \to \mathbb{R}^{n_K}$ to represent a neural network classifier with (K+1) layers and $F = f^K \circ f^{K-1} \circ \cdots f^2 \circ f^1$. Here $f^1 :$ $\mathbb{R}^{n_0} \to \mathbb{R}^{n_1}, \cdots, f^K : \mathbb{R}^{n_{K-1}} \to \mathbb{R}^{n_K}$. The symbol $f^i, i = 1, \cdots, K$ could be an affine, activation, fully connected, or MaxPool function. In this work, the non-linear

¹ERAN: https://github.com/eth-sri/eran

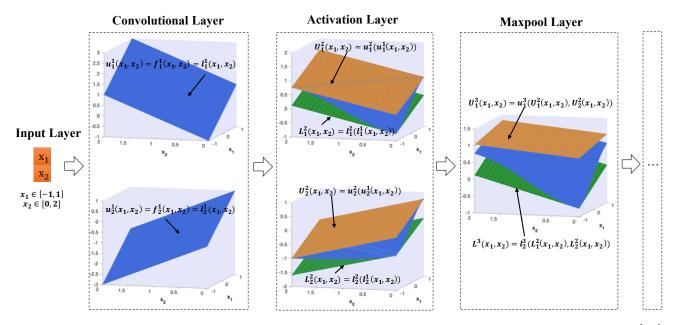


Figure 1. A toy example of MaxLin linear approximation. To simplify, the input size is two, and the perturbation radius is one. $l_i^k(x_i^k)$ and $u_i^k(x_i^k)$ are the lower and upper linear bounds of the output of the *i*-th neuron (x_i^k) in the *k*-th layer, respectively. $L_i^k(x_1, x_2)$ and $U_i^k(x_1, x_2)$ are the global lower and upper linear bounds of the output of the *i*-th neuron in the *k*-th layer, respectively. The blue surface is the output of the current neuron, and the activation function here is the Tanh function.

block in neural architectures could be activation or activation+MaxPool. The MaxPool function is defined as follows.

$$MaxPool(x_{i_1}, \cdots, x_{i_n}) = max\{x_{i_1}, \cdots, x_{i_n}\}$$

where i_1, \dots, i_n are the indexes of the input that will be pooled associated with the *i*-th output of the current layer.

As for other notations used in our approach, n_k represents the number of neurons in the k-th layer and [K] represents the set $\{1, \dots, K\}$. $F_j^k(\boldsymbol{x}) : \mathbb{R}^{n_0} \to \mathbb{R}$ to denote the *j*-th output of the k-th layer and $\boldsymbol{x^{k-1}}$ to denote the input of the k-th layer.

3.2. Robustness Verification For Neural Networks

Robustness verification aims to find the minimal adversarial attack range. In other words, robustness verification can give the largest certified robustness bound, within which there exist no adversarial examples around the original input. Such the maximum absolute safe radius is defined as local robustness bound ϵ_r , which are the formal robustness guarantees provided by complete verifiers.

Define x_0 be an input data point. Let $\mathbb{B}_p(x_0, \epsilon)$ denotes x_0 perturbed within an l_p -normed ball with radius ϵ , that is $\mathbb{B}_p(x_0, \epsilon) = \{x | ||x - x_0||_p \le \epsilon\}$. We focus on l_1, l_2 , and l_∞ adversary, i.e. $p = 1, 2, \infty$. Let t denote the true label of x_0 . Then local robustness bound is defined as follows.

Definition 1 (Local robustness bound). *F* is a neural network and $\epsilon_r \geq 0$. ϵ_r is called as the local robustness bound of the input \mathbf{x}_0 in the neural network *F* if

$$(\arg\max_{i} F_{i}(\boldsymbol{x}) = t, \forall \boldsymbol{x} \in \mathbb{B}_{p}(\boldsymbol{x}_{0}, \epsilon_{r})) \land (\forall \delta > 0, \exists \boldsymbol{x}_{\boldsymbol{a}} \in \mathbb{B}_{p}(\boldsymbol{x}_{0}, \epsilon + \delta) s.t. \arg\max_{i} F_{i}(\boldsymbol{x}_{\boldsymbol{a}}) \neq t).$$

It is of vital importance to certify local robustness bound for networks. However, it is an NP-complete problem for the simple ReLU-based fully-connected networks [20] and computationally expensive with the worse case of exponential time complexity [30]. Therefore, it is practical to lose some precision to certify a lower bound than ϵ_r , which is provided by incomplete verifiers.

Definition 2 (Certified lower bound). *F* is a neural network and $\epsilon_l \geq 0$. ϵ_l is called as a certified lower bound of the input \mathbf{x}_0 in the neural network *F* if $(\epsilon_l < \epsilon_r) \land$ (arg max $F_i(\mathbf{x}) = t, \forall \mathbf{x} \in \mathbb{B}_p(\mathbf{x}_0, \epsilon_l)$).

Because incomplete verifier risks precision loss to gain scalability and efficiency, the value of ϵ_l becomes a key criterion to evaluate the tightness of robustness verification methods and is used as the metric for tightness in our approach.

3.3. Linear Approximation

Define l^{k-1}, u^{k-1} are the lower and upper bound of the input of the k-th layer, that is, $x^{k-1} \in [l^{k-1}, u^{k-1}]$. The essence of linear approximation technique is giving linear bounds to every layer, that is $\forall k \in [K], l^k(x^{k-1}) \leq f^k(x^{k-1}), \forall x^{k-1} \in [l^{k-1}, u^{k-1}]$.

Definition 3 (Upper/Lower linear bounds). Let s^i be the input associated with the the *i*-th neuron ouput and $f_i^k(s^{i,k-1})$ be the function of the *i*-th neuron in the *k*-th layer of neural network F. With $x^{k-1} \in [l^{k-1}, u^{k-1}] \subset$ $\mathbb{R}^{n_{k-1}}$, if $s^{i,k-1} \subset \mathbb{R}^n$ and there exists $a_u^k, a_l^k \in \mathbb{R}^n$ and $b_u^k, b_l^k \in \mathbb{R}$ such that $\forall s^{i,k-1} \subset x^{k-1} \in [l^{k-1}, u^{k-1}]$,

$$\begin{split} u_i^k(s^{i,k-1}) &= a_u^k s^{i,k-1} + b_u^k, l_i^k(x^{k-1}) = a_l^k s^{i,k-1} + b_l^k \\ l_i^k(s^{i,k-1}) &\leq f_i^k(s^{i,k-1}) \leq u_i^k(s^{i,k-1}) \\ \end{split}$$

then, $u_i^k(s^{i,k-1})$ and $l_i^k(s^{i,k-1})$ are called upper and lower linear bounds of $f_i^k(s^{i,k-1})$, respectively.

It is worth mentioning that n is determined by the type of $f_i^k(s^{i,k-1})$. When $f_i^k(s^{i,k-1})$ is a univariate function(such as ReLU, Sigmoid, Tanh, or Arctan), n = 1. When $f_i^k(s^{i,k-1})$ is a multivariate function, n is equal to the dimension of $s^{i,k-1}$. For example, when $f_i^k(s^{i,k-1})$ is MaxPool, n is equal to the size of the input to be pooled; When the k-th layer is a convolutional layer, n corresponds to the size of the weight filter, and the linear constraints are

$$u^{k}(s^{i,k-1}) = w * s^{i,k-1} + b, l^{k}(s^{i,k-1}) = w * s^{i,k-1} + b$$

where * is the convolution operation. w and b are the filter's weights and biases, respectively. When the k-th layer is a fully-connected layer, $n = n_{k-1}$ and the linear constraints are

$$u^k({\bm{x^{k-1}}}) = {\bm{ws^{i,k-1}}} + {\bm{b}}, l^k({\bm{s^{i,k-1}}}) = {\bm{ws^{i,k-1}}} + {\bm{b}}$$

where w and b are the weights and biases assosicated with the *i*-th ouput neuron in the fully-connected layer, respectively.

After giving linear constraints to the predecessor layers, we can compute the global linear bounds of the current layer, which is represented as:

$$L^k(\boldsymbol{x^0}) := \boldsymbol{A_l^k x^0} + \boldsymbol{B_l^k}, U^k(\boldsymbol{x^0}) := \boldsymbol{A_u^k x^0} + \boldsymbol{B_u^k}$$

where $L^k(\mathbf{x^0}) \leq F^k(\mathbf{x^0}) \leq U^k(\mathbf{x^0}), \forall \mathbf{x^0} \in \mathbb{B}_p(\mathbf{x_0}, \epsilon).$ The whole procedure is a layer-by-layer process from the first hidden layer to the last output layer, and we can compute a certified lower bound after we get the global linear bounds of the output layer.

4. MaxLin: A Robustness Verifier for MaxPool-based CNNs

In this section, we present MaxLin, a tight and efficient robustness verifier for MaxPool-based networks.

4.1. Tightening Linear Approximation for MaxPool

In this subsection, we propose our MaxPool linear bounds. We use $f(x_1, \dots, x_n) = max\{x_1, \dots, x_n\}$ to represent the MaxPool function without loss of generality.

Theorem 1. Given $f(x_1, \dots, x_n) = max\{x_1, \dots, x_n\}$, $x_i \in [l_i, u_i]$, we select the first and the second maximum values of the set $\{u_i | i = 1, \dots, n\}$ and assume their indexs are i, j, respectively. We use l_{max} to denote the maximum value of the set $\{l_i | i = 1, \dots, n\}$. Define $m = (m_1, \dots, m_n) = (\frac{u_1+l_1}{2}, \dots, \frac{u_n+l_n}{2}) \in \mathbb{R}^n$. Then, the linear bounds of the MaxPool function are:

Upper linear bound:

 $u(x_1, \cdots, x_n) := \sum_i a_i(x_i - l_i) + b$. Specifically, there are two different cases:

Case 1: If $(l_i = l_{max}) \land (l_i \ge u_j)$, $a_i = 1; b = l_i; a_k =$ $0, \forall k \neq i.$

Case 2: Otherwise, $a_i = \frac{u_i - u_j}{u_i - l_i}; b = u_j; a_k = 0, \forall k \neq i$ i.

Lower linear bound: $l(x_1, \cdots, x_n) = x_j, j = \arg \max_i(m_i).$

4.2. Block-wise Tightest Property

Existing methods [4, 19, 22, 37, 45] give the neuronwise tightest linear bounds, producing the smallest the over-approximation zone for the ReLU, Sigmoid, Sigmoid(x)Tanh(y), x · Sigmoid(y) and MaxPool functions, respectively. This notion ignores the interleavings of neurons and leads to non-optimal results. In this paper, we introduce the notion of block-wise tightest, that is, the volume of the over-approximation zone between the global linear bounds of the ReLU+MaxPool block is the minimum. This notion considers the interleavings of neurons, and the achieved results will be superior to existing neuron-wise tightest. Without loss of generality, we assume Activation is at the k-th layer, and we use $U_b^{k+1}(\cdot)$ and $L_b^{k+1}(\cdot)$ to denote the global upper and lower linear bounds of the Activation+MaxPool block, respectively. Then, we define the notion of block-wise tightest as follows:

Definition 4 (Block-wise Tightest). The global linear bounds of the Activation+MaxPool block are $U_b^{k+1}(\boldsymbol{x^k})$ and $L_b^{k+1}(\mathbf{x}^k)$, respectively. Then, we define $U_b^{k+1}(\mathbf{x}^k)$ and $L_b^{k+1}(\mathbf{x}^k)$ is the block-wise tightest if and only if $\iint_{\mathbf{x}^{k-1} \in [l^{k-1}, u^{k-1}]} (U_b^{k+1}(\mathbf{x}^{k-1}) - L_b^{k+1}(\mathbf{x}^{k-1})) d\mathbf{x}^{k-1}$ reach the minimum.

Furthermore, if the non-linear block is ReLU+MaxPool and the abstraction for ReLU is not precise and instead uses the neuron-wise tightest upper linear bound, then MaxLin has the provably block-wise tightest upper linear bound.

Theorem 2. If the preceding layer of the MaxPool function is ReLU with $u(x) = \frac{u}{u-l}(x-l)$ as the upper linear bound [4, 37, 48], the upper linear bound in Theorem 1 is the block-wise tightest.

We put the proofs of Theorem 1 and Theorem 2 in the supplementary material.

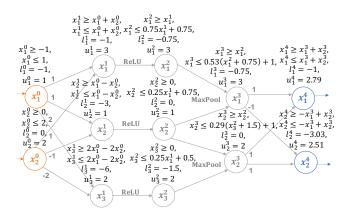


Figure 2. A toy example of how MaxLin computing global bounds l^{κ} and u^{κ} against l_{∞} adversary. The first, second, third, and fourth hidden layers are the affine, ReLU, MaxPool, and affine functions, respectively.

4.3. Computing Certified Lower Bounds

The whole process of computing certified lower bounds can be divided into two parts: (i) computing the global upper and lower bounds l^{K}, u^{K} of the network output $F^{K}(x)$ and (ii) searching the maximal certified lower bound.

4.3.1 Computing the global upper and lower bounds l^{K}, u^{K} of the network output $F^{K}(x)$

Given a certain perturbation range ϵ and an original input x_0 , MaxLin can tightly compute the global upper and lower bounds l^K, u^K of the network output $F^K(x)$ to check whether ϵ is a certified safe perturbation radius or not.

This process starts at a basic step, that is, we give a pair of linear bounds with the input range $\mathbb{B}_p(\mathbf{x_0}, \epsilon)$ of $f^1(\mathbf{x})$, and then with k = 1, we compute l^1, u^1 based on Equation (1) which are deduced [43] by Holder's inequality.

$$F^{k}(\boldsymbol{x}) \leq \epsilon \|\boldsymbol{A}_{\boldsymbol{u}}^{k}\|_{q} + \boldsymbol{A}_{\boldsymbol{u}}^{k}\boldsymbol{x}_{0} + \boldsymbol{B}_{\boldsymbol{u}}^{k},$$

$$F^{k}(\boldsymbol{x}) \geq -\epsilon \|\boldsymbol{A}_{l}^{k}\|_{q} + \boldsymbol{A}_{l}^{k}\boldsymbol{x}_{0} + \boldsymbol{B}_{l}^{k}$$
(1)

where $\|\cdot\|_q$ is l_q norm and $\frac{1}{p} + \frac{1}{q} = 1$. In our work, we focus on l_1, l_2, l_∞ -norm adversary and thus, $p = 1, 2, \infty$.

In the second step, without loss of generality, we assume the current layer is the k-th layer. Given l^{k-1} , u^{k-1} , we give upper and lower linear bounds $u^k(x)$, $l^k(x)$, respectively. Then, we use Equation (1) to attain l^k , u^k by backsubstitution [37], which we will illustrate in detail later. k in the second step can be all positive integers that are smaller than K. Repeating the second step from k = 2 to k = K, we can get the value of l^K and u^K . If $l_t^K \geq u_j^K$, $\forall j \neq t, j \in [n_K]$, ϵ is a certified safe perturbation radius.

A toy example. To better illustrate the process of backsubstitution, we give a toy example of how we compute l^K and u^K of a five-layer fully-connected network, whose biases are zero(see Figure 2). The *i*-th neuron at the *k*th layer is represented as x_i^k and the perturbed input is within $\mathbb{B}_{\infty}([0, 1]^T, 1)$. The input layer(orange) and the output layer(blue) both have two nodes, and the MaxPool function is a bivariate function for simplicity. In this example, x_1^4 is the output neuron of the true label.

Concretely, We get the value of u_2^4 by backsubstitution:

$$\begin{aligned} x_2^4 &\leq -x_1^3 + x_2^3 \\ &\leq -x_1^2 + 0.29(x_3^2 + 1.5) + 1 \\ &\leq -x_1^1 + 0.29(0.25x_1^1 + 2) + 1 \\ &\leq -0.93(x_1^0 + x_2^0) + 1.58 \\ &\leq -0.93(-1+0) + 1.58 \\ &\leq 2.51 \end{aligned}$$

Therefore, $u_2^4 = 2.51$. We get $l_1^4 = -1$, $u_1^4 = 2.79$, $l_2^4 = -3.03$ similarly. $u_2^4 \ge l_1^4$ means that $\epsilon = 1$ is not a certified safe perturbation range, and we need to decrease ϵ to find the maximal robustness lower bound that we could certify.

Algorithm 1 Computing certified lower bound							
Require: model F, input \boldsymbol{x} , true label t ;							
Ensure: ϵ_l ;							
1: Let $\epsilon_0 \leftarrow 0.005, \epsilon_l \leftarrow \epsilon_0, \epsilon_{min} \leftarrow 0, \epsilon_{max} \leftarrow 1$.							
2: for i=0 to 14 do							
3: Compute l^{K} , u^{K} of $F(x)$, where $x \in \mathbb{B}_{p}(x_{0}, \epsilon_{l})$							
4: if $l_t^K \ge max_{j \neq t}(u_j^K)$ then							
5: $\epsilon_{min} = \epsilon_l$							
6: $\epsilon_l = min(2\epsilon_l, \frac{\epsilon_{max} + \epsilon_{min}}{2});$							
7: else							
8: $\epsilon_{max} = \epsilon_l$							
9: $\epsilon_l = max(\frac{\epsilon_l}{2}, \frac{\epsilon_{max} + \epsilon_{min}}{2});$							
10: end if							
11: end for							
12: return ϵ_l							

4.3.2 Computing maximal certified lower bound ϵ_l

We use the binary search algorithm to find the maximal certified lower bound, which is the certified lower bound results in our work(see Algorithm 1). To make sure the perturbation range is larger than zero, we decrease or increase the perturbation range(lines 1, 6, and 9). When the perturbation range is certified safe(line 4), we then increase ϵ (line 6); When ϵ cannot be certified safe, we then decrease ϵ (line 9). The difference between ϵ_{max} and ϵ_{min} is already reasonably small($\leq 2^{-15}$) after the process is repeated 15

times. Finally, after the above checking process is repeated 15 times, the algorithm will terminate and return ϵ_l as the certified lower bound results. For a K-layer convolutional network, if we assume that the k-th layer has n_k neurons and the filter size is $k \times k$, the time complexity of MaxLin is $\mathcal{O}(K^2 \times \max n_k^3)$. Detailed analysis are in the supplementary material.

5. Experimental Evaluation

In this section, we conduct extensive experiments on CNNs by comparing MaxLin with four state-of-theart backsubstitution-based tools (CNN-Cert [4], Deep-Poly [37], 3DCertify [27], and Ti-Lin [45]). Further, we compare MaxLin with BaB and multi-neuron abstraction tools (α , β -CROWN [41, 48, 50], ERAN and MN-BaB [12]). The experiments run on a server running a 48 core Intel Xeon Silver 4310 CPU and 125 GB of RAM.

5.1. Experimental Setup

Framework. The linear bounds of MaxLin are independent of the concrete verifier, and thus, we instantiate CNN-Cert [4] and 3DCertify [27] verifiers with MaxLin to certify the robustness of CNNs. Concretely, CNN-Cert verifier is the state-of-the-art verification framework and can support the l_1, l_2, l_{∞} perturbation form, while 3DCertify verifier is built atop ERAN framework and can certify various networks against l_{∞} perturbation and other perturbation forms (such as rotation).

Linear bounds for activations. As for the linear approximation of activations, we choose linear bounds in VeriNet [19] as our Sigmoid/Tanh/Arctan's linear bounds. Further, we choose linear bounds in DeepPoly [37] as our ReLU's linear bounds. These linear bounds are all the provable neuron-wise tightest [51] and stand for the highest precision among other relevant work [30]. It is noticeable that when we compare MaxLin to other tools, only the linear bounds for MaxPool are different for a fair comparison, that is, both the linear bounds of the activation functions and the other experiment setup are the same.

Datasets. Our experiments are conducted on MNIST, CIFAR-10, and Tiny ImageNet, the well-known image datasets. The MNIST [24] is a dataset of 28×28 handwritten digital images in 10 classes(from 0 to 9). CIFAR-10 [23] is a dataset of 60,000 $32 \times 32 \times 3$ images in 10 classes. Tiny ImageNet [11] consists of 100,000 $64 \times 64 \times 3$ images in 200 classes. The value of each pixel is normalized into [0,1] and thus, the perturbation radius is in [0,1].

Benchmarks. We evaluate the performance of MaxLin on two classes of maxpool-based networks: (I) CNNs, whose activation function is the ReLU function and with Batch Normalization; (II) LeNet, whose activation function is the Sigmoid, tanh, or arctan function. The networks used

in experiments are all open-sourced and come from ERAN and CNN-Cert.

Metrics. We refer to the metrics in CNN-Cert. As for **tightness**, we use $\frac{100(\epsilon_l'-\epsilon_l)}{\epsilon_l}\%$ to quantify the percentage of improvement, where ϵ_l' and ϵ_l represent the average certified lower bounds certified by MaxLin and other comparative tools, respectively. As for **efficiency**, we record the average computation time over the correctly-classified images and use $\frac{t}{t'}$ to represent the speedup of MaxLin over other baseline methods, where t and t' are the average computation time of MaxLin and other tools, respectively. Some detailed experiment setups are in the Appendix.

5.2. Performance on CNN-Cert

As both MaxLin and Ti-Lin are built upon CNN-Cert, the state-of-the-art verification framework, we compare MaxLin to CNN-Cert and Ti-Lin. The generation way of the test set is the same as CNN-Cert, which generates 10 test images randomly.

As for the tightness, MaxLin outperforms CNN-Cert and Ti-Lin in all settings with up to 110.60% and 49.26% improvement in Table 1, respectively. The reason why MaxLin outperforms Ti-Lin, the neuron-wise tightest technique, is that minimizing the over-approximation zone is more effective for a single non-linear layer, whose nearest predecessor and posterior layers are linear. The MaxPool layer is usually placed after the activation layer and thus, Ti-Lin is inferior to MaxLin. As for time efficiency, as they share the same verification framework, CNN-Cert, and they can directly give linear bounds for MaxPool, the time cost of these three methods is almost the same.

5.3. Performance on ERAN

As MaxLin, DeepPoly, and 3DCertify are built upon the ERAN framework, which only can verify robustness against the l_{∞} adversary, we compare MaxLin with DeepPoly and 3DCertify atop ERAN framework. CNNs with 4, 5, and 6 layers are from CNN-Cert, and CNNs with 7 and 8 layers are not supported by ERAN due to some undefined operations in the networks. MNIST_LeNet_Arctan is not used in this experiment as ERAN does not support arctan. Furthermore, ERAN does not support Tiny ImageNet either. The generation way of the test set is the same as ERAN, which chooses the first 10 images to test tools.

As for tightness, MaxLin outperforms DeepPoly and 3DCertify with up to 62.17% and 39.94% improvement in Table 2, respectively. MaxLin computes much tighter certified lower bounds than 3DCertify in most cases, and the only bad result of MaxLin only occurs in MNIST_LeNet_Sigmoid when compared with 3DCertify. This is reasonable. As the weights and biases of networks are quite different from each other, which makes the performance of verifiers varies on different networks as discussed

Dataset	Network	l_p	Certified Bounds(10 ⁻⁵)			Bound Improv	vement(%)	Average Runtime(min)		
			CNN-Cert	Ti-Lin	MaxLin	vs. CNN-Cert	vs. Ti-Lin	CNN-Cert	Ti-Lin	MaxLin
	CNN	l_{∞}	1318	1837	2083	58.04 ↑	13.39↑	1.76	1.73	1.37
	4 layers	l_2	4427	6478	7131	61.08↑	10.08↑	1.39	1.38	1.40
	36584 nodes	l_1	8544	12642	13808	61.61↑	9.22↑	1.38	1.38	1.50
	CNN	l_{∞}	1288	1817	2712	110.60↑	49.26 ↑	8.44	8.76	7.82
	5 layers	l_2	5164	7359	9987	93.40 ↑	35.71↑	11.90	9.18	7.47
	52872 nodes	l_1	10147	14292	19000	87.25↑	32.94↑	10.77	9.46	7.70
	CNN	l_{∞}	1025	1382	1942	89.46 ↑	40.52 ↑	20.46	20.87	15.90
	6 layers	l_2	3954	5409	6981	76.56 ↑	29.06 ↑	20.56	20.41	15.94
	56392 nodes	l_1	7708	10455	13218	71.48 ↑	26.43↑	20.60	20.01	15.93
	CNN	l_{∞}	647	930	1289	99.23 ↑	38.60 ↑	24.71	24.55	18.91
	7 layers	l_2	2733	4022	5228	91.29 ↑	29.99 ↑	25.08	23.80	18.92
	56592 nodes	l_1	5443	8002	10248	88.28 ↑	28.07↑	22.86	22.87	18.78
	CNN	l_{∞}	847	1221	1666	96.69 ↑	36.45↑	26.51	26.66	22.19
MNIST	8 layers	l_2	3751	5320	6641	77.05 ↑	24.83↑	25.01	24.85	22.01
	56912 nodes	l_1	7515	10655	12897	71.62 ↑	21.04↑	23.72	24.23	22.27
	LeNet_ReLU	l_{∞}	1204	1864	2093	73.83↑	12.29 ↑	0.16	0.17	0.17
	3 layers	l_2	6534	10862	11750	79.83 ↑	8.18↑	0.16	0.17	0.17
	8080 nodes	l_1	17937	30305	32313	80.15 ↑	6.63↑	0.16	0.17	0.17
	LeNet_Sigmoid	l_{∞}	1684	2042	2567	52.43↑	25.71↑	0.26	0.28	0.27
	3 layers	l_2	9926	12369	14535	46.43 ↑	17.51↑	0.27	0.27	0.27
	8080 nodes	l_1	26937	33384	38264	42.05 ↑	14.62↑	0.27	0.27	0.27
	LeNet_Tanh	l_{∞}	613	817	943	53.83↑	15.42↑	0.27	0.27	0.27
	3 layers	l_2	3462	4916	5424	56.67 ↑	10.33↑	0.27	0.27	0.27
	8080 nodes	l_1	9566	13672	14931	56.08 ↑	9.21↑	0.27	0.27	0.27
	LeNet_Atan	l_{∞}	617	836	961	55.75↑	14.95 ↑	0.26	0.27	0.27
	3 layers	l_2	3514	5010	5517	57.00 ↑	10.12↑	0.28	0.27	0.27
	8080 nodes	l_1	9330	13345	14522	55.65↑	8.82↑	0.27	0.28	0.27
	CNN	l_{∞}	108	129	147	36.11↑	13.95↑	3.09	2.92	2.94
	4 layers	l_2	751	1038	1172	56.06↑	12.91↑	2.47	2.51	2.50
	49320 nodes	l_1	2127	3029	3392	59.47 ↑	11.98↑	2.46	2.48	2.49
	CNN	l_{∞}	115	146	169	46.96 ↑	15.75↑	13.10	13.04	13.0
	5 layers	l_2	953	1342	1519	59.39 ↑	13.19↑	12.39	12.69	12.6
	71880 nodes	l_1	2850	4087	4582	60.77 ↑	12.11	12.34	12.61	12.5
	CNN	l_{∞}	99	120	139	40.40 ↑	15.83↑	28.56	28.63	28.6
CIFAR-10	6 layers	l_2	830	1078	1217	46.63 ↑	12.89↑	27.63	27.89	27.49
	77576 nodes	l_1	2387	3174	3558	49.06↑	12.10	27.66	27.36	27.68
	CNN	l_{∞}	66	83	96	45.45↑	15.66↑	33.37	33.27	33.44
	7 layers	l_2	573	773	889	55.15↑	15.01	32.48	32.77	32.42
	77776 nodes	l_1^2	1673	2303	2623	56.78↑	13.89↑	33.56	32.55	32.90
	CNN	l_{∞}	56	70	85	51.79 ⁺	21.43	36.86	37.54	37.64
	8 layers	l_2	536	705	835	55.78↑	18.44	37.46	36.59	36.9
	78416 nodes	l_1^2	1609	2160	2532	57.36↑	17.22↑	36.89	37.01	37.3
	CNN	l_{∞}	77	123	128	66.23↑	4.07 ↑	184.94	183.98	185.8
Tiny ImageNet	7 layers	l_2	580	939	962	65.86 ↑	2.45↑	184.36	183.25	185.0
	703512 nodes	l_1	1747	2875	2934	67.95↑	2.05↑	193.62	183.93	184.03

Table 1. Averaged certified lower bounds and runtime on CNNs on MNIST, CIFAR-10, and Tiny ImageNet datasets tested by CNN-Cert, Ti-Lin, and MaxLin.

in [51]. However, we argue that MaxLin outperforms existing state-of-the-art verifiers on maxpool-based networks as MaxLin computes larger certified lower bounds in most cases.

As for time efficiency, 3DCertify is quite timeconsuming as it tries to find the best upper linear bound from the linear bounds set gained by the Double Description Method [13]. However, MaxLin can give the upper and lower linear bounds directly after choosing the first and second maximum values of the upper and lower bound of maxpool's input l and u and thus, is efficient. Therefore, MaxLin has up to $5.13 \times$ speedup compared with 3DCertify and almost the same time efficiency as DeepPoly in Table 2.

5.4. Evaluating The Block-wise Tightness

To further illustrate the superiority of the block-wise tightness, we compare MaxLin and the baselines by the volume of the Activation+MaxPool block. The pool size is 2×2 , and the number of inputs is 50. The Activation has three types: (i) ReLU, whose linear bounds are the provably neuron-wise tightest [37, 49]; (ii) Adaptive-ReLU [48], whose upper linear bounds is $u(x) = \frac{ReLU(u) - ReLU(l)}{u-l}$ and lower linear bounds is adaptive: $l(x) = ax, a \in [0, 1]$; (iii) Sigmoid, whose linear bounds are the provably neuron-wise tightest [19]. Specifically, we employ a random sampling approach to determine both the upper and lower bounds for each pixel, following a uniform distribution U(-10, 10). Simultaneously, we randomly select the value of a from

Table 2. Averaged certified lower bounds and runtime on CNNs on the MNIST and CIFAR-10 datasets tested by DeepPoly, 3DCertify, and MaxLin.

Dataset	Network	Certified Bounds(10 ⁻⁶)			Bound Imp	rovement(%)	Average Runtime(min)			Speedup
		DeepPoly	3DCertify	MaxLin	vs. DeepPoly	vs. 3DCertify	DeepPoly	3DCertify	MaxLin	vs. 3DCertify
MNIST	Conv_Maxpool	2802	3247	4544	62.17 ↑	39.94 ↑	0.54	1.21	0.58	2.09
	CNN, 4 layers	9375	10621	11272	20.23 ↑	6.13 ↑	1.34	4.44	1.48	3.01
	CNN, 5 layers	6642	7629	7948	19.66 ↑	4.18 ↑	5.40	13.13	5.51	2.38
	CNN, 6 layers	6339	7325	7554	19.17 ↑	3.13 ↑	11.88	27.87	12.47	2.23
	LeNet_ReLU	8849	10937	11225	26.85 ↑	2.63 ↑	0.14	0.69	0.19	3.70
	LeNet_Sigmoid	12122	14716	14506	19.67 ↑	-1.43↓	0.15	1.01	0.20	5.13
	LeNet_Tanh	2966	3637	3675	23.90 ↑	1.04 ↑	0.17	0.82	0.19	4.31
CIFAR-10	Conv_Maxpool	661	725	754	14.07 ↑	4.00 ↑	8.16	9.84	8.35	1.18
	CNN, 4 layers	1204	1460	1542	28.07 ↑	5.62 ↑	2.64	4.25	2.64	1.61
	CNN, 5 layers	1223	1537	1579	29.11 ↑	2.73 ↑	11.82	17.75	12.44	1.43
	CNN, 6 layers	1065	1415	1440	35.21↑	1.77 ↑	24.60	40.44	24.89	1.62

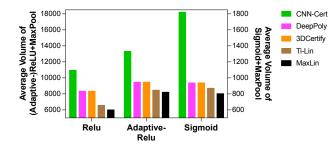


Figure 3. The average volume of the Activation+MaxPool block computed by CNN-Cert, DeepPoly, 3DCertify, Ti-Lin and MaxLin.

a uniform distribution U(0,1). Figure 3 shows the average volume of the Activation+MaxPool block computed by the baselines and MaxLin. Concretely, MaxLin has the smallest volume of the over-approximation zone of the ReLU+MaxPool and Adaptive-ReLU+MaxPool blocks among the baseline methods, which validates the correctness of Theorem 2. Further, in terms of S-shaped activation functions, MaxLin has the smallest results regarding the average volume. This shows that when the upper linear bound is not the provably block-wise tightest, MaxLin can also reduce the over-approximation zone of the non-linear block. Moreover, The results show that the neuron-wise tightest linear bounds (Ti-Lin) could only keep high precsion through one layer, while MaxLin could keep the tightness through one-block propagation. The results in Figure 3 are consistent with the results in Table 1 and 2 and indicate the advantage of the block-wise tightest upper linear bound in terms of precision.

5.5. Additional Experiments

We conduct additional experiments to further demonstrate the superiority and broad applicability of MaxLin. The detailed settings are in the Appendix, and we perform the following experiments: (I) We compare the output interval $[l^{K}, u^{K}]$ computed by MaxLin and Ti-Lin to further illstrates the advantages of the block-wise tightness over the neuron-wise tightness. (II) We conduct extensive experiments by comparing the time efficiency of BaB-based and backsubstitution-based verification frameworks. (III) We compare MaxLin with BaB-based verification frameworks, including VNN-COMP 2021-2023 [2, 32] winner α,β -CROWN [41, 48, 50], ERAN using multi-neuron abstraction and MN-BaB [12] on ERAN benchmark. (IV) We also conduct experiments by certifying the robustness of PointNet on the ModelNet40 dataset [44] to illustrate the broad applicability of MaxLin.

6. Conclusion

In this paper, we propose MaxLin, a tight linear approximation approach to MaxPool for computing larger certified lower bounds for CNNs. MaxLin has high execution efficiency as it uses the single-neuron relaxation technique and computes linear bounds with low computational consumption. MaxLin is built atop CNN-Cert and 3DCertify, two state-of-the-art verification frameworks, and thus, can certify the robustness of various networks(e.g., CNNs and PointNet) with arbitrary activation functions against l_1, l_2, l_{∞} perturbation form. We evaluate MaxLin with open-sourced benchmarks on the MNIST, CIFAR-10, and Tiny ImageNet datasets. The results show that MaxLin outperforms the SOTA tools with at most 110.60% improvement regarding the certified lower bound and 5.13 × speedup for the same neural networks.

7. Acknowledgements

The authors would like to thank the anonymous reviewers for their insightful comments. This work is supported partially by the National Natural Science Foundation of China (61932012, 62372228), the Science, Technology and Innovation Commission of Shenzhen Municipality under Grant (2021Szvup057), IARPA/ARO W911NF-19-S-0012, and NSF (2319944, 2238847).

References

- Anish Athalye, Nicholas Carlini, and David Wagner. Obfuscated gradients give a false sense of security: Circumventing defenses to adversarial examples. In *International conference on machine learning (ICML)*, pages 274–283, 2018. 2
- [2] Stanley Bak, Changliu Liu, and Taylor Johnson. The second international verification of neural networks competition (vnn-comp 2021): Summary and results. *arXiv preprint arXiv:2109.00498*, 2021. 8, 11
- [3] Mislav Balunovic, Maximilian Baader, Gagandeep Singh, Timon Gehr, and Martin Vechev. Certifying geometric robustness of neural networks. *Advances in Neural Information Processing Systems (NeurIPS)*, 32:1–11, 2019. 1
- [4] Akhilan Boopathy, Tsui-Wei Weng, Pin-Yu Chen, Sijia Liu, and Luca Daniel. Cnn-cert: an efficient framework for certifying robustness of convolutional neural networks. In *Proceedings of the AAAI Conference on Artificial Intelligence* (AAAI), pages 3240–3247, 2019. 1, 2, 4, 6, 11, 14
- [5] Jacob Buckman, Aurko Roy, Colin Raffel, and Ian Goodfellow. Thermometer encoding: One hot way to resist adversarial examples. In *International conference on learning representations (ICLR)*, 2018. 2
- [6] Nicholas Carlini and David Wagner. Adversarial examples are not easily detected: Bypassing ten detection methods. In Proceedings of the 10th ACM workshop on artificial intelligence and security, pages 3–14, 2017. 2
- [7] Nicholas Carlini and David Wagner. Towards evaluating the robustness of neural networks. In *IEEE S & P*, pages 39–57, 2017. 2
- [8] Jianbo Chen, Michael I Jordan, and Martin J Wainwright. Hopskipjumpattack: A query-efficient decision-based attack. In *IEEE S & P*, pages 1277–1294, 2020.
- [9] Pin-Yu Chen, Huan Zhang, Yash Sharma, Jinfeng Yi, and Cho-Jui Hsieh. Zoo: Zeroth order optimization based blackbox attacks to deep neural networks without training substitute models. In *Proceedings of the 10th ACM workshop on artificial intelligence and security*, pages 15–26, 2017. 2
- [10] Jeremy Cohen, Elan Rosenfeld, and Zico Kolter. Certified adversarial robustness via randomized smoothing. In *International conference on machine learning (ICML)*, pages 1310–1320, 2019. 2
- [11] Jia Deng, Wei Dong, Richard Socher, Li-Jia Li, Kai Li, and Li Fei-Fei. Imagenet: A large-scale hierarchical image database. In *IEEE Conference on Computer Vision and Pattern Recognition (CVPR)*, pages 248–255, 2009. 2, 6
- [12] Claudio Ferrari, Mark Niklas Muller, Nikola Jovanovic, and Martin Vechev. Complete verification via multineuron relaxation guided branch-and-bound. arXiv preprint arXiv:2205.00263, pages 1–15, 2022. 2, 6, 8, 11, 12
- [13] Komei Fukuda and Alain Prodon. Double description method revisited. In *Combinatorics and Computer Science*, pages 91–111, 2005. 7
- [14] Amin Ghiasi, Ali Shafahi, and Tom Goldstein. Breaking certified defenses: Semantic adversarial examples with spoofed robustness certificates. arXiv preprint arXiv:2003.08937, pages 1–16, 2020. 2

- [15] Ian J Goodfellow, Jonathon Shlens, and Christian Szegedy. Explaining and harnessing adversarial examples. arXiv preprint arXiv:1412.6572, 2014. 2
- [16] Divya Gopinath, Guy Katz, Corina S Păsăreanu, and Clark Barrett. Deepsafe: a data-driven approach for assessing robustness of neural networks. In *International symposium on automated technology for verification and analysis (ATVA)*, pages 3–19, 2018. 1
- [17] Gaurav Goswami, Nalini Ratha, Akshay Agarwal, Richa Singh, and Mayank Vatsa. Unravelling robustness of deep learning based face recognition against adversarial attacks. In *Proceedings of the AAAI Conference on Artificial Intelligence (AAAI)*, pages 1–10, 2018. 1
- [18] Kaiming He, Xiangyu Zhang, Shaoqing Ren, and Jian Sun. Deep residual learning for image recognition. In Proceedings of the IEEE conference on computer vision and pattern recognition (CVPR), pages 770–778, 2016. 1
- [19] Patrick Henriksen and Alessio Lomuscio. Efficient neural network verification via adaptive refinement and adversarial search. In *European Conference on Artificial Intelligence* (*ECAI*), pages 2513–2520, 2020. 1, 2, 4, 6, 7
- [20] Guy Katz, Clark Barrett, David L Dill, Kyle Julian, and Mykel J Kochenderfer. Reluplex: an efficient smt solver for verifying deep neural networks. In *International Conference* on Computer Aided Verification (CAV), pages 97–117, 2017. 1, 2, 3
- [21] Guy Katz, Derek A Huang, Duligur Ibeling, Kyle Julian, Christopher Lazarus, Rachel Lim, Parth Shah, Shantanu Thakoor, Haoze Wu, Aleksandar Zeljić, et al. The marabou framework for verification and analysis of deep neural networks. In *International Conference on Computer Aided Verification(CAV)*, pages 443–452, 2019. 1, 2
- [22] Ching-Yun Ko, Zhaoyang Lyu, Lily Weng, Luca Daniel, Ngai Wong, and Dahua Lin. Popqorn: quantifying robustness of recurrent neural networks. In *International Conference on Machine Learning (ICML)*, pages 3468–3477, 2019. 4
- [23] A. Krizhevsky and G. Hinton. Learning multiple layers of features from tiny images. *Master's thesis, Department of Computer Science, University of Toronto*, 2009. 2, 6
- [24] Yann LeCun. The mnist database of handwritten digits. http://yann.lecun.com/exdb/mnist/, page 1, 1998. 2, 6
- [25] Linyi Li, Tao Xie, and Bo Li. Sok: certified robustness for deep neural networks. *IEEE Symposium on Security and Pri*vacy (SP), pages 1–23, 2023. 1, 2
- [26] Zhuang Liu, Hanzi Mao, Chao-Yuan Wu, Christoph Feichtenhofer, Trevor Darrell, and Saining Xie. A convnet for the 2020s. In Proceedings of the IEEE/CVF conference on computer vision and pattern recognition (CVPR), pages 11976– 11986, 2022. 1
- [27] Tobias Lorenz, Anian Ruoss, Mislav Balunović, Gagandeep Singh, and Martin Vechev. Robustness certification for point cloud models. In *Proceedings of the IEEE/CVF International Conference on Computer Vision (ICCV)*, pages 7608– 7618, 2021. 1, 2, 6, 11
- [28] Zhaoyang Lyu, Ching-Yun Ko, Zhifeng Kong, Ngai Wong, Dahua Lin, and Luca Daniel. Fastened crown: tightened

neural network robustness certificates. In *Proceedings of the AAAI Conference on Artificial Intelligence (AAAI)*, pages 5037–5044, 2020. 1, 2

- [29] Aleksander Madry, Aleksandar Makelov, Ludwig Schmidt, Dimitris Tsipras, and Adrian Vladu. Towards deep learning models resistant to adversarial attacks. In *International Conference on Learning Representations (ICLR)*, 2018. 2
- [30] Mark Huasong Meng, Guangdong Bai, Sin Gee Teo, Zhe Hou, Yan Xiao, Yun Lin, and Jin Song Dong. Adversarial robustness of deep neural networks: a survey from a formal verification perspective. *IEEE Transactions on Dependable* and Secure Computing (TDSC), 1:1–18, 2022. 2, 3, 6
- [31] Seyed-Mohsen Moosavi-Dezfooli, Alhussein Fawzi, Omar Fawzi, and Pascal Frossard. Universal adversarial perturbations. In Proceedings of the IEEE conference on computer vision and pattern recognition (CVPR), pages 1765–1773, 2017. 1
- [32] Mark Niklas Müller, Christopher Brix, Stanley Bak, Changliu Liu, and Taylor T Johnson. The third international verification of neural networks competition (vnncomp 2022): summary and results. arXiv preprint arXiv:2212.10376, 2022. 8, 11
- [33] Mark Niklas Müller, Gleb Makarchuk, Gagandeep Singh, Markus Püschel, and Martin Vechev. Prima: general and precise neural network certification via scalable convex hull approximations. *Proceedings of the ACM on Programming Languages (POPL)*, pages 1–33, 2022. 1, 2
- [34] Siddhartha Sankar Nath, Girish Mishra, Jajnyaseni Kar, Sayan Chakraborty, and Nilanjan Dey. A survey of image classification methods and techniques. In *International conference on control, instrumentation, communication and computational technologies (ICCICCT)*, pages 554– 557, 2014. 1
- [35] Nicolas Papernot, Patrick McDaniel, Xi Wu, Somesh Jha, and Ananthram Swami. Distillation as a defense to adversarial perturbations against deep neural networks. In *IEEE S & P*, pages 582–597, 2016. 2
- [36] Samuel Henrique Silva and Peyman Najafirad. Opportunities and challenges in deep learning adversarial robustness: A survey, 2020. 2
- [37] Gagandeep Singh, Timon Gehr, Markus Püschel, and Martin Vechev. An abstract domain for certifying neural networks. *Proceedings of the ACM on Programming Languages* (*POPL*), pages 1–30, 2019. 1, 2, 4, 5, 6, 7, 11, 14
- [38] Gagandeep Singh, Timon Gehr, Markus Püschel, and Martin Vechev. Boosting robustness certification of neural networks. In *International Conference on Learning Representations (ICLR)*, pages 1–12, 2019. 1
- [39] Christian Szegedy, Wojciech Zaremba, Ilya Sutskever, Joan Bruna, Dumitru Erhan, Ian Goodfellow, and Rob Fergus. Intriguing properties of neural networks. *arXiv preprint arXiv:1312.6199*, pages 1–10, 2013. 1, 2
- [40] Christian Tjandraatmadja, Ross Anderson, Joey Huchette, Will Ma, Krunal Kishor Patel, and Juan Pablo Vielma. The convex relaxation barrier, revisited: tightened single-neuron relaxations for neural network verification. Advances in Neural Information Processing Systems (NeurIPS), 33:21675– 21686, 2020. 2

- [41] Shiqi Wang, Huan Zhang, Kaidi Xu, Xue Lin, Suman Jana, Cho-Jui Hsieh, and J Zico Kolter. Beta-crown: efficient bound propagation with per-neuron split constraints for neural network robustness verification. Advances in Neural Information Processing Systems (NeurIPS), 34:29909–29921, 2021. 1, 2, 6, 8, 11, 12
- [42] Baoyuan Wu, Li Liu, Zihao Zhu, Qingshan Liu, Zhaofeng He, and Siwei Lyu. Adversarial machine learning: A systematic survey of backdoor attack, weight attack and adversarial example, 2023. 2
- [43] Yiting Wu and Min Zhang. Tightening robustness verification of convolutional neural networks with fine-grained linear approximation. In *Proceedings of the AAAI Conference* on Artificial Intelligence(AAAI), pages 11674–11681, 2021. 1, 2, 5
- [44] Zhirong Wu, Shuran Song, Aditya Khosla, Fisher Yu, Linguang Zhang, Xiaoou Tang, and Jianxiong Xiao. 3d shapenets: A deep representation for volumetric shapes. In *Proceedings of the IEEE conference on computer vision and pattern recognition (CVPR)*, pages 1912–1920, 2015. 8, 12
- [45] Yuan Xiao, Tongtong Bai, Mingzheng Gu, Chunrong Fang, and Zhenyu Chen. Certifying robustness of convolutional neural networks with tight linear approximation. arXiv preprint arXiv:2211.09810, pages 1–15, 2022. 1, 2, 4, 6, 11
- [46] Saining Xie, Ross Girshick, Piotr Dollár, Zhuowen Tu, and Kaiming He. Aggregated residual transformations for deep neural networks. In *Proceedings of the IEEE conference* on computer vision and pattern recognition (CVPR), pages 1492–1500, 2017. 1
- [47] Wayne Xiong, Jasha Droppo, Xuedong Huang, Frank Seide, Mike Seltzer, Andreas Stolcke, Dong Yu, and Geoffrey Zweig. Achieving human parity in conversational speech recognition. arXiv preprint arXiv:1610.05256, pages 1–13, 2016. 1
- [48] Kaidi Xu, Huan Zhang, Shiqi Wang, Yihan Wang, Suman Jana, Xue Lin, and Cho-Jui Hsieh. Fast and complete: enabling complete neural network verification with rapid and massively parallel incomplete verifiers. *International Conference on Learning Representations (ICLR)*, pages 1–15, 2021. 1, 2, 4, 6, 7, 8, 11, 12
- [49] Huan Zhang, Tsui-Wei Weng, Pin-Yu Chen, Cho-Jui Hsieh, and Luca Daniel. Efficient neural network robustness certification with general activation functions. Advances in Neural Information Processing Systems (NeurIPS), pages 1–10, 2018. 7, 13, 14
- [50] Huan Zhang, Shiqi Wang, Kaidi Xu, Linyi Li, Bo Li, Suman Jana, Cho-Jui Hsieh, and J Zico Kolter. General cutting planes for bound-propagation-based neural network verification. Advances in Neural Information Processing Systems (NeurIPS), 35:1656–1670, 2022. 2, 6, 8, 11
- [51] Zhaodi Zhang, Yiting Wu, Si Liu, Jing Liu, and Min Zhang. Provably tightest linear approximation for robustness verification of sigmoid-like neural networks. In *IEEE/ACM International Conference on Automated Software Engineering* (ASE), pages 1–13, 2022. 1, 6, 7