



Semi-Supervised Semantic Segmentation with Pixel-Level Contrastive Learning from a Class-wise Memory Bank

Inigo Alonso¹ Alberto Sabater¹ David Ferstl² Luis Montesano^{1,3} Ana C. Murillo¹
¹RoPeRT group, at DIIS - I3A, Universidad de Zaragoza, Spain
²Magic Leap, Zürich, Switzerland
³Bitbrain, Zaragoza, Spain

{inigo, asabater, montesano, acm}@unizar.es, dferstl@magicleap.com

Abstract

This work presents a novel approach for semi-supervised semantic segmentation. The key element of this approach is our contrastive learning module that enforces the segmentation network to yield similar pixel-level feature representations for same-class samples across the whole dataset. To achieve this, we maintain a memory bank which is continuously updated with relevant and high-quality feature vectors from labeled data. In an end-to-end training, the features from both labeled and unlabeled data are optimized to be similar to same-class samples from the memory bank. Our approach not only outperforms the current state-of-the-art for semi-supervised semantic segmentation but also for semi-supervised domain adaptation on well-known public benchmarks, with larger improvements on the most challenging scenarios, i.e., less available labeled data. Code is available at https://github.com/ Shathe/SemiSeg-Contrastive

1. Introduction

The goal of semantic segmentation consists in assigning a semantic class label to each pixel in an image. It is an essential computer vision task for semantic scene understanding that plays a relevant role in many applications such as medical imaging [30] or autonomous driving [2]. As for many other computer vision tasks, deep convolutional neural networks have shown significant improvements in semantic segmentation [2, 19, 1]. All these examples follow supervised learning approaches requiring a large set of annotated data to generalize well. However, the availability of labeled data is a common bottleneck in supervised learning, especially for tasks such as semantic segmentation, which require tedious and expensive per-pixel annotations.

Semi-supervised learning assumes that only a small subset of the available data is labeled. It tackles the issue of

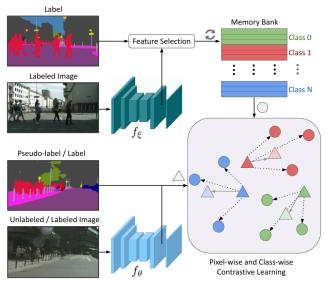


Figure 1. **Proposed contrastive learning module overview.** At each training iteration, the teacher network f_{ξ} updates the feature memory bank with a subset of selected features from labeled samples. Then, the student network f_{θ} extracts features \triangle from both labeled and unlabeled samples, which are optimized to be similar to same-class features from the memory bank \bigcirc .

limited labeled data by extracting knowledge from unlabeled samples. Semi-supervised learning has been applied to a wide range of applications [37], including semantic segmentation [11, 17, 26]. Previous semi-supervised segmentation works are mostly based on per-sample entropy minimization [17, 21, 28] and per-sample consistency regularization [11, 36, 28]. These segmentation methods do not enforce any type of structure on the learned features to increase inter-class separability across the whole dataset. Our hypothesis is that overcoming this limitation can lead to better feature learning and performance, especially when the amount of available labeled data is low.

This work presents a novel approach for semi-supervised semantic segmentation, following a teacher-student scheme

whose main component is a novel representation learning module (Figure 1). This module is based on positiveonly contrastive learning [5, 14] and enforces the classseparability of pixel-level features across different samples. To achieve this, the teacher network produces feature candidates, only from labeled data, to be stored in a memory bank. Meanwhile, the student network learns to produce similar class-wise features from both labeled and unlabeled data. The features stored in the memory bank are selected based on their quality and learned relevance for the contrastive optimization. In addition to increased inter-class separability, the module enforces the alignment of unlabeled and labeled data (memory bank) in the feature space, which is another unexploited idea in semisupervised semantic segmentation. In summary, we present a novel framework for semi-supervised semantic segmentation where the main contributions are the following:

- A pixel-level contrastive learning scheme for semisupervised semantic segmentation where elements are weighted based on their relevance.
- The use of a memory bank for high-quality pixel-level features from labeled data.

We evaluate our method on well-known semi-supervised semantic segmentation benchmarks, reaching the state-of-the-art on different setups. Besides that, we show that our approach can naturally tackle the semi-supervised domain adaptation task, obtaining state-of-the-art results too. In all cases, the improvements upon comparable methods increase with the percentage of unlabeled data.

2. Related Work

This section summarizes relevant related work for semisupervised learning and contrastive learning, with particular emphasis on work related to semantic segmentation.

2.1. Semi-Supervised Learning

Pseudo-Labeling Pseudo-labeling leverages the idea of creating artificial labels for unlabeled data [24, 32] by keeping the most likely predicted class by an existing model [21]. The use of pseudo-labels is motivated by entropy minimization [13], encouraging the network to output highly confident probabilities on unlabeled data. Both pseudo-labeling and direct entropy minimization methods are commonly used in semi-supervised scenarios [9, 20, 33, 28] showing great performance. Our approach makes use of both pseudo-labels and direct entropy minimization.

Consistency Regularization Consistency regularization relies on the assumption that the model should be invariant to perturbations, *e.g.*, data augmentation, made to the same image. This regularization is commonly applied by using two different methods: distribution alignment [3, 31, 35], or

augmentation anchoring [33]. While distribution alignment enforces the prediction of perturbed and non-perturbed samples to have the same class distribution, augmentation anchoring enforces them to have the same semantic label. To produce high-quality non-perturbed class distribution or prediction on unlabeled data, the Mean Teacher method [36], proposes a teacher-student scheme where the teacher network is an exponential moving average (EMA) of model parameters, producing more robust predictions.

2.2. Semi-Supervised Semantic Segmentation

One common approach for semi-supervised semantic segmentation is to make use of Generative Adversarial Networks (GANs) [12]. Hung et al. [17] propose to train the discriminator to distinguish between confidence maps from labeled and unlabeled data predictions. Mittal et al. [26] make use of a two-branch approach, one branch enforcing low entropy predictions using a GAN approach and another branch for removing false-positive predictions using a Mean Teacher method [35]. A similar idea was proposed by Feng et al. [10], a recent work that introduces Dynamic Mutual Training (DMT). DMT uses two models and the model's disagreement is used to re-weight the loss. DMT method also followed the multi-stage training protocol from CBC [9], where pseudo-labels are generated in an offline curriculum fashion. Other works are based on data augmentation methods for consistency regularization. French et al. [11] focus on applying CutOut [7] and CutMix [45], while Olsson et al. [28] propose a data augmentation technique specific for semantic segmentation.

2.3. Contrastive Learning

The core idea of contrastive learning [15] is to create positive and negative data pairs, to attract the positive and repulse the negative pairs in the feature space. This technique has been used in supervised and self-supervised setups. However, recent self-supervised methods have shown similar level of performance with contrastive learning using positive pairs only by performing redundancy reduction [46], or similarity maximization with distillation [5, 14].

As for semantic segmentation, these techniques have been mainly used as pre-training [40, 43, 44]. Very recently, Wang *et al.* [39] have shown improvements in supervised scenarios applying standard contrastive learning in a pixel and region level for same-class supervised samples. Van *et al.* [38] have shown the advantages of contrastive learning in unsupervised set-ups, applying it between features from different saliency masks.

In this work, we propose to follow positive-only contrastive learning based on similarity maximization and distillation [5, 14]. This way, we boost the performance on semi-supervised semantic segmentation in a simpler and more computationally efficient fashion than standard con-

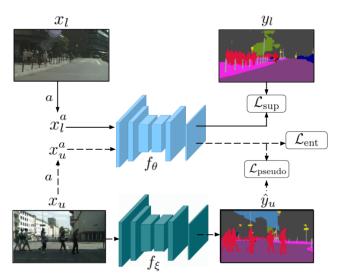


Figure 2. Supervised and self-supervised optimization. The student f_{θ} is optimized with \mathcal{L}_{\sup} for labeled data (x_l, y_l) . For unlabeled data x_u , the teacher f_{ξ} computes the pseudo-labels \hat{y}_u that are later used for optimizing $\mathcal{L}_{\operatorname{pseudo}}$ for pairs of augmented samples and pseudo-labels (x_u^a, \hat{y}_u) . Finally, $\mathcal{L}_{\operatorname{ent}}$ is optimized for predictions from x_u^a .

trastive learning [39]. Differently from previous works, our contrastive learning module tackles a semi-supervised scenario aligning class-wise and per-pixel features from both labeled and unlabeled data to features from all over the labeled set that are stored in a memory bank. Contrary to previous contrastive learning works [42, 16] that saved imagelevel features in a memory bank, our memory bank saves per-pixel features for the different semantic classes. Besides, as there is not infinite memory for all dataset pixels, we propose to only save features with the highest quality.

3. Method

Semi-supervised semantic segmentation is a per-pixel classification task where two different sources of data are available: a small set of labeled samples $\mathcal{X}_l = \{x_l, y_l\}$, where x_l are images and y_l their corresponding annotations, and a large set of unlabeled samples $\mathcal{X}_u = \{x_u\}$.

To tackle this task, we propose to use a teacher-student scheme. The teacher network f_{ξ} creates robust pseudolabels from unlabeled samples and memory bank entries from labeled samples to teach the student network f_{θ} to improve its segmentation performance.

Teacher-student scheme. The learned weights θ of the student network f_{θ} are optimized using the following loss:

$$\mathcal{L} = \lambda_{sup} \mathcal{L}_{sup} + \lambda_{pseudo} \mathcal{L}_{pseudo} + \lambda_{ent} \mathcal{L}_{ent} + \lambda_{contr} \mathcal{L}_{contr}.$$
(1)

 $\mathcal{L}_{\mathrm{sup}}$ is a supervised learning loss on labeled samples (Section 3.1). $\mathcal{L}_{\mathrm{pseudo}}$ and $\mathcal{L}_{\mathrm{ent}}$ tackle pseudo-labels (Sec-

tion 3.2) and entropy minimization (Section 3.3) techniques, respectively, where pseudo-labels are generated by the teacher network f_{ξ} . Finally, $\mathcal{L}_{\text{contr}}$ is our proposed positive-only contrastive learning loss (Section 3.4).

Weights ξ of the teacher network f_{ξ} are an exponential moving average of weights θ of the student network f_{θ} with a decay rate $\tau \in [0,1]$. The teacher model provides more accurate and robust predictions [36]. Thus, at every training step, the teacher network f_{ξ} is not optimized by a gradient descent but updated as follows:

$$\xi = \tau \xi + (1 - \tau)\theta. \tag{2}$$

3.1. Supervised Segmentation: \mathcal{L}_{sup}

Our supervised semantic segmentation optimization, applied to the labeled data \mathcal{X}_l , follows the standard optimization with the weighted cross-entropy loss. Let \mathcal{H} be the weighted cross-entropy loss between two lists of N perpixel class probability distributions y_1, y_2 :

$$\mathcal{H}(y_1, y_2) = -\frac{1}{N} \sum_{n=1}^{N} \sum_{c=1}^{C} y_2^{(n,c)} \log(y_1^{(n,c)}) \alpha^c \beta^n, \quad (3)$$

where C is the number of classes to classify, N is the number of elements, *i.e.*, pixels in y_1 , α^c is a per-class weight, and, β^n is a per-pixel weight. Specific values of α^c and β^n are detailed in Section 4.2. The supervised loss (see top part of Figure 2) is defined by

$$\mathcal{L}_{\text{sup}} = \mathcal{H}\left(f_{\theta}\left(x_{l}^{a}\right), y_{l}\right),\tag{4}$$

where x_l^a is a weak augmentation of x_l (see Section 4.2 for augmentation details).

3.2. Learning from Pseudo-labels: \mathcal{L}_{pseudo}

The key to the success of semi-supervised learning is to learn from unlabeled data. One idea our approach exploits is to learn from pseudo-labels. Pseudo-labels are generated by the teacher network f_{ξ} (see Figure 2). For every unlabeled sample x_u , the pseudo-labels \hat{y}_u are computed following this equation:

$$\hat{y}_u = \arg\max f_{\xi} \left(x_u \right), \tag{5}$$

where f_{ξ} predicts a class probability distribution. Note that pseudo-labels are computed at each training iteration.

Consistency regularization is introduced with augmentation anchoring, *i.e.*, computing different data augmentation for each sample x_u on the same batch, helping the model to converge to a better solution [33]. The pseudo-labels loss for unlabeled data \mathcal{X}_u is calculated by the cross-entropy:

$$\mathcal{L}_{\text{pseudo}} = \frac{1}{A} \sum_{a=1}^{A} \mathcal{H} \left(f_{\theta} \left(x_{u}^{a} \right), \hat{y}_{u} \right), \tag{6}$$

where x_u^a is a strong augmentation of x_u and A is the number of augmentations we apply to sample x_u (see Section 4.2 for augmentation details).

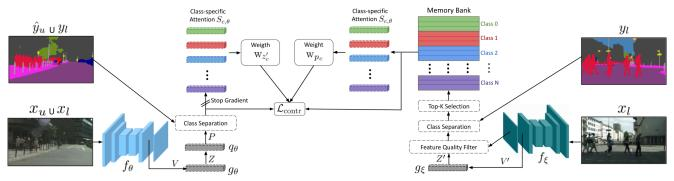


Figure 3. Contrastive learning optimization. At every iteration, features are extracted by f_{ξ} from labeled samples (see right part). These features are projected, filtered by their quality, and then, ranked to finally only store the highest-quality features into the memory bank. Concurrently, feature vectors from input samples extracted by f_{θ} are fed to the projection and prediction heads (see left part). Then, feature vectors are passed to a self-attention module in a class-wise fashion, getting a per-sample weight. Finally, input feature vectors are enforced to be similar to same-class features from the memory bank.

3.3. Direct Entropy Minimization: $\mathcal{L}_{\mathrm{ent}}$

Direct entropy minimization is applied on the class distributions predicted by the student network from unlabeled samples x_u as a regularization loss:

$$\mathcal{L}_{ent} = -\frac{1}{A} \frac{1}{N} \sum_{a=1}^{A} \sum_{n=1}^{N} \sum_{c=1}^{C} f_{\theta} (x_u^{a,n,c}) \log f_{\theta} (x_u^{a,n,c}),$$

where C is the number of classes to classify, N is the number of pixels and A is the number of augmentations.

3.4. Contrastive Learning: \mathcal{L}_{contr}

Figure 3 illustrates our proposed contrastive optimization inspired by positive-only contrastive learning works based on similarity maximization and distillation [5, 14]. In our approach, a memory bank is filled with high-quality feature vectors from the teacher f_{ξ} (right part of Figure 3). Concurrently, the student f_{θ} extracts feature vectors from either \mathcal{X}_l or \mathcal{X}_u . In a per-class fashion, every feature is passed through a simple self-attention module that serves as per-feature weighting in the contrastive loss. Finally, the loss enforces the weighted feature vectors from the student to be similar to feature vectors from the memory bank. As the memory bank contains high-quality features from all labeled samples, the contrastive loss helps to create a better class separation in the feature space across the whole dataset as well as aligning the unlabeled data distribution with the labeled data distribution.

Optimization. Let f_{θ^-} be the student network without the classification layer and $\{x,y\}$ a training sample either from $\{\mathcal{X}_l, Y_l\}$ or $\{\mathcal{X}_u, \hat{Y}_u\}$. The first step is to extract all feature vectors: $V = f_{\theta^-}(x)$. The feature vectors V are then fed to a projection head, $Z = g_{\theta}(V)$, and a prediction head, $P = q_{\theta}(Z)$, following [5, 14], where g_{θ} and q_{θ} are two different Multi-Layer Perceptrons (MLPs). Next, P is grouped by

the different semantic classes in y.

Let $P_c = \{p_c\}$ be the set of prediction vectors from P of a class c. $Z'_c = \{z'_c\}$ represents the set of projection vectors of class c obtained by the teacher, $Z' = g_{\xi}(f_{\xi^-}(x))$ from the labeled examples stored in the memory bank.

Next, we learn which feature vectors $(p_c$ and $z_c')$ are beneficial for the contrastive task, by assigning per-feature learned weights (Equation 8) that will serve as a weighting factor (Equation 10) for the contrastive loss function (Equation 11). These per-feature weights are computed using class-specific attention modules $S_{c,\theta}$ (see Section 4.2 for further details) that generate a single value ($\mathbf{w} \in [0,1]$) for every z_c' and p_c feature. Following [34] we L1 normalize these weights to prevent converging to the trivial all-zeros solution. For the prediction vectors P_c case, the weights \mathbf{w}_{p_c} are then computed as follows:

$$\mathbf{w}_{p_c} = \frac{N_{P_c}}{\sum_{\mathbf{p}_i \in P_c} S_{c,\theta}(p_i)} S_{c,\theta}(p_c),$$
 (8)

where N_{P_c} is the number of elements in P_c . Equation 8 is used to compute $w_{z'_c}$ too, changing Z'_c and z'_c for P_c and p'_c .

The contrastive loss enforces prediction vectors p_c to be similar to projection vectors z'_c as proposed in [5, 14] (in our case, projection vectors are in the memory bank). For that, we use the cosine similarity as the similarity measure C:

 $C(p_c, z_c') = \frac{\langle p_c, z_c' \rangle}{\|p_c\|_2 \cdot \|z_c'\|_2}, \tag{9}$

where, the weighted distance between predictions and memory bank entry is computed by:

$$\mathcal{D}(p_c, z'_c) = w_{p_c} w_{z'_c} (1 - \mathcal{C}(p_c, z'_c)), \tag{10}$$

and, our contrastive loss is computed as follows:

$$\mathcal{L}_{contr} = \frac{1}{C} \frac{1}{N_{p_c}} \frac{1}{N_{z'_c}} \sum_{c=1}^{C} \sum_{p_c \in P_c} \sum_{z'_c \in Z'_c} \mathcal{D}(p_c, z'_c).$$
 (11)

Memory Bank. The memory bank is the data structure that maintains the target feature vectors z'_c , ψ for each class c, used in the contrastive loss. As there is not infinite space for saving all pixels of the labeled data, we propose to store only a subset of the feature vectors from labeled data with the highest quality. As shown in Figure 3, the memory bank is updated on every training iteration with a subset of $z'_c \in Z'$ generated by the teacher. To select what subset of Z' is included in the memory bank, we first perform a Feature Quality Filter (FQF), where we only keep features that lead to an accurate prediction when the classification layer is applied, $y = \arg\max f_{\varepsilon}(x_l)$, having confidence higher than a threshold, $f_{\xi}(x_l) > \phi$. The remaining Z' are grouped by classes Z'_c . Finally, instead of picking randomly a subset of every Z_c^\prime to update the memory bank, we make use of the class-specific attention modules $S_{c,\xi}$. We get ranking scores $R_c = S_{c,\xi}(Z'_c)$ to sort Z'_c and we update the memory bank only with the top-K highest-scoring vectors. The memory bank is a First In First Out (FIFO) queue per class for computation and time efficiency. This way it maintains recent high-quality feature vectors in a very efficient fashion computation-wise and time-wise. Detailed information about the hyper-parameters is included in Section 4.2.

4. Experiments

This section describes the datasets and implementation details used in the evaluation. It also contains the evaluation of our method on different benchmarks for semi-supervised semantic segmentation, including a semi-supervised domain adaptation set-up, and a detailed ablation study.

4.1. Datasets

- Cityscapes [6]. It is a real urban scene dataset composed of 2975 training and 500 validation samples, with 19 semantic classes.
- PASCAL VOC 2012 [8]. It is a natural scenes dataset with 21 semantic classes. The dataset has 10582 and 1449 images for training and validation respectively.
- GTA5 [29]. It is a synthetic dataset captured from a video game with realistic urban-like scenarios with 24966 images in total. The original dataset provides 33 different categories but, following [41], we only use the 19 classes that are shared with Cityscapes.

4.2. Implementation details

Architecture. We use DeepLab networks [4] in our experiments. For the ablation study and most benchmarking experiments, DeepLabv2 with a ResNet-101 backbone is used for a fair comparison (*i.e.*, similar settings) to previous works [28, 9, 17, 26]. DeepLabv3+ with Resnet50 backbone is also used to equal comparison with [25]. τ is set from 0.995 to 1 during training in (Equation 2).

The prediction and projection heads follow [14]: Linear \rightarrow BatchNorm [18] \rightarrow Relu [27] \rightarrow Linear, with a hidden and output dimension of 256. The proposed class-specific attention modules follow a similar architecture: Linear \rightarrow BatchNorm \rightarrow LeakyRelu [23] \rightarrow Linear \rightarrow Sigmoid, with a hidden and output dimension of 256 and 1 respectively. We use $2 \times N_{classes}$ attention modules since they are used in a class-wise fashion. In particular, two modules per class are used because we have different modules for projection or prediction feature vectors.

Optimization. For all experiments, we train for 150K iterations using the SGD optimizer with a momentum of 0.9. The learning rate is set to 2×10^{-4} for DeepLabv2 and 4×10^{-4} for DeepLabv3+ with a poly learning rate schedule. For the Cityscapes and GTA5 datasets, we use a crop size of 512×512 and batch sizes of 5 and 7 for Deeplabv2 and Deeplabv3+, respectively. For Pascal VOC, we use a crop size of 321×321 and batch sizes of 14 and 20 for Deeplabv2 and Deeplabv3+, respectively. Cityscapes images are resized to 512×1024 before cropping when Deeplabv2 is used for a fair comparison with [28, 9, 17, 26]. The different loss weights in (Equation 1) are set as follows for all experiments: $\lambda_{sup} = 1$, $\lambda_{pseudo} = 1$, $\lambda_{ent} = 0.01$, $\lambda_{contr} = 0.1$. An exception is made for the first 2K training iterations where $\lambda_{contr} = 0$ and $\lambda_{pseudo} = 0$ ensuring predictions have some quality before being used. Regarding per-pixel weights (β^n in \mathcal{H} , (Equation 3)), we set it to 1 for \mathcal{L}_{sup} . For $\mathcal{L}_{\text{pseudo}}$, we follow [9] weighting each pixel with its corresponding pseudo-label confidence with a sharpening operation, $f_{\xi}(x_u)^s$, where we set s=6. Another important and impactful detail is α^c (class weights in (Equation 3)). We perform a class balancing for the Cityscapes and GTA5 datasets by setting $\alpha^c = \sqrt{\frac{f_m}{f_c}}$ with f_c being the frequency of class c and f_m the median of all class frequencies. In semi-supervised settings the amount of labels, Y_l , is usually small. For a more meaningful estimation, we propose to compute these frequencies not only from Y_l but also from \hat{Y}_u . For the Pascal VOC we set $\alpha^c = 1$ as the class balancing does not have a beneficial effect.

Other details. DeepLab's output resolution is $\times 8$ lower than the input resolution. For feature comparison during training, we keep the output resolution and downsample the labels reducing memory requirements and computation.

The memory bank size is fixed to $\psi=256$ vectors per class (see Section 4.4 for more details). The confidence threshold ϕ for accepting features is set to 0.95. The number of vectors added to the memory bank at each iteration, for each image, and for each class is set as $\max(1, \frac{\psi}{|\mathcal{X}_l|})$, where $|\mathcal{X}_l|$ is the number of labeled samples.

A single NVIDIA Tesla V100 GPU is used for all experiments. All our reported results are the mean of three different runs with different labeled/unlabeled data splits.

Following [28, 36], the segmentation is performed with the student f_{θ} in the experimental validation, although the teacher would lead to a slightly better performance [33].

Data augmentation. We use two different augmentation set-ups, a weak one for labeled samples and a strong set-up for unlabeled samples, following [28] with minor modifications (Table 1 describes the data augmentation scheme in our method). Besides, we set A=2 (Equation 6) as the number of augmentations for each sample.

Table 1. Strong and weak data augmentation set-ups

Parameter	Weak	Strong
Flip probability	0.50	0.50
Resize $\times [0.75, 1.75]$ probability	0.50	0.80
Color jittering probability	0.20	0.80
Brightness adjustment max intensity	0.15	0.30
Contrast adjustment max intensity	0.15	0.30
Saturation adjustment max intensity	0.075	0.15
Hue adjustment max intensity	0.05	0.10
Gaussian blurring probability	0	0.20
ClassMix probability	0.20	0.80

4.3. Benchmark Experiments

The following experiments compare our method with state-of-the-art methods in different semi-supervised setups, including the semi-supervised domain adaptation task.

4.3.1 Semi-supervised Semantic Segmentation

Cityscapes. Table 4.3.1 compares different methods on the Cityscapes benchmark for different labeled-unlabeled rates: $\frac{1}{30}$, $\frac{1}{8}$ and, $\frac{1}{4}$. Fully Supervised (FS) scenario, where all images are labeled, is also shown as a reference. As shown in the table, our approach outperforms the current state-of-the-art by a significant margin in all settings. The performance difference is increasing as less labeled data is available, demonstrating the effectiveness of our approach. This is particularly important since the goal of

	1/30	1/8	1/4	FS			
Architecture: Deeplabv2	Architecture: Deeplabv2 with ResNet-101 backbone						
Adversarial [17]+		58.8 (-7.6)	62.3 (-4.1)	66.4			
s4GAN [26]*	_	59.3 (-6.7)	61.9 - (4.9)	66.0			
French <i>et al</i> . [11]*	51.2 (-16.3)	60.3 (-7.2)	63.9 (-3.6)	67.5			
CBC [9]+	48.7 (-18.2)	60.5 (-6.4)	64.4 (-2.5)	66.9			
ClassMix [28]+	54.1 (-12.1)	61.4 (-4.8)	63.6 (-2.6)	66.2			
DMT [10]*+	54.8 (-13.4)	63.0 (-5.2)	_	68.2			
Ours*	58.0 (-8.4)	63.0 (-3.4)	64.8 (-1.6)	66.4			
Ours+	59.4 (-7.9)	64.4 (-2.9)	65.9 (-1.4)	67.3			
Architecture: Deeplabv3+ with ResNet-50 backbone							
Error-corr [25]*	<u> </u>	67.4 (-7.4)	70.7 (-4.1)	74.8			
Ours*	64.9 (-9.3)	70.0 (-4.2)	71.6 (-2.6)	74.2			

* ImageNet pre-training, + COCO pre-training

Table 2. Performance (Mean IoU) for the Cityscapes *val* set for different labeled-unlabeled ratios and, in parentheses, the difference w.r.t. the corresponding fully supervised (FS) result.

	1/50	1/20	1/8	FS			
Architecture: Deeplabv2 with ResNet-101 backbone							
Adversarial [17]+	57.2 (-17.7)	64.7 (-10.2)	69.5 (-5.4)	74.9			
s4GAN [26]+	63.3 (-10.3)	67.2 (-6.4)	71.4 (-2.2)	73.6			
French et al. [11]*	64.8 (-7.7)	66.5 (-6.0)	67.6 (-4.9)	72.5			
CBC [9]+	65.5 (-8.1)	69.3 (-4.3)	70.7 (-2.9)	73.6			
ClassMix [28]+	66.2 (-7.9)	67.8 (-6.3)	71.0 (-3.1)	74.1			
DMT [10]*+	67.2 (-7.6)	69.9 (-4.9)	72.7 (-2.1)	74.8			
Ours*	65.4 (-7.2)	67.8 (-5.1)	69.9 (-2.7)	72.6			
Ours+	67.9 (-6.2)	70.0 (-4.1)	71.6 (-2.5)	74.1			

Architecture: Deeplabv3+ v	with ResNet-50 backbone
----------------------------	-------------------------

Error-corr [25]*	_	_	70.2 (-6.1)	76.3
Ours*	63.4 (-12.5)	69.1 (-6.8)	71.8 (-4.1)	75.9

* ImageNet pre-training, + COCO pre-training

Table 3. Performance (Mean IoU) for the Pascal VOC *val* set for different labeled-unlabeled ratios and, in parentheses, the difference w.r.t. the corresponding fully supervised (FS) result.

semi-supervised learning is to learn with as little supervision as possible. Note that the upper bound for each method is shown in the fully supervised setting (FS). Figure 4 shows a visual comparison of the top-performing methods on different relevant samples from Cityscapes.

Pascal VOC. Table 4.3.1 shows the comparison of different methods on the Pascal VOC benchmark, using different labeled-unlabeled rates: $\frac{1}{50}$, $\frac{1}{20}$ and, $\frac{1}{8}$. Our proposed method outperforms previous methods for most of the configurations. Like in the previous benchmark, our method presents larger benefits for the more challenging cases, *i.e.*, only a small fraction of data is labeled $(\frac{1}{50})$. This demonstrates that the proposed approach is especially effective to learn from unlabeled data.

4.3.2 Semi-supervised Domain Adaptation

Semi-supervised domain adaptation for semantic segmentation differs from the semi-supervised set-up in the availability of labeled data from another domain. That is, apart from having $\mathcal{X}_l = \{x_l, y_l\}$ and $\mathcal{X}_u = \{x_u\}$ from the target domain, a large set of labeled data from another domain is also available: $\mathcal{X}_d = \{x_d, y_d\}$.

9.9	62.0	64.2 TA data	65.6			
			0 0			
).2 ;	J1.0	00.4	04.0			
5.2 - 5.2	57.0	60.4	64.6			
4.2	56.0	60.2	64.5			
With domain adaptation (GTA5 \rightarrow Cityscapes)						
	1/13	1/6	1/3			
	50	30 1/15	30 1/15 1/6			

Table 4. Mean IoU in Cityscapes *val* set. Top rows evaluate the semi-supervised domain adaptation task. Last row evaluates a semi-supervised setting in Cityscapes (no adaptation). Different labeled-unlabeled ratios for Cityscapes are compared (columns). All methods use ImageNet pre-trained Deeplabv2 (ResNet-101).

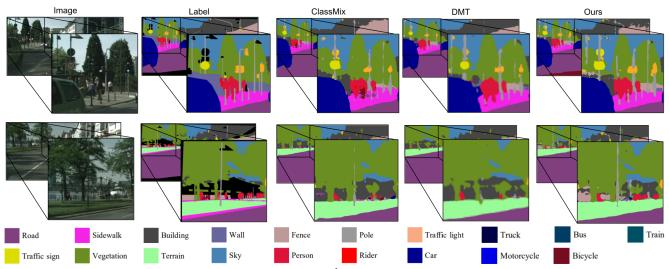


Figure 4. Qualitative results on Cityscapes. Models are trained with $\frac{1}{8}$ of the labeled data using Deeplabv2 with ResNet-101. From left to right: Image, manual annotations, ClassMix [28], DMT [10], our approach.

Our method can naturally tackle this task by evenly sampling from both \mathcal{X}_l and \mathcal{X}_d as our labeled data when optimizing \mathcal{L}_{\sup} and $\mathcal{L}_{\operatorname{contr}}$. However, the memory bank only stores features from the target domain \mathcal{X}_l . In this way, both the features from unlabeled data \mathcal{X}_u , and the features from the other domain \mathcal{X}_d are aligned with those from \mathcal{X}_l .

Following [41, 22], we take the GTA5 dataset as \mathcal{X}_d , where all elements are labeled, and the Cityscapes is the target domain consisting of a small set of labeled data \mathcal{X}_l and a large set of unlabeled samples \mathcal{X}_u . Table 4.3.1 compares the results of our method with previous methods [41, 22] where all methods use ImageNet pre-training. For reference, we also show the results of our approach with no adaptation, i.e., only training on the target domain Cityscapes, as we do for the semi-supervised set up from the previous experiment (Table 4.3.1). We can see that our approach benefits from the use of the other domain data (GTA5), especially when there is little labeled data available $(\frac{1}{30})$. Our method outperforms ASS by a large margin in all the different set-ups. As in previous experiments, our improvement is more significant when the amount of available labeled data is smaller.

4.4. Ablation Experiments

The following experiments study the impact of the different components of the proposed approach. The evaluation is done on the Cityscapes data, since it provides more complex scenes compared to Pascal VOC. We select the challenging labeled data ratio of $\frac{1}{30}$.

Losses impact. Table 4.4 shows the impact of every loss used by the proposed method. We can observe that the four losses are complementary, getting a 10 mIoU increase over our baseline model, using only the supervised training when

$ \begin{array}{c ccccccccccccccccccccccccccccccccccc$					
$ \begin{array}{cccccccccccccccccccccccccccccccccccc$	$\mathcal{L}_{ ext{sup}}$	$\mathcal{L}_{ ext{pseudo}}$	$\mathcal{L}_{ ext{ent}}$	$\mathcal{L}_{ ext{contr}}$	mIoU
$ \begin{array}{cccccccccccccccccccccccccccccccccccc$	\checkmark				49.5
$ \begin{array}{cccccccccccccccccccccccccccccccccccc$	\checkmark	\checkmark			56.7
$ \begin{array}{cccccccccccccccccccccccccccccccccccc$	\checkmark		\checkmark		52.2
$\begin{array}{ccccc} \checkmark & \checkmark & \checkmark & 59.0 \\ \checkmark & \checkmark & \checkmark & 57.3 \end{array}$	\checkmark			\checkmark	54.4
✓ ✓ ✓ 57.3	\checkmark	\checkmark	\checkmark		57.4
	\checkmark	\checkmark		\checkmark	59.0
	\checkmark		\checkmark	\checkmark	57.3
\checkmark \checkmark \checkmark $$ 59.4	√	✓	✓	✓	59.4

Table 5. Ablation study on the different losses included (Equation 1). Mean IoU obtained on Cityscapes benchmark ($\frac{1}{30}$ available labels, Deeplabv2-ResNet101 COCO pre-trained).

 $\frac{1}{30}$ of the Cityscapes labeled data is available. Note that our proposed contrastive learning module $\mathcal{L}_{\mathrm{contr}}$ is able to get 54.32 mIoU even without any other complementary loss, which is the previous state-of-the-art for this set-up (see Table 4.3.1). Adding the $\mathcal{L}_{\mathrm{pseudo}}$ significantly improves the performance and then, adding $\mathcal{L}_{\mathrm{ent}}$ regularization loss gives a little extra performance gain.

Note that at testing time, our approach only uses the student network f_{θ} , adding zero additional computational cost. At training time, for the experiment of Table 4.4 having an input resolution of 512×512 with a forward pass cost of 372.04 GFLOPs, our method performs 1151.19 GFLOPs for one training step using one labeled image and one unlabeled image, compared to the 1488.16 GFLOPs from [10] or 1116.12 GFLOPs from [28]. The total number of GFLOPs come from 372.04 for computing labeled image predictions, 372.04 for computing the pseudo-labels and, 35.07 for our contrastive module, which mainly includes the computation of the prediction and projection heads (8.59), the class-

λ_{contr}							
mIoU	50.3	51.4	54.8	59.1	59.4	58.7	57.6

Table 6. Effect of different values for the factor λ_{contr} (Equation 1) that weights the effect of the contrastive loss \mathcal{L}_{contr} . Results on Cityscapes benchmark $(\frac{1}{30}$ available labels, Deeplabv2-ResNet101 COCO pre-trained).

$\overline{\psi}$	32	64	128	256	512
mIoU	58.7	58.9	59.2	59.4	59.3

Table 7. Effect of our memory bank size (features per-class), ψ . Results on Cityscapes benchmark ($\frac{1}{30}$ available labels, Deeplabv2-ResNet101 COCO pre-trained).

specific attention modules (15.96) and, the distance between the input features and memory bank features (10.52).

Contrastive learning module. Table 4.4 shows an ablation on the influence of the contrastive learning module for different values of λ_{contr} (Equation 1). As expected, if this value is too low, the effect gets diluted, with similar performance as if the proposed loss is not used at all (see Table 4.4). High values are also detrimental, probably because it acts as increasing the learning rate vastly, which hinders the optimization. The best performance is achieved when this contrastive loss weight is a little lower than the segmentation losses \mathcal{L}_{sup} and \mathcal{L}_{pseudo} ($\lambda_{contr} = 10^{-1}$).

The effect of the mempry bank size (per-class) is studied in Table 4.4. As expected, higher values lead to stronger performances, although from 256 up they tend to maintain similarly. Since all elements from the memory bank are used during the contrastive optimization, the computation and memory complexity increases with a larger memory bank, we selected a size of 256 as a good tradeoff.

Table 4.4 studies the effect of the main components used in the proposed contrastive learning module. The base configuration of the module which includes our simplest implementation of the per-pixel contrastive learning using the memory bank, still presents a performance gain compared to not using the contrastive learning module (57.4 mIoU from 4.4). Generating and selecting good-quality prototypes is the most important factor. This is done both by the Feature Quality Filter (FQF), *i.e.*, checking that the feature leads to an accurate and confident prediction, and extracting them with the teacher network f_{ξ} . Additionally, using the class-specific attention $S_{c,\theta}$ increases the performance. It weights every sample (both from the memory bank and input sample) which can be interpreted as a learned sampling method.

Future direction. Our proposed approach could potentially be applied to other semi-supervised tasks like object detection or instance segmentation. The straightforward way is to perform the proposed contrastive learning using

Base	f_{ξ}	$S_{c,\theta}$	FQF	mIoU
\checkmark				58.3
\checkmark	✓			58.7
\checkmark		\checkmark		58.6
\checkmark			\checkmark	59.0
$\overline{\hspace{1em}}$	√	√	√	59.4

 f_{ξ} : Use teacher model f_{ξ} to extract features instead of f_{θ} $S_{c,\theta}$: Use class-specific attention $S_{c,\theta}$ to weight every feature FQF: Feature Quality Filter for Memory Bank update

Table 8. Ablation study of our contrastive learning module main components. Results on Cityscapes benchmark ($\frac{1}{30}$ available labels, using Deeplabv2-ResNet101 COCO pre-trained).

the features from the semantic head of the detection or instance segmentation networks, i.e., the part of the network that outputs the semantic class of the object or instance. The method is currently restricted by the number of classes and the number of memory bank entries per class. A future step to solve this problem could be to cluster the feature vectors per class and save only cluster centers of the class features, similar to the very recent work from Zhang et. al [47] for domain adaptation based on prototypical learning.

5. Conclusion

This paper presents a novel approach for semisupervised semantic segmentation. Our work shows the benefits of incorporating positive-only contrastive learning techniques to solve this semi-supervised task. The proposed contrastive learning module boosts the performance of semantic segmentation in these settings. Our new module contains a memory bank that is continuously updated with selected features from those produced by a teacher network from labeled data. These features are selected based on their quality and relevance for the contrastive learning. Our student network is optimized for both labeled and unlabeled data to learn similar class-wise features to those in the memory bank. The use of contrastive learning at a pixel level has been barely exploited and this work demonstrates the potential and benefits it brings to semi-supervised semantic segmentation and semi-supervised domain adaptation. Our results outperform state-of-the-art on several public benchmarks, with particularly significant improvements on the more challenging set-ups, i.e., when the amount of available labeled data is low.

Acknowledgments. This work was partially funded by FEDER/MCIU/AEI project PGC2018-098817-A-I00, Aragón regional government (DGA T45 17R/FSE) and the Office of Naval Research Global project ONRG-NICOP-N62909-19-1-2027.

References

- [1] Iñigo Alonso, Luis Riazuelo, and Ana C Murillo. Mininet: An efficient semantic segmentation convnet for real-time robotic applications. *IEEE Transactions on Robotics (T-RO)*, 2020.
- [2] Vijay Badrinarayanan, Alex Kendall, and Roberto Cipolla. Segnet: A deep convolutional encoder-decoder architecture for image segmentation. *IEEE Transactions on Pattern Anal*ysis and Machine Intelligence, 39(12):2481–2495, 2017.
- [3] David Berthelot, Nicholas Carlini, Ian Goodfellow, Nicolas Papernot, Avital Oliver, and Colin A Raffel. Mixmatch: A holistic approach to semi-supervised learning. In Advances in Neural Information Processing Systems, pages 5049–5059, 2019. 2
- [4] Liang-Chieh Chen, George Papandreou, Iasonas Kokkinos, Kevin Murphy, and Alan L Yuille. Deeplab: Semantic image segmentation with deep convolutional nets, atrous convolution, and fully connected crfs. *IEEE transactions on pattern* analysis and machine intelligence, 40(4):834–848, 2017. 5
- [5] Xinlei Chen and Kaiming He. Exploring simple siamese representation learning. arXiv preprint arXiv:2011.10566, 2020. 2, 4
- [6] Marius Cordts, Mohamed Omran, Sebastian Ramos, Timo Rehfeld, Markus Enzweiler, Rodrigo Benenson, Uwe Franke, Stefan Roth, and Bernt Schiele. The cityscapes dataset for semantic urban scene understanding. In *Proceedings of IEEE Conference on CVPR*, pages 3213–3223, 2016.
- [7] Terrance DeVries and Graham W Taylor. Improved regularization of convolutional neural networks with cutout. arXiv preprint arXiv:1708.04552, 2017.
- [8] Mark Everingham, Luc Van Gool, Christopher KI Williams, John Winn, and Andrew Zisserman. The pascal visual object classes (voc) challenge. *International journal of computer* vision, 88(2):303–338, 2010. 5
- [9] Zhengyang Feng, Qianyu Zhou, Guangliang Cheng, Xin Tan, Jianping Shi, and Lizhuang Ma. Semi-supervised semantic segmentation via dynamic self-training and classbalanced curriculum. arXiv preprint arXiv:2004.08514, 2020. 2, 5, 6
- [10] Zhengyang Feng, Qianyu Zhou, Qiqi Gu, Xin Tan, Guangliang Cheng, Xuequan Lu, Jianping Shi, and Lizhuang Ma. Dmt: Dynamic mutual training for semi-supervised learning. arXiv preprint arXiv:2004.08514, 2020. 2, 6, 7
- [11] Geoff French, Samuli Laine, Timo Aila, and Michal Mackiewicz. Semi-supervised semantic segmentation needs strong, varied perturbations. In 29th British Machine Vision Conference, BMVC 2020, 2019. 1, 2, 6
- [12] Ian Goodfellow, Jean Pouget-Abadie, Mehdi Mirza, Bing Xu, David Warde-Farley, Sherjil Ozair, Aaron Courville, and Yoshua Bengio. Generative adversarial nets. Advances in neural information processing systems, 27:2672–2680, 2014. 2
- [13] Yves Grandvalet and Yoshua Bengio. Semi-supervised learning by entropy minimization. *Advances in neural information processing systems*, 17:529–536, 2004. 2

- [14] Jean-Bastien Grill, Florian Strub, Florent Altché, Corentin Tallec, Pierre H Richemond, Elena Buchatskaya, Carl Doersch, Bernardo Avila Pires, Zhaohan Daniel Guo, Mohammad Gheshlaghi Azar, et al. Bootstrap your own latent: A new approach to self-supervised learning. arXiv preprint arXiv:2006.07733, 2020. 2, 4, 5
- [15] Raia Hadsell, Sumit Chopra, and Yann LeCun. Dimensionality reduction by learning an invariant mapping. In 2006 IEEE Computer Society Conference on Computer Vision and Pattern Recognition (CVPR'06), volume 2, pages 1735–1742. IEEE, 2006. 2
- [16] Kaiming He, Haoqi Fan, Yuxin Wu, Saining Xie, and Ross Girshick. Momentum contrast for unsupervised visual representation learning. In *Proceedings of the IEEE/CVF Con*ference on Computer Vision and Pattern Recognition, pages 9729–9738, 2020. 3
- [17] Wei-Chih Hung, Yi-Hsuan Tsai, Yan-Ting Liou, Yen-Yu Lin, and Ming-Hsuan Yang. Adversarial learning for semi-supervised semantic segmentation. *arXiv preprint arXiv:1802.07934*, 2018. 1, 2, 5, 6
- [18] Sergey Ioffe and Christian Szegedy. Batch normalization: Accelerating deep network training by reducing internal covariate shift. arXiv preprint arXiv:1502.03167, 2015. 5
- [19] Simon Jégou, Michal Drozdzal, David Vazquez, Adriana Romero, and Yoshua Bengio. The one hundred layers tiramisu: Fully convolutional densenets for semantic segmentation. In CVPR Workshops. IEEE, 2017.
- [20] Tarun Kalluri, Girish Varma, Manmohan Chandraker, and CV Jawahar. Universal semi-supervised semantic segmentation. In *Proceedings of the IEEE International Conference* on Computer Vision, pages 5259–5270, 2019. 2
- [21] Dong-Hyun Lee. Pseudo-label: The simple and efficient semi-supervised learning method for deep neural networks. In Workshop on challenges in representation learning, ICML, volume 3, 2013. 1, 2
- [22] Weizhe Liu, David Ferstl, Samuel Schulter, Lukas Zebedin, Pascal Fua, and Christian Leistner. Domain adaptation for semantic segmentation via patch-wise contrastive learning. arXiv preprint arXiv:2104.11056, 2021. 6, 7
- [23] Andrew L Maas, Awni Y Hannun, and Andrew Y Ng. Rectifier nonlinearities improve neural network acoustic models. In *Proceedings icml*, volume 30, page 3, 2013. 5
- [24] Geoffrey J McLachlan. Iterative reclassification procedure for constructing an asymptotically optimal rule of allocation in discriminant analysis. *Journal of the American Statistical Association*, 70(350):365–369, 1975.
- [25] Robert Mendel, Luis Antonio de Souza, David Rauber, João Paulo Papa, and Christoph Palm. Semi-supervised segmentation based on error-correcting supervision. In European Conference on Computer Vision, pages 141–157. Springer, 2020. 5, 6
- [26] Sudhanshu Mittal, Maxim Tatarchenko, and Thomas Brox. Semi-supervised semantic segmentation with high-and low-level consistency. *IEEE Transactions on Pattern Analysis and Machine Intelligence*, 2019. 1, 2, 5, 6
- [27] Vinod Nair and Geoffrey E Hinton. Rectified linear units improve restricted boltzmann machines. In *ICML*, 2010. 5

- [28] Viktor Olsson, Wilhelm Tranheden, Juliano Pinto, and Lennart Svensson. Classmix: Segmentation-based data augmentation for semi-supervised learning. In *Proceedings of* the IEEE/CVF Winter Conference on Applications of Computer Vision, 2021. 1, 2, 5, 6, 7
- [29] Stephan R Richter, Vibhav Vineet, Stefan Roth, and Vladlen Koltun. Playing for data: Ground truth from computer games. In *European conference on computer vision*, pages 102–118. Springer, 2016. 5
- [30] Olaf Ronneberger, Philipp Fischer, and Thomas Brox. Unet: Convolutional networks for biomedical image segmentation. In *International Conference on Medical image computing and computer-assisted intervention*, pages 234–241. Springer, 2015. 1
- [31] Mehdi Sajjadi, Mehran Javanmardi, and Tolga Tasdizen. Regularization with stochastic transformations and perturbations for deep semi-supervised learning. In *Advances in neural information processing systems*, pages 1163–1171, 2016.
- [32] H Scudder. Probability of error of some adaptive patternrecognition machines. *IEEE Transactions on Information Theory*, 11(3):363–371, 1965.
- [33] Kihyuk Sohn, David Berthelot, Chun-Liang Li, Zizhao Zhang, Nicholas Carlini, Ekin D Cubuk, Alex Kurakin, Han Zhang, and Colin Raffel. Fixmatch: Simplifying semi-supervised learning with consistency and confidence. *arXiv* preprint arXiv:2001.07685, 2020. 2, 3, 6
- [34] Shuyang Sun, Liang Chen, Gregory Slabaugh, and Philip Torr. Learning to sample the most useful training patches from images. arXiv preprint arXiv:2011.12097, 2020. 4
- [35] Antti Tarvainen and Harri Valpola. Weight-averaged consistency targets improve semi-supervised deep learning results.
 2
- [36] Antti Tarvainen and Harri Valpola. Mean teachers are better role models: Weight-averaged consistency targets improve semi-supervised deep learning results. In *Advances in neural information processing systems*, pages 1195–1204, 2017. 1, 2, 3, 6
- [37] Jesper E Van Engelen and Holger H Hoos. A survey on semi-supervised learning. *Machine Learning*, 109(2):373– 440, 2020.
- [38] Wouter Van Gansbeke, Simon Vandenhende, Stamatios Georgoulis, and Luc Van Gool. Unsupervised semantic segmentation by contrasting object mask proposals. arXiv preprint arXiv:2102.06191, 2021. 2
- [39] Wenguan Wang, Tianfei Zhou, Fisher Yu, Jifeng Dai, Ender Konukoglu, and Luc Van Gool. Exploring cross-image pixel contrast for semantic segmentation. arXiv preprint arXiv:2101.11939, 2021. 2, 3
- [40] Xinlong Wang, Rufeng Zhang, Chunhua Shen, Tao Kong, and Lei Li. Dense contrastive learning for self-supervised visual pre-training. *arXiv preprint arXiv:2011.09157*, 2020.
- [41] Zhonghao Wang, Yunchao Wei, Rogerio Feris, Jinjun Xiong, Wen-Mei Hwu, Thomas S Huang, and Honghui Shi. Alleviating semantic-level shift: A semi-supervised domain adaptation method for semantic segmentation. In *Proceedings of*

- the IEEE/CVF Conference on Computer Vision and Pattern Recognition Workshops, pages 936–937, 2020. 5, 6, 7
- [42] Zhirong Wu, Yuanjun Xiong, Stella X Yu, and Dahua Lin. Unsupervised feature learning via non-parametric instance discrimination. In Proceedings of the IEEE Conference on Computer Vision and Pattern Recognition, pages 3733– 3742, 2018. 3
- [43] Saining Xie, Jiatao Gu, Demi Guo, Charles R Qi, Leonidas Guibas, and Or Litany. Pointcontrast: Unsupervised pretraining for 3d point cloud understanding. In *European Con*ference on Computer Vision, pages 574–591. Springer, 2020.
- [44] Zhenda Xie, Yutong Lin, Zheng Zhang, Yue Cao, Stephen Lin, and Han Hu. Propagate yourself: Exploring pixel-level consistency for unsupervised visual representation learning. arXiv preprint arXiv:2011.10043, 2020. 2
- [45] Sangdoo Yun, Dongyoon Han, Seong Joon Oh, Sanghyuk Chun, Junsuk Choe, and Youngjoon Yoo. Cutmix: Regularization strategy to train strong classifiers with localizable features. In *Proceedings of the IEEE/CVF International Con*ference on Computer Vision, pages 6023–6032, 2019. 2
- [46] Jure Zbontar, Li Jing, Ishan Misra, Yann LeCun, and Stéphane Deny. Barlow twins: Self-supervised learning via redundancy reduction. *International Conference on Machine Learning, ICML*, 2021. 2
- [47] Pan Zhang, Bo Zhang, Ting Zhang, Dong Chen, Yong Wang, and Fang Wen. Prototypical pseudo label denoising and target structure learning for domain adaptive semantic segmentation. In Proceedings of the IEEE/CVF Conference on Computer Vision and Pattern Recognition, pages 12414–12424, 2021. 8