Supplementary Material for Connecting the Dots:

Learning Representations for Active Monocular Depth Estimation

Gernot Riegler 1,* Yiyi Liao 2,* Simon Donne 2 Vladlen Koltun 1 Andreas Geiger 2 Intel Intelligent Systems Lab 2 Autonomous Vision Group, MPI-IS / University of Tübingen

{firstname.lastname}@intel.com {firstname.lastname}@tue.mpg.de

Abstract

In this supplementary document, we first present details on the network architectures of our disparity decoder in Section 1. Section 2 discusses the runtime of our method and Section 3 provides additional details on the edge decoder used in our work. In Section 4 we give additional ablation studies for our method and the used baselines. Finally, we show additional results in Section 5.

1. Disparity Decoder

The disparity decoder is based on the DispNetS architecture presented in [5]. Table 1 shows the detailed disparity decoder architecture, where k denotes kernel size, s stride and p padding. C_{in} and C_{out} are the number of input and output channels. $up(\cdot)$ denotes bilinear up-sampling. We use a ReLU layer after each convolutional layer and a scaled sigmoid after each prediction layer. We do not show them in the table for clarity.

2. Runtime

We evaluated the individual parts of the network for multiple forward passes in Table 2. Note that the network evaluation (edge decoder and disparity decoder) is the most time consuming part. The geometric loss is only slightly slower than the photometric loss and adds no drastic overhead in network training.

3. Edge Decoder

We exploit a shallow U-Net architecture for our edge decoder. It is also based on the DispNet architecture [5], but with fewer layers. Table 3 shows the detailed edge decoder architecture, with k denoting kernel size, s stride, and p padding. C_{in} and C_{out} are the number of input and output channels. $up(\cdot)$ denotes bilinear up-sampling. There is a ReLU layer after each convolutional layer which we do not show in the table for clarity.

As mentioned in the main paper, we train an edge decoder to predict $\mathbf{A}' = \mathrm{LCN}_{\epsilon}(|\nabla \mathbf{A}|)$, the local contrast normalized gradient magnitude of the ambient image \mathbf{A} . While the edge decoder requires the ambient image \mathbf{A} as supervision, this is easily obtained in practice (recording the scene with the laser projector turned on and off). In particular, our shallow U-Net generalizes from few training samples: In the experiment, we assume that we have ambient images for 1,024 short sequences among the full rendered training dataset of 8,192 sequences.

Fig. 1 shows an example of an input image I from the test dataset, the edge image A' and our prediction. We observe that the edge decoder clearly separates edge from non-edge regions.

4. Additional Ablation Studies

In this section we present additional ablation studies for our method and the utilized baselines. Section 4.1 demonstrates the correlation between the photometric loss and some of the metrics that we evaluated on. In Section 4.2 we show an

^{*} Joint first authors with equal contribution.

concat - - - out_upconv7, out_conv6 concat7 iconv7 $3 \times 3, 1, 1$ 1024 512 concat7 out_iconv7 upconv6 $3 \times 3, 1, 2$ 512 512 out_conv6 out_upconv6 concat - - - out_upconv5, out_conv5 concat6 upconv5 $3 \times 3, 1, 2$ 512 256 out_conv5 out_upconv5 concat - - - out_upconv5, out_conv4 concat5 iconv5 $3 \times 3, 1, 1$ 512 256 concat5 out_conv4 concat5 upconv4 $3 \times 3, 1, 1$ 512 256	layer name	$k \times k, p, s$	C_{in}	C_{out}	input name	output name
conv1 7 × 7, 3, 1 32 32 - out.conv1 conv2 5 × 5, 2, 2 32 64 out.conv1 - conv3 3 × 3, 1, 2 64 128 out.conv2 - conv4 3 × 3, 1, 1 128 128 - out.conv3 - conv4 3 × 3, 1, 1 256 256 - out.conv4 - conv5 3 × 3, 1, 2 256 512 out.conv4 - out.conv5 conv6 3 × 3, 1, 1 512 512 out.conv6 - out.conv5 conv6 3 × 3, 1, 1 512 512 out.conv6 - out.conv6 conv7 3 × 3, 1, 2 512 512 out.conv6 - out.conv7 upconv7 3 × 3, 1, 2 512 512 out.conv7 out.conv7 out.upconv7 upconv7 3 × 3, 1, 2 512 512 out.conv7 out.upconv7 out.upconv7 concat - -		$7 \times 7.3.2$	2	32	-	_
conv2 5 × 5, 2, 1 64 64 - out.conv2 conv3 3 × 3, 1, 1 128 128 out.conv2 - conv4 3 × 3, 1, 1 128 256 out.conv3 - conv4 3 × 3, 1, 1 256 256 - out.conv4 conv5 3 × 3, 1, 1 512 512 out.conv5 - 3 × 3, 1, 1 512 512 out.conv5 - conv6 3 × 3, 1, 1 512 512 out.conv5 conv6 3 × 3, 1, 1 512 512 out.conv5 conv7 3 × 3, 1, 1 512 512 out.conv6 conv7 3 × 3, 1, 1 512 512 out.conv7 upconv7 3 × 3, 1, 1 512 512 out.conv7 upconv7 3 × 3, 1, 1 1024 512 out.conv7 upconv8 3 × 3, 1, 1 1024 512 concat concat - - - out.upconv7	convl				-	out_conv1
conv2 5 × 5, 2, 1 64 64 - out.conv2 out.conv2 conv3 3 × 3, 1, 1 128 128 - out.conv3 conv4 3 × 3, 1, 1 256 256 out.conv3 - conv5 3 × 3, 1, 1 512 512 out.conv4 - conv6 3 × 3, 1, 1 512 512 out.conv5 - conv6 3 × 3, 1, 1 512 512 out.conv5 - conv7 3 × 3, 1, 1 512 512 out.conv6 - conv7 3 × 3, 1, 2 512 512 out.conv6 - conv7 3 × 3, 1, 1 512 512 out.conv6 - concat - - - - out.conv7 upconv7 3 × 3, 1, 1 1024 512 concat7 out.conv6 concat - - - - - out.upconv7 concat - - - out.u	_			64	out_conv1	_
conv3 3 × 3, 1, 2 64 128 out.conv2 - conv4 3 × 3, 1, 1 128 128 - out.conv3 conv4 3 × 3, 1, 1 256 256 out.conv3 - conv5 3 × 3, 1, 1 512 512 out.conv4 - conv6 3 × 3, 1, 1 512 512 out.conv5 - conv6 3 × 3, 1, 1 512 512 out.conv6 - conv7 3 × 3, 1, 1 512 512 out.conv6 - conv7 3 × 3, 1, 1 512 512 out.conv6 - conv7 3 × 3, 1, 1 512 512 out.conv7 out.conv7 upconv7 3 × 3, 1, 1 1024 512 concat7 out.conv6 concat7 concat - - - - out.upconv7, out.conv6 out.upconv7 upconv6 3 × 3, 1, 1 1024 512 concat7 out.conv5 out.upconv3 concat<	conv2		64	64	=	out_conv2
conv4 3 × 3, 1, 1 128 128 - out_conv3 conv4 3 × 3, 1, 1 128 256 out_conv3 - conv5 3 × 3, 1, 1 256 256 512 out_conv4 - conv6 3 × 3, 1, 1 512 512 out_conv5 - conv6 3 × 3, 1, 2 512 512 out_conv5 - conv7 3 × 3, 1, 1 512 512 out_conv6 - conv7 3 × 3, 1, 2 512 512 out_conv7 out_conv7 out_conv7 upconv7 3 × 3, 1, 2 512 512 out_conv7 out_upconv6 concat7 upconv6 3 × 3, 1, 2 512 512 out_conv7 out_upconv6 concat7 upconv7 3 × 3, 1, 1 1024 512 concat7 out_upconv6 concat - - - out_upconv6 out_upconv6 concat - - - out_upconv6 out_upconv5 <td>2</td> <td></td> <td>64</td> <td>128</td> <td>out_conv2</td> <td>-</td>	2		64	128	out_conv2	-
conv4 3 × 3, 1, 2 128 256 out.conv3 - conv5 3 × 3, 1, 1 256 256 - out.conv4 - conv6 3 × 3, 1, 2 512 512 out.conv5 - conv6 3 × 3, 1, 1 512 512 out.conv5 - conv7 3 × 3, 1, 1 512 512 out.conv6 - conv7 3 × 3, 1, 2 512 512 out.conv7 out.conv7 upconv7 3 × 3, 1, 1 512 512 out.conv7 out.conv7 upconv7 3 × 3, 1, 1 512 512 out.conv7 out.conv6 concat - - out.upconv7, out.conv6 concat7 upconv6 3 × 3, 1, 2 512 512 concat7 out.conv6 upconv8 3 × 3, 1, 1 1024 512 concat6 out.conv5 upconv5 3 × 3, 1, 1 512 256 out.conv5 out.upconv3 concat - -	conv3		128	128	-	out_conv3
CONV4 CONV5 3 × 3, 1, 1 256 256 512 OUL.CONV4 - OUL.CONV5 - OUL.CONV5 - OUL.CONV5 3 × 3, 1, 1 512 512 - OUL.CONV5 - OUL.CONV5 - OUL.CONV5 - OUL.CONV6 3 × 3, 1, 1 512 512 - OUL.CONV6 - OUL.CONV7 3 × 3, 1, 1 512 512 - OUL.CONV6 - OUL.CONV7 1 × 3, 1, 1 1 ×			128	256	out_conv3	-
$\begin{array}{cccccccccccccccccccccccccccccccccccc$	conv4		256	256	-	out_conv4
CONYS 3 × 3, 1, 1 512 512 - OUT_CONYS CONY6 3 × 3, 1, 1 512 512 - OUT_CONYS CONY7 3 × 3, 1, 1 512 512 - OUT_CONYS CONY7 3 × 3, 1, 1 512 512 - OUT_CONYS UPCONY7 3 × 3, 1, 1 512 512 - OUT_CONYS UPCONY7 3 × 3, 1, 1 512 512 - OUT_CONYS CONCAT CO	-		256	512	out_conv4	-
$\begin{array}{cccccccccccccccccccccccccccccccccccc$	conv5		512	512	-	out_conv5
convo 3 × 3, 1, 1 512 512 - out_conv6 conv7 3 × 3, 1, 2 512 512 512 out_conv6 - upconv7 3 × 3, 1, 1 512 512 512 out_conv7 out_upconv7 concat - - out_upconv7 out_conv6 concat7 upconv6 3 × 3, 1, 1 1024 512 concat7 out_conv6 concat - - out_upconv6 out_conv7 upconv6 3 × 3, 1, 1 1024 512 concat6 out_conv7 concat - - out_upconv6 out_conv7 out_upconv5 concat - - out_upconv6 out_conv5 out_conv5 concat - - out_upconv5 out_conv4 out_upconv4 concat - - out_upconv4 out_upconv4 concat - - out_upconv4 out_upconv3 concat 3 × 3, 1, 1 128 1			512	512	out_conv5	-
conv7 3 × 3, 1, 2 512 512 out_conv6 - upconv7 3 × 3, 1, 1 512 512 - out_conv7 out_pconv7 upconv7 3 × 3, 1, 2 512 512 out_conv7 out_upconv6 coneat7 iconv7 3 × 3, 1, 1 1024 512 concat7 out_upconv6 upconv6 3 × 3, 1, 2 512 512 out_conv6 out_upconv6 concat - - - out_upconv6 out_conv5 concat6 iconv6 3 × 3, 1, 1 1024 512 concat6 out_conv5 out_upconv5 upconv5 3 × 3, 1, 1 1024 512 concat6 out_upconv5 out_upconv5 concat - - - out_upconv5 out_conv4 concat5 out_upconv4 concat - - - - out_upconv4 out_upconv3 concat4 out_conv4 out_upconv3 concat - - - -	conv6		512	512	-	out_conv6
upconv7 3 × 3, 1, 1 512 512 out_conv7 out_upconv7 out_upconv7 out_upconv7 out_upconv7 out_upconv7 out_upconv7 out_upconv7 out_upconv6 concat7 out_iconv7 out_iconv7 out_iconv7 out_iconv7 out_iconv6 out_iconv7 out_iconv6 out_iconv7 out_iconv5 out_iconv6 out_iconv7 out_iconv5 out_iconv6 out_iconv5 out_iconv6 out_iconv5 out_iconv6 out_iconv5 out_iconv6 out_iconv5 out_iconv5 out_iconv5 out_iconv5 out_iconv6 out_iconv6 out_iconv6 out_iconv6 out_iconv6 out_iconv6	7		512	512	out_conv6	-
upconv7 3 × 3, 1, 2 512 512 out_conv7 out_upconv7 out_upconv7 concat - - - out_upconv7, out_conv6 concat7 iconv7 3 × 3, 1, 1 1024 512 concat7 out_iconv7 upconv6 3 × 3, 1, 2 512 512 out_conv6 out_upconv6 concat - - - out_upconv5 concat6 iconv6 3 × 3, 1, 1 1024 512 concat6 out_upconv5 concat - - - out_conv5 out_conv6 upconv5 3 × 3, 1, 1 512 256 out_conv5 out_conv4 concat - - - out_upconv4, out_conv4 out_upconv4 concat - - - out_upconv4, out_conv3 concat4 iconv4 3 × 3, 1, 1 128 1 out_iconv4 disp4 upconv3 3 × 3, 1, 1 128 64 out_conv3 out_iconv3 concat<	conv/	$3 \times 3, 1, 1$	512	512	-	out_conv7
iconv7 $3 \times 3, 1, 1$ 1024 512 concat7 out_iconv7 upconv6 $3 \times 3, 1, 2$ 512 512 out_conv6 out_upconv6 concat - - - out_upconv5 concat6 iconv6 $3 \times 3, 1, 1$ 1024 512 concat6 out_iconv5 upconv5 $3 \times 3, 1, 1$ 512 256 out_conv5 out_upconv5 concat - - - out_upconv5, out_conv4 concat5 iconv5 $3 \times 3, 1, 1$ 512 256 concat5 out_conv4 out_upconv5 upconv4 $3 \times 3, 1, 1$ 256 128 out_conv4 out_upconv3 concat4 iconv4 $3 \times 3, 1, 1$ 256 128 concat4 out_iconv3 out_iconv4 upconv3 $3 \times 3, 1, 1$ 128 1 out_iconv3 out_iconv3 out_upconv3 concat - - - out_upconv3, out_conv2, up(disp4) concat3 upconv3	upconv7		512	512	out_conv7	out_upconv7
upconv6 $3 \times 3, 1, 2$ 512 512 out_conv6 out_upconv6 concat - - - out_upconv6, out_conv5 concat6 iconv6 $3 \times 3, 1, 1$ 1024 512 concat6 out_iconv6 upconv5 $3 \times 3, 1, 2$ 512 256 out_conv5 out_upconv5 concat - - - out_upconv5, out_conv4 concat5 iconv5 $3 \times 3, 1, 1$ 512 256 concat5 out_conv4 out_upconv5 upconv4 $3 \times 3, 1, 1$ 256 128 out_conv4 out_upconv3 concat4 iconv4 $3 \times 3, 1, 1$ 256 128 concat4 out_iconv3 out_iconv4 upconv3 $3 \times 3, 1, 1$ 128 1 out_iconv4 disp4 out_upconv3 concat - - - out_upconv3, out_conv3, out_conv2, up(disp4) concat3 upconv3 $3 \times 3, 1, 1$ 129 64 concat3 out_iconv3 out_iconv3	concat	-	-	-	out_upconv7, out_conv6	concat7
concat - - - out_upconv6, out_conv5 concat6 iconv6 $3 \times 3, 1, 1$ 1024 512 concat6 out_iconv6 upconv5 $3 \times 3, 1, 2$ 512 256 out_conv5 out_upconv5 concat - - - out_upconv5, out_conv4 concat5 iconv5 $3 \times 3, 1, 1$ 512 256 concat5 out_conv4 out_upconv4 concat - - - out_upconv4 out_upconv4 out_upconv4 concat - - - out_upconv4, out_conv3 concat4 iconv4 $3 \times 3, 1, 1$ 128 128 concat4 out_iconv3 upconv3 $3 \times 3, 1, 1$ 128 1 out_iconv4 disp4 upconv3 $3 \times 3, 1, 1$ 128 64 out_iconv3 out_iconv3 concat - - out_iconv3 out_iconv3 out_iconv3 concat - - out_iconv3 out_iconv3 <td>iconv7</td> <td>$3 \times 3, 1, 1$</td> <td>1024</td> <td>512</td> <td>concat7</td> <td>out_iconv7</td>	iconv7	$3 \times 3, 1, 1$	1024	512	concat7	out_iconv7
concat - - - out_upconv6, out_conv5 concat6 iconv6 $3 \times 3, 1, 1$ 1024 512 concat6 out_iconv6 upconv5 $3 \times 3, 1, 2$ 512 256 out_conv5 out_upconv5 concat - - - out_upconv5, out_conv4 concat5 iconv5 $3 \times 3, 1, 1$ 512 256 concat5 out_conv4 out_upconv4 concat - - - out_upconv4 out_upconv4 out_upconv4 concat - - - out_upconv4, out_conv3 concat4 iconv4 $3 \times 3, 1, 1$ 128 128 concat4 out_iconv3 upconv3 $3 \times 3, 1, 1$ 128 1 out_iconv4 disp4 upconv3 $3 \times 3, 1, 1$ 128 64 out_iconv3 out_iconv3 concat - - out_iconv3 out_iconv3 out_iconv3 concat - - out_iconv3 out_iconv3 <td>upconv6</td> <td>$3 \times 3, 1, 2$</td> <td>512</td> <td>512</td> <td>out_conv6</td> <td>out_upconv6</td>	upconv6	$3 \times 3, 1, 2$	512	512	out_conv6	out_upconv6
upconv5 $3 \times 3, 1, 2$ 512 256 out_conv5 out_upconv5 concat - - - out_upconv5, out_conv4 concat5 iconv5 $3 \times 3, 1, 1$ 512 256 concat5 out_iconv4 out_upconv4 upconv4 $3 \times 3, 1, 2$ 256 128 out_conv4 out_upconv3 concat4 iconv4 $3 \times 3, 1, 1$ 256 128 concat4 out_iconv3 out_iconv4 predict_disp4 $3 \times 3, 1, 1$ 128 1 out_iconv4 disp4 upconv3 $3 \times 3, 1, 1$ 128 64 out_conv3 out_upconv3 concat - - - out_upconv3, out_conv2, up(disp4) concat3 upconv3 $3 \times 3, 1, 1$ 129 64 concat3 out_iconv3 out_iconv3 upconv2 $3 \times 3, 1, 1$ 64 1 out_iconv3 out_upconv2 concat - - - out_upconv2, out_conv1, up(disp3) concat2	concat	-	-	-	out_upconv6, out_conv5	concat6
concat - - - out_upconv5, out_conv4 concat5 iconv5 $3 \times 3, 1, 1$ 512 256 concat5 out_iconv5 upconv4 $3 \times 3, 1, 2$ 256 128 out_conv4 out_upconv4 concat - - - out_upconv4, out_conv3 concat4 iconv4 $3 \times 3, 1, 1$ 128 1 out_iconv4 disp4 upconv3 $3 \times 3, 1, 1$ 128 64 out_conv3 out_upconv3 concat - - - out_upconv3, out_conv2, up(disp4) concat3 iconv3 $3 \times 3, 1, 1$ 129 64 concat3 out_iconv3 out_iconv3 upconv2 $3 \times 3, 1, 1$ 64 1 out_iconv3 out_upconv2 concat - - - out_upconv2, out_conv1, up(disp3) concat2 iconv2 $3 \times 3, 1, 1$ 65 32 concat2 out_iconv2 out_iconv2 predict_disp2 $3 \times 3, 1, 1$ 32	iconv6	$3 \times 3, 1, 1$	1024	512	concat6	out_iconv6
iconv5 $3 \times 3, 1, 1$ 512 256 concat5 out_iconv5 upconv4 $3 \times 3, 1, 2$ 256 128 out_conv4 out_upconv4 concat - - - out_upconv4, out_conv3 concat4 iconv4 $3 \times 3, 1, 1$ 256 128 concat4 out_iconv3 out_iconv4 upconv3 $3 \times 3, 1, 1$ 128 1 out_iconv3 out_upconv3 out_upconv3 concat - - - out_upconv3, out_conv2, up(disp4) concat3 iconv3 $3 \times 3, 1, 1$ 129 64 concat3 out_iconv3 out_iconv3 upconv2 $3 \times 3, 1, 1$ 64 1 out_iconv3 out_iconv3 out_upconv2 concat - - - - out_iconv3 out_iconv3 out_iconv3 upconv2 $3 \times 3, 1, 1$ 64 1 out_iconv3 out_iconv2 out_iconv2 iconv2 $3 \times 3, 1, 1$ 64 32 out_iconv2	upconv5	$3 \times 3, 1, 2$	512	256	out_conv5	out_upconv5
upconv4 $3 \times 3, 1, 2$ 256 128 out_conv4 out_upconv4 concat - - - out_upconv4, out_conv3 concat4 iconv4 $3 \times 3, 1, 1$ 256 128 concat4 out_iconv4 predict_disp4 $3 \times 3, 1, 1$ 128 1 out_iconv4 disp4 upconv3 $3 \times 3, 1, 2$ 128 64 out_conv3 out_upconv3 concat - - - out_upconv3, out_conv2, up(disp4) concat3 iconv3 $3 \times 3, 1, 1$ 129 64 concat3 out_iconv3 out_iconv3 upconv2 $3 \times 3, 1, 1$ 64 1 out_iconv3 out_upconv2 concat - - - out_upconv2, out_conv1, up(disp3) concat2 iconv2 $3 \times 3, 1, 1$	concat	-	-	-	out_upconv5, out_conv4	concat5
concat - - - out_upconv4, out_conv3 concat4 iconv4 $3 \times 3, 1, 1$ 256 128 concat4 out_iconv4 predict_disp4 $3 \times 3, 1, 1$ 128 1 out_iconv4 disp4 upconv3 $3 \times 3, 1, 2$ 128 64 out_conv3 out_upconv3 concat - - - out_upconv3, out_conv2, up(disp4) concat3 iconv3 $3 \times 3, 1, 1$ 129 64 concat3 out_iconv3 out_iconv3 upconv2 $3 \times 3, 1, 1$ 64 1 out_iconv3 out_upconv2 concat - - - out_upconv2, out_conv1, up(disp3) concat2 concat - - - out_iconv2 out_iconv2 gredict_disp2 $3 \times 3, 1, 1$ 32 1 out_iconv2 out_iconv2 upconv1 $3 \times 3, 1, 2$ 32 16 out_iconv2 out_upconv1 concat - - out_upconv1, out_conv1, up(disp2) </td <td>iconv5</td> <td>$3 \times 3, 1, 1$</td> <td>512</td> <td>256</td> <td>concat5</td> <td>out_iconv5</td>	iconv5	$3 \times 3, 1, 1$	512	256	concat5	out_iconv5
$ \begin{array}{cccccccccccccccccccccccccccccccccccc$	upconv4	$3 \times 3, 1, 2$	256	128	out_conv4	out_upconv4
$\begin{array}{cccccccccccccccccccccccccccccccccccc$	concat	-	-	-	out_upconv4, out_conv3	concat4
$\begin{array}{cccccccccccccccccccccccccccccccccccc$	iconv4	$3 \times 3, 1, 1$	256	128	concat4	out_iconv4
$\begin{array}{cccccccccccccccccccccccccccccccccccc$	predict_disp4	$3 \times 3, 1, 1$	128	1	out_iconv4	disp4
$ \begin{array}{cccccccccccccccccccccccccccccccccccc$	upconv3	$3 \times 3, 1, 2$	128	64	out_conv3	out_upconv3
$\begin{array}{cccccccccccccccccccccccccccccccccccc$	concat	-	-	-	out_upconv3, out_conv2, up(disp4)	concat3
$\begin{array}{cccccccccccccccccccccccccccccccccccc$	iconv3	$3 \times 3, 1, 1$	129	64	concat3	out_iconv3
$\begin{array}{cccccccccccccccccccccccccccccccccccc$	predict_disp3	$3 \times 3, 1, 1$	64	1	out_iconv3	disp3
$ \begin{array}{cccccccccccccccccccccccccccccccccccc$	upconv2	$3 \times 3, 1, 2$	64	32	out_iconv3	out_upconv2
$ \begin{array}{cccccccccccccccccccccccccccccccccccc$	concat	-	-	-	out_upconv2, out_conv1, up(disp3)	concat2
$ \begin{array}{cccccccccccccccccccccccccccccccccccc$	iconv2	$3 \times 3, 1, 1$	65	32	concat2	out_iconv2
concat out_upconv1, out_conv1, $up(\text{disp2})$ concat1 iconv1 $3 \times 3, 1, 1$ 33 16 concat1 out_iconv1	predict_disp2		32	1	out_iconv2	disp2
iconv1 $3 \times 3, 1, 1$ 33 16 concat1 out_iconv1	upconv1	$3 \times 3, 1, 2$	32	16	out_iconv2	out_upconv1
- · · · · · · · · · · · · · · · · · · ·	concat	-	-	-	out_upconv1, out_conv1, up(disp2)	concat1
predict_disp1 3×3 , 1, 1 16 1 out_iconv1 disp1	iconv1	$3 \times 3, 1, 1$	33	16	concat1	out_iconv1
	predict_disp1	$3 \times 3, 1, 1$	16	1	out_iconv1	disp1

Table 1: Architecture of Disparity Decoder. k denotes kernel size, s stride and p padding. C_{in} and C_{out} are the number of input and output channels

LCN	Edge Dec.	Disp. Dec.	\mathcal{L}_P	\mathcal{L}_D	\mathcal{L}_G
3.19	15.00	21.51	4.58	1.33	6.85

Table 2: **Timings [ms].** Average of single sample forward passes.

ablation study of the disparity decoder. In Section 4.3 we evaluate our method and the baselines when applied with smooth post-processing. Finally, Section 4.4 provides hyper-parameter tuning experiments and the influence of post-processing on the HyperDepth [2] baseline used in our evaluations.

4.1. Correlation of Photometric Loss

Note that our self-supervised approach does not have access to ground truth geometry. We thus select the network parameters from all training epochs by minimizing the average photometric error on a validation set with 512 samples. In this section, we demonstrate that the photometric loss is well correlated to our evaluation metrics and is thus suitable as a proxy metric. Fig. 2 illustrates the photometric loss and o(t) when training our model using only the photometric loss \mathcal{L}_P . Each dot represents the photometric loss (x-axis) and the corresponding metric (y-axis) at one particular epoch. We fit a line to this data using linear regression, and show the correlation coefficient above each sub-figure (here 1 represents maximal positive

layer name	$k \times k, p, s$	C_{in}	C_{out}	input name	output name
conv1	$7 \times 7, 3, 2$	2	32	-	-
COHVI	$7 \times 7, 3, 1$	32	32	-	out_conv1
conv2	$5 \times 5, 2, 2$	32	64	out_conv1	-
COHVZ	$5 \times 5, 2, 1$	64	64	-	out_conv2
conv3	$3 \times 3, 1, 2$	64	128	out_conv2	-
COHVS	$3 \times 3, 1, 1$	128	128	-	out_conv3
upconv3	$3 \times 3, 1, 2$	128	64	out_conv3	out_upconv3
concat	-	-	-	out_upconv3, out_conv2	concat3
iconv3	$3 \times 3, 1, 1$	128	64	concat3	out_iconv3
predict_edge3	$3 \times 3, 1, 1$	64	1	out_iconv3	edge3
upconv2	$3 \times 3, 1, 2$	64	32	out_iconv3	out_upconv2
concat	-	-	-	out_upconv2, out_conv1, up(edge3)	concat2
iconv2	$3 \times 3, 1, 1$	65	32	concat2	out_iconv2
predict_edge2	$3 \times 3, 1, 1$	32	1	out_iconv2	edge2
upconv1	$3 \times 3, 1, 2$	32	16	out_iconv2	out_upconv1
concat	-	-	-	out_upconv1, out_conv1, up(edge2)	concat1
iconv1	$3 \times 3, 1, 1$	33	16	concat1	out_iconv1
predict_edge1	$3 \times 3, 1, 1$	16	1	out_iconv1	edge1

Table 3: Architecture of Edge Decoder. k denotes kernel size, s stride and p padding. C_{in} and C_{out} are the number of input and output channels, respectively.

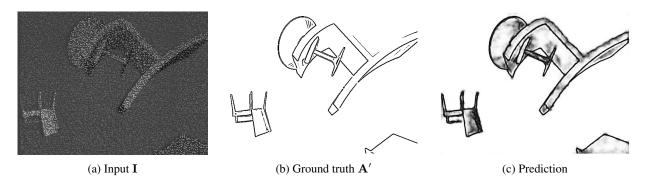


Figure 1: Qualitative Results of Edge Decoder.

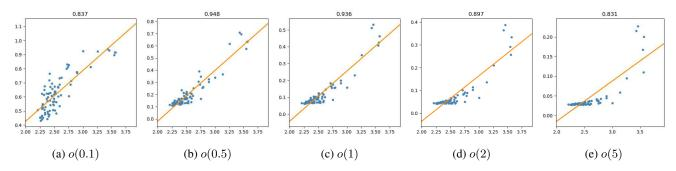


Figure 2: Correlation of Photometric Loss and Evaluation Metrics. For each threshold t, we show the photometric loss (x-axis) wrt. the corresponding metric (y-axis) across epochs as data points. We show the correlation coefficient above each figure, where 1 denotes maximal positive linear correlation.

linear correlation and 0 denotes no linear correlation). Fig. 2 suggests that the photometric loss is highly correlated with o(t) across different thresholds. Therefore, it is a viable criterion for model selection.

depth	o(0.1)	o(0.5)	o(1)	o(2)	o(5)
1	0.9231	0.6717	0.5303	0.4071	0.1989
2	0.8935	0.5768	0.4477	0.3468	0.1684
3	0.5646	0.2742	0.2299	0.1976	0.1502
4	0.5196	0.1999	0.1393	0.1064	0.0804
5	0.3636	0.1179	0.0663	0.0400	0.0224
6	0.4151	0.1207	0.0645	0.0361	0.0169
7	0.3745	0.1084	0.0575	0.0320	0.0154

Table 4: **Ablation of U-Net architecture.** A higher depth value indicates a larger receptive field of the network, with depth = 7 being the architecture presented in Table 1.

	o(0.5)	o(1)	o(2)	o(5)	$o_u(1)$	$o_u(5)$
Block Matching	7.84	7.20	7.06	6.83	4.44	4.23
Block Matching + MF	6.78	6.15	5.98	5.71	3.57	3.32
FastMRF	12.07	8.36	6.71	5.14	5.25	3.57
FastMRF + MF	12.00	8.34	6.69	5.12	5.23	3.57
HyperDepth	15.01	12.63	11.83	11.49	7.39	6.73
HyperDepth + MF	9.09	7.41	6.68	6.20	3.97	3.31
Ours	6.77	3.88	2.57	1.63	1.75	0.70
Ours + MF	6.28	3.62	2.46	1.58	1.64	0.69

Table 5: Quantitative Results on Synthetic Data with Median Filtering.

4.2. Ablation of Disparity Decoder

In the following evaluation we show that a large receptive field as present in our disparity decoder (Table 1) is needed for accurate disparity estimation. For this evaluation we consecutively remove lower resolution parts of the network. We train the network on a 100 rows crop of our train dataset and evaluate on the same 100 rows of the test dataset. The results are summarized in Table 4. We can observe that the network performance gradually improves by adding layers at lower resolutions that capture a larger receptive field. We also tried to train the network with CoordConvs [4] and BatchNorm [3], but did not observe any improvements on the test metrics.

4.3. Smooth Post-processing

We observe that some of our baselines produces a random noise in the prediction, where the results might be improved with a smooth post-processing. For a fair comparison, we apply 5×5 median filtering to all methods in Tab. 3 of the main paper. The results are shown in Table 5. Note that the smooth post-processing improves the performance of all compared methods, while our method still performs the best.

4.4. HyperDepth Hyper-Parameters

The most related work to our method is the random forest based HyperDepth [2]. Unfortunately, there is no implementation available and therefore, we had to implement this method ourselves. We tried to replicate the method as closely as possible based on the original paper and also communicated with the authors regarding the details. For a fair comparison, we cross-validated the hyper-parameters on a validation set. In Table 6 we show results varying the total tree depth, the number of random samples for split node optimization and the tree depth at which we switch from pixel to sub-pixel accuracy. Note that in our experiments, we obtained better results with deeper trees.

Another set of hyper-parameters involve the post-processing in HyperDepth. In Fig. 3 we show quantitatively and qualitatively results for different settings. Note how with different hyper-parameters we can trade accuracy for completeness. In the evaluation in our main paper we used the hyper-parameters that lead to the smallest harmonic mean of accuracy and completeness.

depth=12, samples=1024, switch=6 0.7821 0.3123 0.2212 0.2017 0.1972 depth=12, samples=1024, switch=8 0.7817 0.3156 0.2256 0.2063 0.2015 depth=12, samples=1024, switch=10 0.7801 0.3130 0.2252 0.2061 0.2018 depth=12, samples=4096, switch=6 0.7750 0.3186 0.2350 0.2158 0.2113 depth=12, samples=4096, switch=8 0.7692 0.3028 0.2215 0.2042 0.2002 depth=12, samples=16384, switch=10 0.7694 0.3056 0.2290 0.2133 0.2094 depth=12, samples=16384, switch=8 0.7674 0.3177 0.2433 0.2281 0.2237 depth=12, samples=16384, switch=8 0.7674 0.3177 0.2433 0.2281 0.2237 depth=14, samples=1024, switch=8 0.7411 0.2685 0.1991 0.1843 0.1802 depth=14, samples=4096, switch=10 0.7301 0.2567 0.1915 0.1740 0.1740 depth=14, samples=4096, switch=10 0.7264 0.2546 0.1921 0.17						
depth=12, samples=1024, switch=8 0.7817 0.3156 0.2256 0.2063 0.2015 depth=12, samples=1024, switch=10 0.7801 0.3130 0.2252 0.2061 0.2018 depth=12, samples=4096, switch=6 0.7750 0.3186 0.2350 0.2158 0.2113 depth=12, samples=4096, switch=8 0.7692 0.3028 0.2215 0.2042 0.2002 depth=12, samples=4096, switch=10 0.7694 0.3056 0.2290 0.2133 0.2094 depth=12, samples=16384, switch=6 0.7694 0.3112 0.2361 0.2201 0.2160 depth=12, samples=16384, switch=8 0.7674 0.3177 0.2433 0.2281 0.2237 depth=12, samples=16384, switch=8 0.7670 0.3152 0.2422 0.2273 0.2233 depth=14, samples=1024, switch=10 0.7670 0.3152 0.2422 0.2273 0.2233 depth=14, samples=1024, switch=10 0.7301 0.2567 0.1915 0.1780 0.1741 depth=14, samples=4096, switch=12 0.7243 0.2627 0.1943 0.1		o(0.1)	o(0.5)	o(1)	o(2)	o(5)
depth=12, samples=1024, switch=10 0.7801 0.3130 0.2252 0.2061 0.2018 depth=12, samples=4096, switch=6 0.7750 0.3186 0.2350 0.2158 0.2113 depth=12, samples=4096, switch=8 0.7692 0.3028 0.2215 0.2042 0.2002 depth=12, samples=4096, switch=10 0.7694 0.3056 0.2290 0.2133 0.2094 depth=12, samples=16384, switch=6 0.7694 0.3112 0.2361 0.2201 0.2160 depth=12, samples=16384, switch=8 0.7674 0.3177 0.2433 0.2281 0.2237 depth=12, samples=16384, switch=10 0.7670 0.3152 0.2422 0.2237 0.2233 depth=14, samples=1024, switch=8 0.7411 0.2685 0.1991 0.1843 0.1802 depth=14, samples=1024, switch=10 0.7301 0.2567 0.1915 0.1780 0.1741 depth=14, samples=4096, switch=8 0.7299 0.2570 0.1921 0.1783 0.1748 depth=14, samples=4096, switch=10 0.7264 0.2546 0.1923 0.1	depth=12, samples=1024, switch=6	0.7821	0.3123	0.2212	0.2017	0.1972
depth=12, samples=4096, switch=6 0.7750 0.3186 0.2350 0.2158 0.2113 depth=12, samples=4096, switch=8 0.7692 0.3028 0.2215 0.2042 0.2002 depth=12, samples=4096, switch=10 0.7694 0.3056 0.2290 0.2133 0.2094 depth=12, samples=16384, switch=6 0.7694 0.3112 0.2361 0.2201 0.2160 depth=12, samples=16384, switch=8 0.7674 0.3177 0.2433 0.2281 0.2237 depth=12, samples=16384, switch=10 0.7670 0.3152 0.2422 0.2273 0.2233 depth=14, samples=1024, switch=8 0.7411 0.2685 0.1991 0.1843 0.1802 depth=14, samples=1024, switch=10 0.7301 0.2567 0.1915 0.1780 0.1741 depth=14, samples=4096, switch=12 0.7423 0.2627 0.1943 0.1790 0.1750 depth=14, samples=4096, switch=10 0.7264 0.2546 0.1923 0.1794 0.1760 depth=14, samples=16384, switch=10 0.7278 0.2615 0.1987 0	depth=12, samples=1024, switch=8	0.7817	0.3156	0.2256	0.2063	0.2015
depth=12, samples=4096, switch=8 0.7692 0.3028 0.2215 0.2042 0.2002 depth=12, samples=4096, switch=10 0.7694 0.3056 0.2290 0.2133 0.2094 depth=12, samples=16384, switch=6 0.7694 0.3112 0.2361 0.2201 0.2160 depth=12, samples=16384, switch=8 0.7674 0.3177 0.2433 0.2281 0.2237 depth=12, samples=16384, switch=10 0.7670 0.3152 0.2422 0.2233 0.2233 depth=14, samples=1024, switch=8 0.7411 0.2685 0.1991 0.1843 0.1802 depth=14, samples=1024, switch=10 0.7301 0.2567 0.1915 0.1780 0.1741 depth=14, samples=1024, switch=12 0.7423 0.2627 0.1943 0.1790 0.1750 depth=14, samples=4096, switch=12 0.7264 0.2546 0.1923 0.1794 0.1760 depth=14, samples=16384, switch=12 0.7309 0.2571 0.1956 0.1830 0.1797 depth=14, samples=16384, switch=10 0.7278 0.2615 0.1987 <td< td=""><td>depth=12, samples=1024, switch=10</td><td>0.7801</td><td>0.3130</td><td>0.2252</td><td>0.2061</td><td>0.2018</td></td<>	depth=12, samples=1024, switch=10	0.7801	0.3130	0.2252	0.2061	0.2018
depth=12, samples=4096, switch=10 0.7694 0.3056 0.2290 0.2133 0.2094 depth=12, samples=16384, switch=6 0.7694 0.3112 0.2361 0.2201 0.2160 depth=12, samples=16384, switch=8 0.7674 0.3177 0.2433 0.2281 0.2237 depth=12, samples=16384, switch=10 0.7670 0.3152 0.2422 0.2273 0.2233 depth=14, samples=1024, switch=8 0.7411 0.2685 0.1991 0.1843 0.1802 depth=14, samples=1024, switch=10 0.7301 0.2567 0.1915 0.1780 0.1741 depth=14, samples=1024, switch=12 0.7423 0.2627 0.1943 0.1790 0.1750 depth=14, samples=4096, switch=8 0.7299 0.2570 0.1921 0.1783 0.1748 depth=14, samples=4096, switch=10 0.7264 0.2546 0.1923 0.1794 0.1760 depth=14, samples=16384, switch=12 0.7309 0.2571 0.1956 0.1830 0.1797 depth=16, samples=16384, switch=10 0.7278 0.2615 0.1987 <td< td=""><td>depth=12, samples=4096, switch=6</td><td>0.7750</td><td>0.3186</td><td>0.2350</td><td>0.2158</td><td>0.2113</td></td<>	depth=12, samples=4096, switch=6	0.7750	0.3186	0.2350	0.2158	0.2113
depth=12, samples=16384, switch=6 0.7694 0.3112 0.2361 0.2201 0.2160 depth=12, samples=16384, switch=8 0.7674 0.3177 0.2433 0.2281 0.2237 depth=12, samples=16384, switch=10 0.7670 0.3152 0.2422 0.2273 0.2233 depth=14, samples=1024, switch=8 0.7411 0.2685 0.1991 0.1843 0.1802 depth=14, samples=1024, switch=10 0.7301 0.2567 0.1915 0.1780 0.1741 depth=14, samples=1024, switch=12 0.7423 0.2627 0.1943 0.1790 0.1750 depth=14, samples=4096, switch=12 0.7423 0.2627 0.1943 0.1790 0.1750 depth=14, samples=4096, switch=10 0.7264 0.2546 0.1921 0.1783 0.1748 depth=14, samples=4096, switch=12 0.7309 0.2571 0.1956 0.1830 0.1797 depth=14, samples=16384, switch=10 0.7278 0.2615 0.1987 0.1850 0.1813 depth=16, samples=1024, switch=12 0.7349 0.2746 0.2134 <td< td=""><td>depth=12, samples=4096, switch=8</td><td>0.7692</td><td>0.3028</td><td>0.2215</td><td>0.2042</td><td>0.2002</td></td<>	depth=12, samples=4096, switch=8	0.7692	0.3028	0.2215	0.2042	0.2002
depth=12, samples=16384, switch=8 0.7674 0.3177 0.2433 0.2237 0.2237 depth=12, samples=16384, switch=10 0.7670 0.3152 0.2422 0.2273 0.2233 depth=14, samples=1024, switch=8 0.7411 0.2685 0.1991 0.1843 0.1802 depth=14, samples=1024, switch=10 0.7301 0.2567 0.1915 0.1780 0.1741 depth=14, samples=1024, switch=12 0.7423 0.2627 0.1943 0.1790 0.1750 depth=14, samples=4096, switch=12 0.7423 0.2627 0.1943 0.1790 0.1750 depth=14, samples=4096, switch=10 0.7264 0.2546 0.1921 0.1783 0.1748 depth=14, samples=4096, switch=12 0.7309 0.2571 0.1956 0.1830 0.1797 depth=14, samples=16384, switch=8 0.7275 0.2615 0.1987 0.1850 0.1813 depth=14, samples=16384, switch=10 0.7278 0.2691 0.2088 0.1952 0.1920 depth=16, samples=1024, switch=12 0.7275 0.2490 0.1887 <td< td=""><td>depth=12, samples=4096, switch=10</td><td>0.7694</td><td>0.3056</td><td>0.2290</td><td>0.2133</td><td>0.2094</td></td<>	depth=12, samples=4096, switch=10	0.7694	0.3056	0.2290	0.2133	0.2094
depth=12, samples=16384, switch=100.76700.31520.24220.22730.2233depth=14, samples=1024, switch=80.74110.26850.19910.18430.1802depth=14, samples=1024, switch=100.73010.25670.19150.17800.1741depth=14, samples=1024, switch=120.74230.26270.19430.17900.1750depth=14, samples=4096, switch=80.72990.25700.19210.17830.1748depth=14, samples=4096, switch=100.72640.25460.19230.17940.1760depth=14, samples=16384, switch=80.72750.26150.19870.18500.1813depth=14, samples=16384, switch=80.72750.26150.19870.18500.1813depth=14, samples=16384, switch=100.72780.26910.20880.19520.1920depth=16, samples=1024, switch=120.73490.27460.21340.19970.1961depth=16, samples=1024, switch=120.72750.24900.18870.17500.1712depth=16, samples=4096, switch=140.73110.24480.17750.16320.1596depth=16, samples=4096, switch=120.71240.22930.17030.15790.1548depth=16, samples=4096, switch=140.71970.23190.17160.15860.1553depth=16, samples=16384, switch=100.70830.23460.17840.16650.1630depth=16, samples=16384, switch=120.71160.23600.18100.16900.1656	depth=12, samples=16384, switch=6	0.7694	0.3112	0.2361	0.2201	0.2160
depth=14, samples=1024, switch=8 0.7411 0.2685 0.1991 0.1843 0.1802 depth=14, samples=1024, switch=10 0.7301 0.2567 0.1915 0.1780 0.1741 depth=14, samples=1024, switch=12 0.7423 0.2627 0.1943 0.1790 0.1750 depth=14, samples=4096, switch=8 0.7299 0.2570 0.1921 0.1783 0.1748 depth=14, samples=4096, switch=10 0.7264 0.2546 0.1923 0.1794 0.1760 depth=14, samples=4096, switch=12 0.7309 0.2571 0.1956 0.1830 0.1797 depth=14, samples=16384, switch=8 0.7275 0.2615 0.1987 0.1850 0.1813 depth=14, samples=16384, switch=10 0.7278 0.2691 0.2088 0.1952 0.1920 depth=16, samples=1024, switch=12 0.7349 0.2746 0.2134 0.1997 0.1961 depth=16, samples=1024, switch=12 0.7275 0.2490 0.1887 0.1710 0.1712 depth=16, samples=4096, switch=12 0.7275 0.2490 0.1852 0	depth=12, samples=16384, switch=8	0.7674	0.3177	0.2433	0.2281	0.2237
depth=14, samples=1024, switch=100.73010.25670.19150.17800.1741depth=14, samples=1024, switch=120.74230.26270.19430.17900.1750depth=14, samples=4096, switch=80.72990.25700.19210.17830.1748depth=14, samples=4096, switch=100.72640.25460.19230.17940.1760depth=14, samples=4096, switch=120.73090.25710.19560.18300.1797depth=14, samples=16384, switch=80.72750.26150.19870.18500.1813depth=14, samples=16384, switch=100.72780.26910.20880.19520.1920depth=16, samples=16384, switch=120.73490.27460.21340.19970.1961depth=16, samples=1024, switch=120.72870.25190.18870.17500.1712depth=16, samples=1024, switch=120.72750.24900.18520.17110.1674depth=16, samples=4096, switch=140.73110.24480.17750.16320.1596depth=16, samples=4096, switch=120.71240.22930.17030.15790.1548depth=16, samples=4096, switch=140.71970.23190.17160.15860.1553depth=16, samples=16384, switch=100.70830.23460.17840.16650.1630depth=16, samples=16384, switch=120.71160.23600.18100.16900.1656	depth=12, samples=16384, switch=10	0.7670	0.3152	0.2422	0.2273	0.2233
depth=14, samples=1024, switch=120.74230.26270.19430.17900.1750depth=14, samples=4096, switch=80.72990.25700.19210.17830.1748depth=14, samples=4096, switch=100.72640.25460.19230.17940.1760depth=14, samples=4096, switch=120.73090.25710.19560.18300.1797depth=14, samples=16384, switch=80.72750.26150.19870.18500.1813depth=14, samples=16384, switch=100.72780.26910.20880.19520.1920depth=16, samples=16384, switch=120.73490.27460.21340.19970.1961depth=16, samples=1024, switch=120.72870.25190.18870.17500.1712depth=16, samples=1024, switch=120.72750.24900.18520.17110.1674depth=16, samples=4096, switch=140.73110.24480.17750.16320.1596depth=16, samples=4096, switch=120.70780.22690.17040.15880.1554depth=16, samples=4096, switch=140.71170.23190.17160.15860.1553depth=16, samples=16384, switch=100.70830.23460.17840.16650.1630depth=16, samples=16384, switch=120.71160.23600.18100.16900.1656	depth=14, samples=1024, switch=8	0.7411	0.2685	0.1991	0.1843	0.1802
depth=14, samples=4096, switch=80.72990.25700.19210.17830.1748depth=14, samples=4096, switch=100.72640.25460.19230.17940.1760depth=14, samples=4096, switch=120.73090.25710.19560.18300.1797depth=14, samples=16384, switch=80.72750.26150.19870.18500.1813depth=14, samples=16384, switch=100.72780.26910.20880.19520.1920depth=14, samples=16384, switch=120.73490.27460.21340.19970.1961depth=16, samples=1024, switch=120.72870.25190.18870.17500.1712depth=16, samples=1024, switch=120.72750.24900.18520.17110.1674depth=16, samples=4096, switch=140.73110.24480.17750.16320.1596depth=16, samples=4096, switch=120.70780.22690.17040.15880.1554depth=16, samples=4096, switch=140.71970.23190.17160.15860.1553depth=16, samples=16384, switch=100.70830.23460.17840.16650.1630depth=16, samples=16384, switch=120.71160.23600.18100.16900.1656	depth=14, samples=1024, switch=10	0.7301	0.2567	0.1915	0.1780	0.1741
depth=14, samples=4096, switch=10 0.7264 0.2546 0.1923 0.1794 0.1760 depth=14, samples=4096, switch=12 0.7309 0.2571 0.1956 0.1830 0.1797 depth=14, samples=16384, switch=8 0.7275 0.2615 0.1987 0.1850 0.1813 depth=14, samples=16384, switch=10 0.7278 0.2691 0.2088 0.1952 0.1920 depth=14, samples=16384, switch=12 0.7349 0.2746 0.2134 0.1997 0.1961 depth=16, samples=1024, switch=12 0.7287 0.2519 0.1887 0.1750 0.1712 depth=16, samples=1024, switch=12 0.7275 0.2490 0.1852 0.1711 0.1674 depth=16, samples=1024, switch=14 0.7311 0.2448 0.1775 0.1632 0.1596 depth=16, samples=4096, switch=10 0.7078 0.2269 0.1704 0.1588 0.1554 depth=16, samples=4096, switch=14 0.7197 0.2319 0.1716 0.1586 0.1553 depth=16, samples=16384, switch=10 0.7083 0.2346 0.1784 <	depth=14, samples=1024, switch=12	0.7423	0.2627	0.1943	0.1790	0.1750
depth=14, samples=4096, switch=12 0.7309 0.2571 0.1956 0.1830 0.1797 depth=14, samples=16384, switch=8 0.7275 0.2615 0.1987 0.1850 0.1813 depth=14, samples=16384, switch=10 0.7278 0.2691 0.2088 0.1952 0.1920 depth=14, samples=16384, switch=12 0.7349 0.2746 0.2134 0.1997 0.1961 depth=16, samples=1024, switch=10 0.7287 0.2519 0.1887 0.1750 0.1712 depth=16, samples=1024, switch=12 0.7275 0.2490 0.1852 0.1711 0.1674 depth=16, samples=1024, switch=14 0.7311 0.2448 0.1775 0.1632 0.1596 depth=16, samples=4096, switch=10 0.7078 0.2269 0.1704 0.1588 0.1554 depth=16, samples=4096, switch=12 0.7124 0.2293 0.1703 0.1579 0.1548 depth=16, samples=16384, switch=10 0.7083 0.2346 0.1784 0.1665 0.1630 depth=16, samples=16384, switch=12 0.7116 0.2360 0.1810	depth=14, samples=4096, switch=8	0.7299	0.2570	0.1921	0.1783	0.1748
depth=14, samples=16384, switch=8 0.7275 0.2615 0.1987 0.1850 0.1813 depth=14, samples=16384, switch=10 0.7278 0.2691 0.2088 0.1952 0.1920 depth=14, samples=16384, switch=12 0.7349 0.2746 0.2134 0.1997 0.1961 depth=16, samples=1024, switch=10 0.7287 0.2519 0.1887 0.1750 0.1712 depth=16, samples=1024, switch=12 0.7275 0.2490 0.1852 0.1711 0.1674 depth=16, samples=1024, switch=14 0.7311 0.2448 0.1775 0.1632 0.1596 depth=16, samples=4096, switch=10 0.7078 0.2269 0.1704 0.1588 0.1554 depth=16, samples=4096, switch=12 0.7124 0.2293 0.1703 0.1579 0.1548 depth=16, samples=16384, switch=10 0.7083 0.2346 0.1784 0.1665 0.1630 depth=16, samples=16384, switch=12 0.7116 0.2360 0.1810 0.1690 0.1656	depth=14, samples=4096, switch=10	0.7264	0.2546	0.1923	0.1794	0.1760
depth=14, samples=16384, switch=10 0.7278 0.2691 0.2088 0.1952 0.1920 depth=14, samples=16384, switch=12 0.7349 0.2746 0.2134 0.1997 0.1961 depth=16, samples=1024, switch=10 0.7287 0.2519 0.1887 0.1750 0.1712 depth=16, samples=1024, switch=12 0.7275 0.2490 0.1852 0.1711 0.1674 depth=16, samples=1024, switch=14 0.7311 0.2448 0.1775 0.1632 0.1596 depth=16, samples=4096, switch=10 0.7078 0.2269 0.1704 0.1588 0.1554 depth=16, samples=4096, switch=12 0.7124 0.2293 0.1703 0.1579 0.1548 depth=16, samples=16384, switch=14 0.7197 0.2319 0.1716 0.1586 0.1553 depth=16, samples=16384, switch=10 0.7083 0.2346 0.1784 0.1665 0.1630 depth=16, samples=16384, switch=12 0.7116 0.2360 0.1810 0.1690 0.1656	depth=14, samples=4096, switch=12	0.7309	0.2571	0.1956	0.1830	0.1797
depth=14, samples=16384, switch=12 0.7349 0.2746 0.2134 0.1997 0.1961 depth=16, samples=1024, switch=10 0.7287 0.2519 0.1887 0.1750 0.1712 depth=16, samples=1024, switch=12 0.7275 0.2490 0.1852 0.1711 0.1674 depth=16, samples=1024, switch=14 0.7311 0.2448 0.1775 0.1632 0.1596 depth=16, samples=4096, switch=10 0.7078 0.2269 0.1704 0.1588 0.1554 depth=16, samples=4096, switch=12 0.7124 0.2293 0.1703 0.1579 0.1548 depth=16, samples=4096, switch=14 0.7197 0.2319 0.1716 0.1586 0.1553 depth=16, samples=16384, switch=10 0.7083 0.2346 0.1784 0.1665 0.1630 depth=16, samples=16384, switch=12 0.7116 0.2360 0.1810 0.1690 0.1656	depth=14, samples=16384, switch=8	0.7275	0.2615	0.1987	0.1850	0.1813
depth=16, samples=1024, switch=10 0.7287 0.2519 0.1887 0.1750 0.1712 depth=16, samples=1024, switch=12 0.7275 0.2490 0.1852 0.1711 0.1674 depth=16, samples=1024, switch=14 0.7311 0.2448 0.1775 0.1632 0.1596 depth=16, samples=4096, switch=10 0.7078 0.2269 0.1704 0.1588 0.1554 depth=16, samples=4096, switch=12 0.7124 0.2293 0.1703 0.1579 0.1548 depth=16, samples=4096, switch=14 0.7197 0.2319 0.1716 0.1586 0.1553 depth=16, samples=16384, switch=10 0.7083 0.2346 0.1784 0.1665 0.1630 depth=16, samples=16384, switch=12 0.7116 0.2360 0.1810 0.1690 0.1656	depth=14, samples=16384, switch=10	0.7278	0.2691	0.2088	0.1952	0.1920
depth=16, samples=1024, switch=12 0.7275 0.2490 0.1852 0.1711 0.1674 depth=16, samples=1024, switch=14 0.7311 0.2448 0.1775 0.1632 0.1596 depth=16, samples=4096, switch=10 0.7078 0.2269 0.1704 0.1588 0.1554 depth=16, samples=4096, switch=12 0.7124 0.2293 0.1703 0.1579 0.1548 depth=16, samples=4096, switch=14 0.7197 0.2319 0.1716 0.1586 0.1553 depth=16, samples=16384, switch=10 0.7083 0.2346 0.1784 0.1665 0.1630 depth=16, samples=16384, switch=12 0.7116 0.2360 0.1810 0.1690 0.1656	depth=14, samples=16384, switch=12	0.7349	0.2746	0.2134	0.1997	0.1961
depth=16, samples=1024, switch=14 0.7311 0.2448 0.1775 0.1632 0.1596 depth=16, samples=4096, switch=10 0.7078 0.2269 0.1704 0.1588 0.1554 depth=16, samples=4096, switch=12 0.7124 0.2293 0.1703 0.1579 0.1548 depth=16, samples=4096, switch=14 0.7197 0.2319 0.1716 0.1586 0.1553 depth=16, samples=16384, switch=10 0.7083 0.2346 0.1784 0.1665 0.1630 depth=16, samples=16384, switch=12 0.7116 0.2360 0.1810 0.1690 0.1656	depth=16, samples=1024, switch=10	0.7287	0.2519	0.1887	0.1750	0.1712
depth=16, samples=4096, switch=10 0.7078 0.2269 0.1704 0.1588 0.1554 depth=16, samples=4096, switch=12 0.7124 0.2293 0.1703 0.1579 0.1548 depth=16, samples=4096, switch=14 0.7197 0.2319 0.1716 0.1586 0.1553 depth=16, samples=16384, switch=10 0.7083 0.2346 0.1784 0.1665 0.1630 depth=16, samples=16384, switch=12 0.7116 0.2360 0.1810 0.1690 0.1656	depth=16, samples=1024, switch=12	0.7275	0.2490	0.1852	0.1711	0.1674
depth=16, samples=4096, switch=12 0.7124 0.2293 0.1703 0.1579 0.1548 depth=16, samples=4096, switch=14 0.7197 0.2319 0.1716 0.1586 0.1553 depth=16, samples=16384, switch=10 0.7083 0.2346 0.1784 0.1665 0.1630 depth=16, samples=16384, switch=12 0.7116 0.2360 0.1810 0.1690 0.1656	depth=16, samples=1024, switch=14	0.7311	0.2448	0.1775	0.1632	0.1596
depth=16, samples=4096, switch=14 0.7197 0.2319 0.1716 0.1586 0.1553 depth=16, samples=16384, switch=10 0.7083 0.2346 0.1784 0.1665 0.1630 depth=16, samples=16384, switch=12 0.7116 0.2360 0.1810 0.1690 0.1656	depth=16, samples=4096, switch=10	0.7078	0.2269	0.1704	0.1588	0.1554
depth=16, samples=16384, switch=10 0.7083 0.2346 0.1784 0.1665 0.1630 depth=16, samples=16384, switch=12 0.7116 0.2360 0.1810 0.1690 0.1656	depth=16, samples=4096, switch=12	0.7124	0.2293	0.1703	0.1579	0.1548
depth=16, samples=16384, switch=12 0.7116 0.2360 0.1810 0.1690 0.1656	depth=16, samples=4096, switch=14	0.7197	0.2319	0.1716	0.1586	0.1553
	depth=16, samples=16384, switch=10	0.7083	0.2346	0.1784	0.1665	0.1630
depth=16, samples=16384, switch=14 0.7147 0.2342 0.1768 0.1644 0.1611	depth=16, samples=16384, switch=12	0.7116	0.2360	0.1810	0.1690	0.1656
	depth=16, samples=16384, switch=14	0.7147	0.2342	0.1768	0.1644	0.1611

Table 6: **Hyper-Parameter Tuning for HyperDepth** [2]. We train a random forest with four trees on a single row of the synthetic dataset. *depth* denotes the maximal tree depth, *samples* is the maximal number of training instances sampled to optimize a given split node, and *switch* is the tree depth where we switch from integer accuracy to sub-pixel accuracy.

5. Additional Results

5.1. Rendered Data

In this section we show additional qualitative results on our synthetic dataset and the dataset provided by [1]. Fig. 4 depicts additional qualitative results as depth maps on our synthetic dataset for our method, block matching, FastMRF [1], and HyperDepth [2]. We also show results as 3D point-clouds from Fig. 5 to Fig. 7. For each method we show two point clouds from different perspectives. Odd rows show the point cloud from the estimated depth map, with green indicating accurate predictions, yellow are points with a distance of 1cm distance to the closest 3D ground-truth point, and red points have a distance > 2cm to the nearest 3D ground-truth point. Even rows depict the ground-truth point cloud with the same color coding, but indicating the distance to the closest estimated 3D point. Hence, odd rows show the accuracy of a given method, whereas even rows depict their completeness. Note that we don't apply post-processing to HyperDepth on our synthetic data, as the evaluation metrics – percentage of outliers remain the same regardless of the post-processing.

5.2. Real Data

Fig. 8 shows additional depth map results on the dataset provided by [1]. We compare our method to the same set of baselines as in the previous experiment. In addition we show results as 3D point-clouds in Fig. 9 for the model *Angel*, in Fig. 10 for the model *Arch*, and in Fig. 11 for the model *Gargoyle*. For each method we show two point clouds from different perspectives. Odd rows show the point cloud from the estimated depth map, with green indicating accurate predictions, yellow are points with a distance of 5mm distance to the closest 3D ground-truth point, and red points have a distance

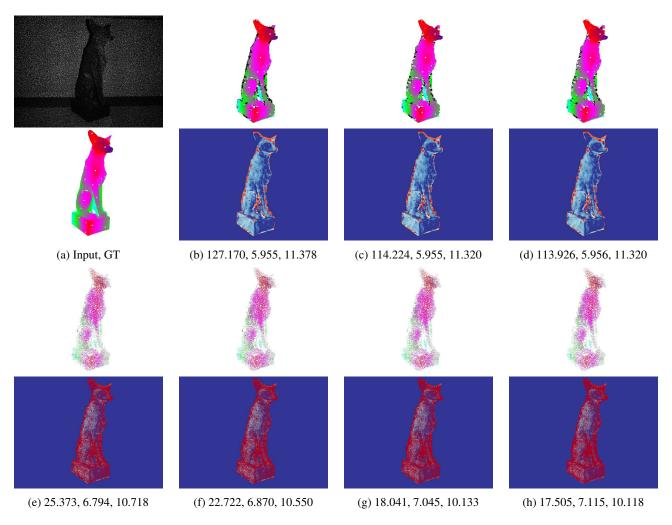


Figure 3: Influence of HyperDepth Post-Processing. (a) Input IR image and projected ground-truth model. (b) No post-processing, raw random forest output. (c) Mask out disparity values $\notin [0, d_{\max}]$. (d) Additionally mask out disparity values with likelihood from forest < 0.1. (e) Additionally mask out disparity values, where best and second best predicted disparity difference is > 10pixels. (f) Additionally mask out disparity values, where best and second best predicted disparity difference is > 5pixels. (g) Additionally mask out disparity values, where best and second best predicted disparity difference is > 2pixels. (h) Additionally mask out disparity values, where best and second best predicted disparity difference is > 1pixels. The numbers in the sub-caption are accuracy, completeness and harmonic mean of those two numbers in mm.

> 1cm to the nearest 3D ground-truth point. Even rows depict the ground-truth point cloud with the same color coding, but indicating the distance to the closest estimated 3D point. Hence, odd rows show the accuracy of a given method, whereas even rows depict their completeness.

5.3. Real Data in Complex Real-World Scenarios

In addition to the dataset provided by [1], we further trained and evaluated our network in more complex real-world scenarios with IR images collected by a Microsoft Kinect v1 (3, 191 for training and 623 for testing). Fig. 12 shows qualitative 3D results on the test set with a human in motion and an indoor scene respectively, demonstrating that our method generalizes well to complex real-world scenarios.

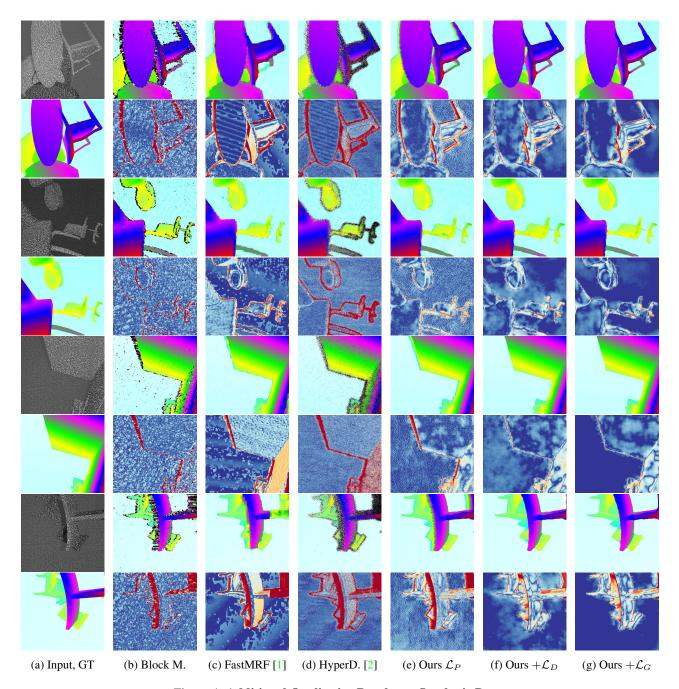


Figure 4: Additional Qualitative Results on Synthetic Data.




Figure 5: Additional Qualitative 3D Results on Synthetic Data. Event rows depict accuracy results: 3D point-cloud from estimated depthmap. The color indicates the distance to the closest 3D point of the ground-truth model, from dark green = 0cm, over yellow = 1cm, to red $\geq 2cm$. Odd rows show the completeness: 3D point-cloud of the ground-truth with the same color coding indicating the distance to the closest estimated 3D point.




Figure 6: Additional Qualitative 3D Results on Synthetic Data. Event rows depict accuracy results: 3D point-cloud from estimated depthmap. The color indicates the distance to the closest 3D point of the ground-truth model, from dark green = 0cm, over yellow = 1cm, to red $\geq 2cm$. Odd rows show the completeness: 3D point-cloud of the ground-truth with the same color coding indicating the distance to the closest estimated 3D point.




Figure 7: Additional Qualitative 3D Results on Synthetic Data. Event rows depict accuracy results: 3D point-cloud from estimated depthmap. The color indicates the distance to the closest 3D point of the ground-truth model, from dark green = 0cm, over yellow = 1cm, to red $\geq 2cm$. Odd rows show the completeness: 3D point-cloud of the ground-truth with the same color coding indicating the distance to the closest estimated 3D point.




Figure 8: Additional Qualitative Results on Real Data.




Figure 9: Additional Qualitative 3D Results on Real Data. Angel. Event rows depict accuracy results: 3D point-cloud from estimated depthmap. The color indicates the distance to the closest 3D point of the ground-truth model, from dark green = 0mm, over yellow = 5mm, to red $\geq 1cm$. Odd rows show the completeness: 3D point-cloud of the ground-truth with the same color coding indicating the distance to the closest estimated 3D point.




Figure 10: Additional Qualitative 3D Results on Real Data. Arch. Event rows depict accuracy results: 3D point-cloud from estimated depthmap. The color indicates the distance to the closest 3D point of the ground-truth model, from dark green = 0mm, over yellow = 5mm, to red $\geq 1cm$. Odd rows show the completeness: 3D point-cloud of the ground-truth with the same color coding indicating the distance to the closest estimated 3D point. Arch.

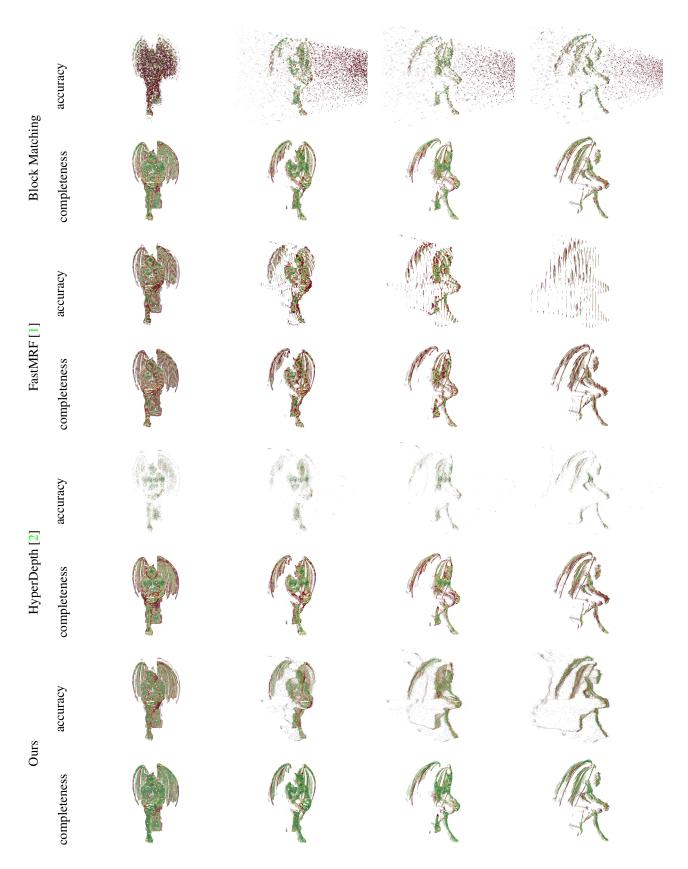
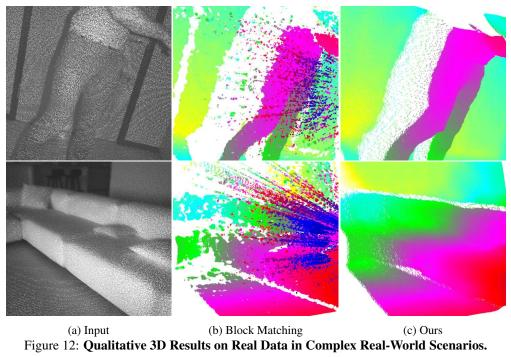


Figure 11: Additional Qualitative 3D Results on Real Data. Gargoyle. Event rows depict accuracy results: 3D point-cloud from estimated depthmap. The color indicates the distance to the closest 3D point of the ground-truth model, from dark green = 0mm, over yellow = 5mm, to red $\geq 1cm$. Odd rows show the completeness: 3D point-cloud of the ground-truth with the same color coding indicating the distance to the closest estimated 3D point.



References

- [1] Q. Chen and V. Koltun. Fast MRF optimization with application to depth reconstruction. In *Proc. IEEE Conf. on Computer Vision and Pattern Recognition (CVPR)*, 2014.
- [2] S. R. Fanello, C. Rhemann, V. Tankovich, A. Kowdle, S. Orts-Escolano, D. Kim, and S. Izadi. Hyperdepth: Learning depth from structured light without matching. In *Proc. IEEE Conf. on Computer Vision and Pattern Recognition (CVPR)*, 2016.
- [3] S. Ioffe and C. Szegedy. Batch normalization: Accelerating deep network training by reducing internal covariate shift. In *Proc. of the International Conf. on Machine learning (ICML)*, 2015.
- [4] R. Liu, J. Lehman, P. Molino, F. P. Such, E. Frank, A. Sergeev, and J. Yosinski. An intriguing failing of convolutional neural networks and the coordconv solution. *arXiv preprint arXiv:1807.03247*, 2018.
- [5] N. Mayer, E. Ilg, P. Haeusser, P. Fischer, D. Cremers, A. Dosovitskiy, and T. Brox. A large dataset to train convolutional networks for disparity, optical flow, and scene flow estimation. In *Proc. IEEE Conf. on Computer Vision and Pattern Recognition (CVPR)*, 2016.