

A Generative Adversarial Approach for Zero-Shot Learning from Noisy Texts

Yizhe Zhu¹, Mohamed Elhoseiny², Bingchen Liu¹, Xi Peng¹ and Ahmed Elgammal¹ yizhe.zhu@rutgers.edu, elhoseiny@fb.com, {bingchen.liu, xipeng.cs}@rutgers.edu, elgammal@cs.rutgers.edu

¹Rutgers University, Department of Computer Science, ² Facebook AI Research

Abstract

Most existing zero-shot learning methods consider the problem as a visual semantic embedding one. Given the demonstrated capability of Generative Adversarial Networks(GANs) to generate images, we instead leverage GANs to imagine unseen categories from text descriptions and hence recognize novel classes with no examples being seen. Specifically, we propose a simple yet effective generative model that takes as input noisy text descriptions about an unseen class (e.g. Wikipedia articles) and generates synthesized visual features for this class. With added pseudo data, zero-shot learning is naturally converted to a traditional classification problem. Additionally, to preserve the inter-class discrimination of the generated features, a visual pivot regularization is proposed as an explicit supervision. Unlike previous methods using complex engineered regularizers, our approach can suppress the noise well without additional regularization. Empirically, we show that our method consistently outperforms the state of the art on the largest available benchmarks on Text-based Zero-shot Learning.

1. Introduction

In the conventional object classification tasks, samples of all classes are available for training a model. However, objects in the real world have a long-tailed distribution. In spite that images of common concepts can be readily found, there remains a tremendous number of concepts with insufficient and sparse visual data, thus making the conventional object classification methods infeasible. Targeting on tackling such an unseen object recognition problem, zero-shot learning has been widely researched recently.

The underlying secret ensuring the success of zero-shot learning is to find an intermediate semantic representation (e.g. attributes or textual features) to transfer the knowledge learned from seen classes to unseen ones [10]. The majority of state-of-the-art approaches [2, 3, 36, 51, 41, 11, 42] consider zero-shot learning as a visual-semantic embedding

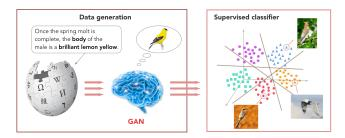


Figure 1: Illustration of our proposed approach. We leverages GANs to visually imagine the objects given noisy Wikipedia articles. With hallucinated features, a supervised classifier is trained to predict image's label.

problem. The paradigm can be generalized as training mapping functions that project visual features and/or semantic features to a common embedding space. The class label of an unseen instance is predicted by ranking the similarity scores between semantic features of all unseen classes and the visual feature of the instance in embedding space. Such a strategy conducts a one-to-one projection from semantic space to visual space. However, textual descriptions for categories and objects are inherently mapped to a variety of points in the image space. For example, "a blue bird with white head" can be the description of all birds with a blue body and a white head. This motivates us to study how adversarial training learns a one-to-many mapping with adding stochasticity. In this paper, we propose a generative adversarial approach for zero-shot learning that outperforms the state of the art by 6.5% and 5.3% on Caltech UCSD Birds-2011(CUB) [44] and North America Birds(NAB) [43] datasets respectively.

In this paper, we adopt a novel strategy that casts zeroshot learning as an imagination problem as shown in Fig. 1. We focus on investigating how to hallucinate competent data instances that provide the intra-class diversity while keeping inter-class discrimination for unseen novel classes. Once this pseudo data is generated, a supervised classifier is directly trained to predict the labels of unseen images.

Recent years witness the success of generative adversarial networks (GANs) [14] to generate high compelling im-

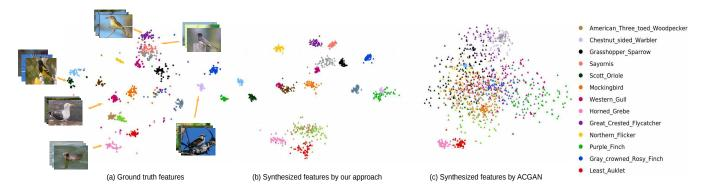


Figure 2: t-SNE visualization of features from randomly selected unseen classes. The color indicates different class labels. Groundtruth features are marked as circles and synthesized ones as triangles. Our proposed method provides the intra-class diversity while preserving inter-class discrimination.

ages. Our approach leverages GANs as a powerful computational model to imagine how unseen objects look like purely based on textual descriptions. Specifically, we first extract the semantic representation for each class from the Wikipedia articles. The proposed conditional generative model then takes as input the semantic representations of classes and hallucinates the pseudo visual features for corresponding classes. Unlike previous methods [16, 24], our approach does not need any prior assumption of feature distribution and can imagine an arbitrary amount of plausible features indefinitely. The idea is conceptually simple and intuitive, yet the proper design is critical.

Unlike attributes consisting of the discriminative properties shared among categories, Wikipedia articles are rather noisy as most words are irrelevant to visually recognizing the objects. Realizing that noise suppression is critical in this scenario, previous methods [10, 32, 36, 42] usually involve complex designs of regularizers, such as $L_{2,1}$ norm in [32, 10] and autoencoder in [42]. In this work, we simply pass textual features through additional fully connected (FC) layer before feeding it into the generator. We argue that this simple modification achieves the comparable performance of noise suppression and increases the ZSL performance of our method by $\sim 3\%(40.85\% \text{vs}.43.74\%)$ on CUB dataset.

Besides, the sparsity of training data(~ 60 samples per class in CUB) makes GANs alone hardly simulate well the conditional distribution of the high dimensional feature ($\sim 3500D$). As shown in Fig. 2.c, the generated features disperse enormously and destroy the cluster structure in real features, thus hardly preserving enough discriminative information across classes to perform unseen image classification. To remedy this limitation, we proposed a visual pivot regularizer to provide an explicit guide for the generator to synthesize features in a proper range, thus preserving enough inter-class discrimination. Empirically, it aligns well the generated features as shown in Fig. 2.b, and boosts the ZSL performance of our method from 22.83% to

43.74% on CUB.

Succinctly, our contributions are three-fold:

- 1) We propose a generative adversarial approach for ZSL (GAZSL) that convert ZSL to a conventional classification problem, by synthesizing the missing features for unseen classes purely based on the noisy Wikipedia articles.
- 2) We present two technical contributions: additional FC layer to suppress noise, and visual pivot regularizer to provide a complementary cue for GAN to simulate the visual distribution with greater inter-class discrimination.
- **3**) We apply the proposed GAZSL to multiple tasks, such as zero-shot recognition, generalized zero-shot learning, and zero-shot retrieval, and it consistently outperforms state-of-the-art methods on several benchmarks.

2. Related Work

Zero-Shot Learning Strategy As one of the pioneering works, Lampert et al. [20] proposed a Direct Attribute Prediction (DAP) model that assumed independence of attributes and estimated the posterior of the test class by combining the attribute prediction probabilities. Without the independence assumption, Akata et al. [2] proposed an Attribute Label Embedding(ALE) approach that considers attributes as the semantic embedding of classes and thus tackles ZSL as a visual semantic embedding problem. Consequently, the majority of state-of-the-art methods converges to embedding-based methods. The core of such approaches is to (a) learn a mapping function from the visual feature space to the semantic space [41, 11, 12], or conversely [51, 39], (b) or jointly learn the embedding function between the visual and semantic space through a latent space [46, 22, 3, 36, 1].

Apart from the aforementioned methods, a new strategy converted the zero-shot recognition to a conventional supervised classification problem by generating pseudo samples for unseen classes [16, 24, 17]. Guo *et al.* [24] assumed a Gaussian distribution prior for visual features of each class

and estimated the distribution of unseen class as a linear combination of those of seen classes. Long *et al.* [24] retained one-to-one mapping strategy and synthesized visual data via mapping attributes of classes or instances to the visual space. The number of synthesized data is rigidly restrained by the size of the dataset. Guo *et al.* [17] drew pseudo images directly from seen classes that inevitably introduces noise and bias. In contrast, our approach does not need any prior assumption of data distribution and can generate an arbitrary amount of pseudo data.

Semantic representations Zero-shot learning tasks require leveraging side information as semantic representations of classes. Human specified attributes are popularly utilized as the semantic representation [20, 21, 2, 11, 51, 46, 22, 3, 36, 1]. Despite the merit of attributes that provide a lessnoisy and discriminative description of classes, the significant drawback is that attributes require being manually defined and collected, and field experts are often needed for such annotation, especially in fine-grained datasets [44, 43].

Many researchers seek handier yet effective semantic representations based on class taxonomies [19, 35] or text descriptions [9, 10, 32, 33, 22]. Compared with class taxonomies, text descriptions(e.g., Wikipedia articles) are more expressive and distinguishable. However, Wikipedia articles are rather noisy with superfluous information irrelevant to visual images. In this scenario, TF-IDF features [38] are commonly used for textual representation [9, 32, 10] due to its superior performance. Elhoseiny et al. [9] proposed an approach to that combines domain transfer and regression to predict visual classifiers from a TF-IDF textual representation. Qiao et al. [32] suppressed the noise in the text descriptions by encouraging group sparsity on the connections to the textual terms. More recently, Elhoseiny et al. [10] proposed a learning framework that is able to connect text terms to its relevant parts of objects and suppress connections to non-visual text terms without any part-text annotations. Our method also leverages TF-IDF features while comparably suppressing the non-visual information without complicated regularizations.

3. Background

In this section, we briefly describe several previous works that our method is built upon.

3.1. Generative Adversarial Models

Generative adversarial networks(GANs) [14] have shown promising performance on generating realistic images [47, 52, 53, 45, 30]. They consist of a generator G and a discriminator D that contest against each other: the discriminator tries to distinguish the synthetic data from the real data while the generator tries to fool the discriminator. Much work has been [54, 26, 23, 4, 15] proposed to improve GANs by stabilizing training behavior and elimi-

nating mode collapse, via using alternative objective losses. WGAN [4] leveraged the Wasserstein distance between two distributions as the objectives, and demonstrated its capability of extinguishing mode collapse. They apply weight clipping on the discriminator to satisfy the Lipschitz constraint. The following work [15] used additional gradient penalty to replace weight clipping to get rid of the pathological behavior in [4].

To involve more side information to guide training procedure, conditional GANs were proposed to condition the generator and discriminator on some extra information, such as class labels [27], texts [34, 50] or even images [18, 29, 48]. Auxiliary Classifier GAN [28] further stabilized training by adding an extra category recognition branch to the discriminator. The proposed approach employed AC-GAN as the basic structure while adopting the Weseertain distance with gradient penelty [15] for objectives.

3.2. Visual Part Detector/Encoder Network

Instead of CNN-representation of the whole image, Visual Part Detector/Encoder network (VPDE-net) [49] leverages the features of several semantic parts of objects for object recognition. The visual part detector has demonstrated a superior performance on visual semantic part detection. The visual part encoding proceeds by feed-forwarding the images through the conventional network (VGG as backbone) and extracting the visual features from parts detected from Visual Part Detector via ROI pooling. The encoding features of each visual part are concatenated as the visual representation of images. Our approach employs the VPDE-net as our feature extractor of images.

4. Methodology

We start by introducing some notations and the problem definition. The semantic representations of seen classes and unseen classes z_i^s and z_i^u are defined in the semantic space \mathcal{Z} . Assume N^s labeled instances of seen classes $D^s = \{(x_i^s, z_i^s, y_i^s)\}_{i=1}^{N^s}$ are given as training data, where $x_i^s \in \mathcal{X}$ denotes the visual feature, y_i^s is the corresponding class label. Given the visual feature x_i^u of a new instance and a set of semantic representation of unseen classes $\{z_i^u\}_{i=1}^{N^u}$, the goal of zero-shot learning is to predict the class label y^u . Note that the seen class set \mathcal{S} and the unseen class set \mathcal{U} are disjointed, $\mathcal{S} \cap \mathcal{U} = \emptyset$. We denote the generator as $G: \mathbb{R}^Z \times \mathbb{R}^T \to \mathbb{R}^X$, the discriminator as $D: \mathbb{R}^X \to \{0,1\} \times \mathbb{L}_{cls}$, where \mathbb{L}_{cls} is the set of class labels. θ and w are the parameters of the generator and the discriminator, respectively.

The core of our approach is the design of a generative model to hallucinate the qualified visual features for unseen classes that further facilitate the zero-shot learning. Fig. 3 shows an overview of our generative adversarial model. Our approach adopts the basic framework of GANs for data gen-

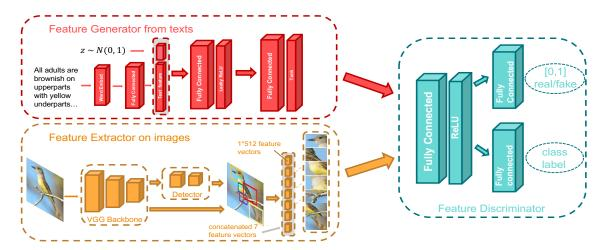


Figure 3: Model overview. Our approach first extracts deep visual features from VPDE-net (the orange part). The extracted visual features are used as the real samples for GAN. In the generator (the red part), noisy texts are embedded to semantic feature vectors of classes, then passed though a FC layer to suppress noise and reduce the dimensionality. The generator takes as input the compressed textual feature concatenated with random vector z and produces the synthesized visual feature. The discriminator(the cyan part) is designed to distinguish the real or fake features and categorizes features to correct classes.

eration. Fed with the semantic representation from the raw textual description of a class, the generator of our approach simulates the conditional distribution of visual features for the corresponding class. We employ VPDE-net to extract features of images, which serve as real samples. The discriminator is designed to distinguish real or fake features drawn from the dataset and the generator, and identify the object categories as well. See Sec 4.1. Additionally, to increase the distinction of synthetic feature cross the classes, visual pivot regularization is designed as an explicit cue for the generator to simulate the conditional distribution of features. See Sec 4.1.2. Once the pseudo features are available for each unseen class, we naturally convert zero-shot learning to a supervised classification problem. See Sec 4.2.

4.1. Data Generation

4.1.1 Model Achitecture

Our model mainly consists of three components: Generator G to produce synthetic features; Feature extractor E to provide the real image features; Discriminator D to distinguish fake features from real ones.

Generator G: we first embed the noisy text description using text encoder ϕ . The text embedding $\phi(T_c)$ of class c is first passed through a fully connected (FC) layer to reduce the dimensionality. We will show that this additional FC layer has a critical contribution to noise suppression. The compressed text embedding is concatenated to a random vector $z \in \mathbb{R}^Z$ sampled from Gaussian distribution $\mathcal{N}(0,1)$. The following inference proceeds by feeding it forward through two FC layers associated with two activators - Leaky Rectified Linear Unit (Leaky ReLU) and Tanh, respectively. The plausible image feature \tilde{x} is gener-

ated via $\tilde{x}_c \leftarrow G_{\theta}(T_c, z)$. Feature generation corresponds to the feed-forward inference in the generator G conditioned on the text description of class c. The loss of generator is defined as:

$$L_G = -\mathbb{E}_{z \sim p_z} [D_w(G_\theta(T, z))] + L_{cls}(G_\theta(T, z)), \quad (1)$$

where the first term is Wasserstein loss [4] and the second term is the additional classification loss corresponding to class labels.

Discriminator D: D takes as input the real image features from E or synthesized features from G, and forward them through a FC layer with ReLU. Following this, two branches of the network are designed: (i) one FC layer for a binary classifier to distinguish if the input features are real or fake. (ii) another FC for n-ways classifier to categorize the input samples to correct classes. The loss for the discriminator is defined as:

$$L_{D} = \mathbb{E}_{z \sim p_{z}} [D_{w}(G_{\theta}(T, z))] - \mathbb{E}_{x \sim p_{data}} [D_{w}(x)] + \lambda L_{GP} + \frac{1}{2} (L_{cls}(G_{\theta}(T, z)) + L_{cls}(x)),$$
(2)

where the first two terms approximate Wasserstein distance of the distribution of real features and fake features, the third term is the gradient penalty to enforce the Lipschitz constraint: $L_{GP} = \lambda(||\nabla_{\hat{x}} D_w(\hat{x})||_2 - 1)^2$ with \hat{x} being the linear interpolation of the real feature x and the fake feature \tilde{x} . We refer readers to [15] for more details. The last two terms are classification losses of real and synthesized features corresponding to category labels.

Feature Extractor *E*: Following the small part proposal method proposed in [49], we adopt fast-RCNN framework [13] with VGG16 architecture [40] as the backbone

to detect seven semantic parts of birds. We feed forward the input image through VGG16 convolutional layers. The region proposals by [49] are passed through ROI pooling layer and fed into an n-way classifier (n is the number of semantic parts plus background) and a bounding box regressor. The proposed region of part p with the highest confidence is considered as detected semantic part p. If the highest confidence is below a threshold, the part is treated as missing. The detected part regions are then fed to Visual Encoder subnetwork, where they pass through ROI pooling layer and are encoded to 512D feature vectors by the following FC layer. We concatenate the feature vectors of each visual part as the visual representation of images.

4.1.2 Visual Pivot Regularization

Although the basic architecture provides a way to generating samples with the similar distribution of real visual features, it is still hard to achieve superior simulation. The potential reason is the sparsity of training samples (~ 60 images per class in CUB) which makes it hard to learn the distribution of high dimensional of visual feature ($\sim 3500D$). We observe the visual features of seen classes have a higher intra-class similarity and relatively lower inter-class similarity. See Fig. 2.a. The distribution of visual features clearly preserves the cluster-structure in \mathcal{X} space with less overlap. Motivated by this observation, we want the generated features of each class to be distributed around if not inside the corresponding cluster. To achieve it, we designed a visual pivot regularization (VP) to encourage the generator to generate features of each class that statistically match real features of that class.

The visual pivot of each class is defined as the centroid of the cluster of visual features in \mathcal{X} space. It can be either the mean calculated by averaging real visual features or the mode computed via the Mean-shift technique [7]. In practice, we find there is no difference in the performance of our approach. For simplicity, we adopt the former way, and the visual pivot corresponds to the first order moment of visual features. To be more specific, we regularize the mean of generated features of each class to be the mean of real feature distribution. The regularizer is formulated as:

$$L_e = \frac{1}{C} \sum_{c=1}^{C} || \mathbb{E}_{\tilde{x}_c \sim p_g^c} [\tilde{x}_c] - \mathbb{E}_{x_c \sim p_{data}^c} [x_c] ||^2, \quad (3)$$

where C is the number of seen classes, x_c is the visual feature of class c, and \tilde{x}_c is the generated feature of class c, p_g^c and p_{data}^c are conditional distributions of synthetic and real features respectively. Since we have no access to the real distribution, in practice, we instead use the empirical expectation $\mathbb{E}_{x_c \sim p_g^c}[\hat{x}_c] = \frac{1}{N_c} \sum_{i=1}^{N_c} x_c^i$, where N_c is the number of samples of class c in the dataset. Similarly, the expectation of synthesized features is approxi-

Algorithm 1 Training procedure of our approach. We use default values of $n_d = 5$, $\alpha = 0.001$, $\beta_1 = 0.5$, $\beta_2 = 0.9$

```
    Input: the maximal loops N<sub>step</sub>, the batch size m, the iteration number of discriminator in a loop n<sub>d</sub>, the balancing parameter λ<sub>p</sub>, the visual pivots {x̄<sub>c</sub>}<sup>C</sup><sub>c=1</sub>, Adam hyperparameters α, β<sub>1</sub>, β<sub>2</sub>.
    for iter = 1, ..., N<sub>step</sub> do
    for t = 1, ..., n<sub>d</sub> do
    Sample a minibatch of images x, matching texts
```

4: Sample a minibatch of images x, matching text T, random noise z
 5: x̃ ← G_θ(T, z)
 6: Compute the discriminator loss L_D using Eq. 2

7: $w \leftarrow \operatorname{Adam}(\nabla_w L_D, w, \alpha, \beta_1, \beta_2)$ 8: **end for**

9: Initialize each set in $\{Set_c\}_{c=1}^C$ to \varnothing

10: Sample a minibatch of class labels c, matching texts T_c , random noise z

 $\begin{array}{ll} \text{11:} & \tilde{x} \leftarrow G_{\theta}(T_c,z) \\ \text{12:} & \text{Compute the generator loss } L_G \text{ using Eq. 1} \\ \text{13:} & \text{Add } \tilde{x} \text{ to the corresponding sets of } \{Set_c\}_{c=1}^C \\ \text{14:} & \textbf{for } c=1, \dots, C \textbf{ do} \\ \text{15:} & L_{reg}^{(c)} = ||mean(Set_c) - \bar{x}_c||_2 \\ \text{16:} & \textbf{end for} \\ \text{17:} & \theta \leftarrow \text{Adam}(\bigtriangledown_{\theta}[L_G + \lambda_p \frac{1}{C} \sum_{C}^{i=1} L_{reg}^{(c)}], \theta, \alpha, \beta_1, \beta_2) \\ \end{array}$

mated by averaging the synthesized visual features for class c, $\mathbb{E}_{x_c \sim p_g^c}[\tilde{x}_c] = \frac{1}{N_c^s} \sum_{i=1}^{N_c^s} G_\theta(T_c, z_i)$, where N_c^s is the number of synthesized features for class c. A technique related to our VP regularizer is feature matching proposed in [37], which aims to match statistics in the discriminator's intermediate activations w.r.t. the data distribution. Note that zero-shot learning is a recognition problem that favors features preserving large intra-class distinction. Compared with feature matching, matching the statistics of the data distribution can explicitly make the generator produce more distinctive features across classes.

4.1.3 Training Procedure

To train our model, we view visual-semantic feature pairs as joint observation. Visual features are either extracted from a feature extractor or synthesized by a generator. We train the discriminator to judge features as real or fake and predict the class labels of images, as well as optimize the generator to fool the discriminator. Algorithm 1 summarizes the training procedure. In each iteration, the discriminator is optimized for n_d steps (lines 3-7), and the generator is optimized for 1 step (lines 9-17). To compute VP loss, we create N_c empty sets and add each synthetic feature \tilde{x} to the corresponding set w.r.t the class label (line 13). The loss of each class is Euclidean distance between the mean

of synthesized features and visual pivots (line 15).

4.2. Zero-Shot Recognition

With the well-trained generative model, the visual features of unseen classes can be easily synthesized by the generator with the corresponding semantic representation.

$$x_u = G_\theta(T_u, z) \tag{4}$$

It is worth mentioning that we can generate an arbitrary number of visual features since z can be sampled indefinitely. With synthesized data of unseen classes, the zero-shot recognition becomes a conventional classification problem. In practice, any supervised classification methods can be employed. In this paper, we simply use nearest neighbor prediction to demonstrate the ability of our generator.

5. Experiments

5.1. Experiment Setting

Datasets: We evaluated our method with state-of-theart approaches on two benchmark datasets: UCSD Birds-2011 (CUB) [44] and North America Birds (NAB) [43]. Both are datasets of birds for fine-grained classification. The CUB dataset contains 200 categories of bird species with a total of 11,788 images, and NAB is a larger dataset of birds with 1011 classes and 48,562 images. Elhoseiny et al. [10] extended both datasets by adding the Wikipedia article of each class, and they also reorganized NAB to 404 classes by merging subtle division of classes, such as "American Kestrel (Female, immature)" and "American Kestrel (Adult male)". In [10], two different split settings were proposed for both datasets, named Super-Category-Shared and Super-Category-Exclusive splittings, in term of how close the seen classes are related to the unseen ones. For brevity, we denote them as SCS-split and SCE-split. In the scenario of SCS-split, for each unseen class, there exists one or more seen classes that belong to the same parent category. For instance, both "Cooper's Hawk" in the training set and "Harris's Hawk" in the testing set are under the parent category "Hawks". Note that the conventional ZSL setting is SCS-split used in [1, 32, 36, 3]. On the contrary, in SCS-split, the parent categories of unseen classes are exclusive to those of the seen classes. Intuitively, SCE-split is much harder than SCS-split as the relevance between seen and unseen classes is minimized. We follow both split settings to evaluate the capability of our approach. Textual Representation: We use the raw Wikipedia articles collected by [10] for both benchmark datasets. Text articles are first tokenized into words, the stop words are removed, and porter stemmor [31] is applied to reduce inflected words to their word stem. Then, Term Frequency-Inverse Document Frequency(TF-IDF) feature vector [38]

is extracted. The dimensionalities of TF-IDF features for CUB and NAB are 7551 and 13217.

Visual Features: We extract the visual features from the activations of the part-based FC layer of VPDE-net. All input images are resized to 224×224 and fed into the VPDE-net. There are seven semantic parts in CUB dataset: "head", "back", "belly", "breast", "leg", "wing", "tail". NAB dataset contains the same semantic parts except for "leg". For each part, a 512-dimensional feature vector is extracted. Concatenating those part-based features in order, we obtain the visual representation of the image. The dimensionalities of visual features for CUB and NAB are 3583 and 3072 respectively.

The implementation details of our model and the parameter settings can be found in the supplementary material.

5.2. Zero-Shot Recognition

Competing Methods: The performance of our method is compared to seven state-of-the-art algorithms: ZSLPP [10], MCZSL [1], ZSLNS [32], ESZSL [36], SJE [3], WAC [9], SynC [5]. The source code of ZSLPP, ESZSL, and ZSLNS are available online, and we get the code of WAC [9] from its author. For MCZSL and SJE, since their source codes are not available, we directly copy the highest scores for non-attribute settings reported in [1, 3].

We conduct the experiments on both SCS and SCE splits on two benchmark datasets to show the performance of our approach. Note that some of the compared methods are attribute-based methods but applicable in our setting by replacing the attribute vectors with textual features. Among these methods MCZSL and ZSLPP leverage the semantic parts of birds for visual representations of images. MCZSL directly uses part annotations as strong supervision to extract CNN representation of each semantic part in the test phase. Unlike MCZSL, our approach and ZSLPP are merely based on the detected semantic parts during both training and testing. The performance of the final zero-shot classification is expected to degrade due to less accurate detection of semantic parts compared to manual annotation in MCZSL. Table 1 shows the performance comparisons on CUB and NAB datasets. Generally, our method consistently outperforms the state-of-the-art methods. On the conventional split setting (SCS), our approach outperforms the runner-up (ZSLPP) by a considerable gap: 6.5% and 5.3%on CUB dataset and NAB dataset, respectively. Note that ZSL on SCE-split remains rather challenging. The fact that there is less relevant information between the training and testing set makes it hard to transfer knowledge from seen classes to unseen classes. Although our method just improves the performance by less than 1%, we will show the great improvement on the general merit of ZSL in Sec 5.3

	CUB		NAB	
methods	SCS	SCE	SCS	SCE
MCZSL [1]	34.7	_	_	_
WAC-Linear [9]	27.0	5.0	_	_
WAC-Kernel [8]	33.5	7.7	11.4	6.0
ESZSL [36]	28.5	7.4	24.3	6.3
SJE [3]	29.9	_	_	_
ZSLNS [32]	29.1	7.3	24.5	6.8
$SynC_{fast}$ [5]	28.0	8.6	18.4	3.8
$SynC_{OVO}$ [5]	12.5	5.9	_	_
ZSLPP [10]	37.2	9.7	30.3	8.1
GAZSL	43.7	10.3	35.6	8.6

Table 1: Top-1 accuracy (%) on **CUB** and **NAB** datasets with two split settings.

5.2.1 Ablation Study

We now do the ablation study of the effect of the visual pivot regularization(VP) and the GAN. We trained two variants of our model by only keeping the VP or GAN, denoted as VP-only and GAN-only, respectively. Specifically, in the case of only using VP, our model discards the discriminator and thus is reduced to a visual semantic embedding method with VP loss. The generator essentially becomes a mapping function that projects the semantic feature of classes to the visual feature space. It is worth mentioning that compared to previous linear embedding methods [9, 36, 32, 10] that usually have one or two projection matrices, our generator has a deeper architecture with three projection matrices if we can roughly treat FC layers as project matrices. Additionally, our generator also differs in adding nonlinearity by using Leaky-ReLU and Tanh as the activation function as shown in Fig. 3.

Table 2 shows the performance of each setting. Without the visual pivot regularization, the performance drops drastically by 20.91% (22.83%vs.43.74%) on CUB and 11.36% (24.22%vs.35.58%) on NAB, highlighting the importance of the designed VP regularizer to provide a proper explicit supervision to GAN. Interestingly, we observe that only using VP regularizer as the objective of the generator achieves the accuracy of 28.52% on CUB and 25.75% on NAB, which are even higher than that of GAN-only model. This observation naturally introduces another perspective of our approach. We can regard our approach as a visual semantic embedding one with the GAN as a constraint. We argue that generative adversarial model and the visual pivot regularization are critically complementary to each other. GAN makes it possible to get rid of the one-to-one mapping existing in previous embedding methods by generating diverse embeddings on descriptions. On the other hand, VP regularization attempts to restrict such imaginary samples of the generator within the proper range, thus keeping the discrimination of generated features across the classes. The importance of both components is verified by the superior performance of our complete approach compared to two variants.

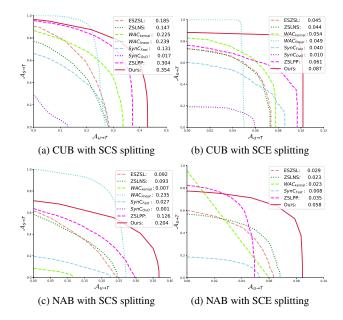


Figure 4: Seen-Unseen accuracy Curve on two benchmarks datasets with two split settings

	CU	JB	NAB		
methods	w/ FC	w/o FC	w/ FC	w/o FC	
GAN-only VP-only GAZSL	22.83 28.52 43.74	21.83 26.76 40.85	24.22 25.75 35.58	24.80 23.42 32.94	

Table 2: Effects of different components on zero-shot classification accuracy (%) on CUB and NAB datasets with SCS split setting.

We also analyzed the effectiveness of our additional FC layer on textual features for noise suppression. As shown in Table 2, in general, our method with FC layer outperforms one without FC layer by 2% to 3% in most cases. The superiority can also be observed in two variants. In practice, the high dimensional TF-IDF feature is compacted to a 1000D feature vector. Unlike the traditional dimensionality reduction technique (e.g., PCA), FC layer contains trainable weights and is optimized in an end-to-end fashion.

5.3. Generalized Zero-Shot Learning

The conventional zero-shot recognition considers that queries come from only unseen classes. However, as the seen classes are often the most common objects, it is unrealistic to assume that we will never encounter them during the test phase [6] . Chao *et al.* [6] presented a more general metric for ZSL that involves classifying images of both seen classes $\mathcal S$ and unseen classes $\mathcal U$ into $\mathcal T=\mathcal S\cup\mathcal U$. The accuracies are denoted as $A_{\mathcal S\to\mathcal T}$ and $A_{\mathcal U\to\mathcal T}$ respectively. They introduced a balancing parameter λ to draw Seen-Unseen

accuracy Curve(SUC) and use Area Under SUC to measure the general capability of methods for ZSL. In our case, we use the trained GAN to synthesize the visual features of both training classes and testing classes. The visual features of each class are averaged to obtain the visual pivots. The nearest neighbor strategy to visual pivots is adopted to predict the class label of images.

In Fig. 4, we plot SUC and report the AUSUC scores of our method and the competitors. Our method compares favorably to competitors in all cases except on NAB with SCS-split, where very high $A_{\mathcal{S} \to \mathcal{T}}$ and low $A_{\mathcal{U} \to \mathcal{T}}$ indicate that WAC_{linear} is overfitting the dataset. It's worth noting that although our method only slightly outperforms competitors in the zero-shot recognition task with SCE splitting, the AUSUC scores of our method are 42.6% and 56.7% higher than those of the runner-up on CUB and NAB respectively, indicating a superior and balanced performance on $A_{\mathcal{S} \to \mathcal{T}}$ and $A_{\mathcal{U} \to \mathcal{T}}$.

5.4. Zero-Shot Retrieval

Zero-shot image retrieval is defined as retrieving images giving the semantic representation of an unseen class as the query. We use mean average precision (mAP) to evaluate the performance. In Table 3, we report the performance of different settings: retrieving 25%, 50%, 100% of the number of images for each class from the whole dataset. The precision is defined as the ratio of the number of correct retrieved images to that of all retrieved images. We adopt the same strategy as in GZSL to obtain the visual pivots of unseen classes. Given the visual pivot, we retrieve images based on the nearest neighbor strategy in $\mathcal X$ space.

	CUB			NAB		
methods	25%	50%	100%	25%	50%	100%
ESZSL [36]	27.9	27.3	22.7	28.9	27.8	20.85
ZSLNS [32] ZSLPP [10]	29.2 42.3	29.5 42.0	23.9 36.3	28.78 36.9	27.27 35.7	22.13 31.3
VP-only	17.8	16.4	13.9	15.1	13.1	11.5
GAN-only	18.0	17.5	15.2	21.7	20.3	16.6
GAZSL	49.7	48.3	40.3	41.6	37.8	31.0

Table 3: Zero-Shot Retrieval using mean Average Precision (mAP) (%) on CUB and NAB with SCS splitting.

Overall, our method outperforms competitors by $4\% \sim 7\%$. We discover that although VP-only performs better than GAN-only on the recognition task, its performance is inferior to GAN-only on retrieval tasks. Without the constraints of WGAN, VP-only suffers from heavy mode collapse, and synthetic features easily collapse into the visual pivot of each class with less diversity.

We also provide qualitative results of our method as shown in Fig. 5. Each row is one class, and the class name and the precision are shown on the left. The first column is Top-1 within-class nearest neighbor. The following five



Figure 5: Qualitative results of zero-shot retrieval. The first three rows are classes from CUB and the rest from NAB. Correct and incorrect retrieved instances are shown in green and red respectively.

columns are Top-5 overall nearest neighbors without considering the instances in the first column.

5.5. t-SNE Demonstration

Fig. 2 demonstrates the t-SNE [25] visualization of the real features, the synthesized features for unseen classes under different settings. Despite some overlaps, the real features roughly distribute in separate clusters w.r.t class labels. The features generated by our method keep the same structure. Ideally, we expect the distribution of generated features matches that of the real ones in $\mathcal X$ space. Empirically, despite that some deviating clusters of synthesized features due to the bias between testing and training data, many clusters are well aligned to the real ones. Without the VP regularizer, GAN encourages the high diversity of features with no constraints. The features disperse greatly and lack the discrimination across classes.

6. Conclusion

In this paper, we proposed a novel generative adversarial approach for ZSL, which leverages GANs to dispersively imagine the visual features given the noisy textual descriptions from Wikipedia. We introduced the visual pivot regularizer to explicitly guide the imagery samples of GANs to the proper direction. We also showed that adding a FC layer for textual feature results in comparable noise suppression. Experiments showed that our approach consistently performs favorably against the state-of-the-art methods on multiple zero-shot tasks, with an outstanding capability of visual feature generation.

Acknowledgment. This work was supported NSF-USA award #1409683.

References

- Z. Akata, M. Malinowski, M. Fritz, and B. Schiele. Multicue zero-shot learning with strong supervision. In CVPR, 2016.
- [2] Z. Akata, F. Perronnin, Z. Harchaoui, and C. Schmid. Labelembedding for image classification. *IEEE Transactions* on Pattern Analysis and Machine Intelligence, 38(7):1425– 1438, 2016.
- [3] Z. Akata, S. Reed, D. Walter, H. Lee, and B. Schiele. Evaluation of output embeddings for fine-grained image classification. In CVPR, 2015.
- [4] M. Arjovsky, S. Chintala, and L. Bottou. Wasserstein gan. *arXiv preprint arXiv:1701.07875*, 2017.
- [5] S. Changpinyo, W.-L. Chao, B. Gong, and F. Sha. Synthesized classifiers for zero-shot learning. In *CVPR*, pages 5327–5336, 2016.
- [6] W.-L. Chao, S. Changpinyo, B. Gong, and F. Sha. An empirical study and analysis of generalized zero-shot learning for object recognition in the wild. In *ECCV*, pages 52–68. Springer, 2016.
- [7] D. Comaniciu and P. Meer. Mean shift: A robust approach toward feature space analysis. *IEEE Transactions on Pattern Analysis and Machine Intelligence*, 24(5):603–619, 2002.
- [8] M. Elhoseiny, A. Elgammal, and B. Saleh. Write a classifier: Predicting visual classifiers from unstructured text. *IEEE Transactions on Pattern Analysis and Machine Intelligence*, 2016.
- [9] M. Elhoseiny, B. Saleh, and A. Elgammal. Write a classifier: Zero-shot learning using purely textual descriptions. In ICCV, 2013.
- [10] M. Elhoseiny, Y. Zhu, H. Zhang, and A. Elgammal. Link the head to the "beak": Zero shot learning from noisy text description at part precision. In CVPR, July 2017.
- [11] A. Frome, G. S. Corrado, J. Shlens, S. Bengio, J. Dean, T. Mikolov, et al. Devise: A deep visual-semantic embedding model. In NIPS, pages 2121–2129, 2013.
- [12] Y. Fu and L. Sigal. Semi-supervised vocabulary-informed learning. In CVPR, pages 5337–5346, 2016.
- [13] R. Girshick. Fast r-cnn. In ICCV, pages 1440–1448, 2015.
- [14] I. Goodfellow, J. Pouget-Abadie, M. Mirza, B. Xu, D. Warde-Farley, S. Ozair, A. Courville, and Y. Bengio. Generative adversarial nets. In NIPS, pages 2672–2680, 2014.
- [15] I. Gulrajani, F. Ahmed, M. Arjovsky, V. Dumoulin, and A. Courville. Improved training of wasserstein gans. arXiv preprint arXiv:1704.00028, 2017.
- [16] Y. Guo, G. Ding, J. Han, and Y. Gao. Synthesizing samples for zero-shot learning. In *IJCAI*, 2017.
- [17] Y. Guo, G. Ding, J. Han, and Y. Gao. Zero-shot learning with transferred samples. *IEEE Transactions on Image Process*ing, 2017.
- [18] P. Isola, J.-Y. Zhu, T. Zhou, and A. A. Efros. Image-to-image translation with conditional adversarial networks. In *CVPR*,
- [19] J. J. Jiang and D. W. Conrath. Semantic similarity based on corpus statistics and lexical taxonomy. *Proceedings of International Conference Research on Computational Linguistics*, 1997.

- [20] C. H. Lampert, H. Nickisch, and S. Harmeling. Learning to detect unseen object classes by between-class attribute transfer. In CVPR, pages 951–958. IEEE, 2009.
- [21] C. H. Lampert, H. Nickisch, and S. Harmeling. Attribute-based classification for zero-shot visual object categorization. *IEEE Transactions on Pattern Analysis and Machine Intelligence*, 36(3):453–465, March 2014.
- [22] J. Lei Ba, K. Swersky, S. Fidler, et al. Predicting deep zeroshot convolutional neural networks using textual descriptions. In *ICCV*, 2015.
- [23] C.-L. Li, W.-C. Chang, Y. Cheng, Y. Yang, and B. Póczos. Mmd gan: Towards deeper understanding of moment matching network. In NIPS, 2017.
- [24] Y. Long, L. Liu, L. Shao, F. Shen, G. Ding, and J. Han. From zero-shot learning to conventional supervised classification: Unseen visual data synthesis. In CVPR, 2017.
- [25] L. v. d. Maaten and G. Hinton. Visualizing data using t-sne. Journal of Machine Learning Research, 9(Nov):2579–2605, 2008.
- [26] X. Mao, Q. Li, H. Xie, R. Y. Lau, and Z. Wang. Multiclass generative adversarial networks with the l2 loss function. arXiv preprint arXiv:1611.04076, 2016.
- [27] M. Mirza and S. Osindero. Conditional generative adversarial nets. *arXiv preprint arXiv:1411.1784*, 2014.
- [28] A. Odena, C. Olah, and J. Shlens. Conditional image synthesis with auxiliary classifier gans. arXiv preprint arXiv:1610.09585, 2016.
- [29] D. Pathak, P. Krahenbuhl, J. Donahue, T. Darrell, and A. A. Efros. Context encoders: Feature learning by inpainting. In *CVPR*, pages 2536–2544, 2016.
- [30] X. Peng, Z. Tang, F. Yang, S. R. Feris, and M. Dimitris. Jointly optimize data augmentation and network training: Adversarial data augmentation in human pose estimation. In CVPR, 2018.
- [31] M. F. Porter. Readings in information retrieval. chapter An Algorithm for Suffix Stripping, pages 313–316. Morgan Kaufmann Publishers Inc., San Francisco, CA, USA, 1997.
- [32] R. Qiao, L. Liu, C. Shen, and A. v. d. Hengel. Less is more: Zero-shot learning from online textual documents with noise suppression. In CVPR, June 2016.
- [33] S. Reed, Z. Akata, B. Schiele, and H. Lee. Learning deep representations of fine-grained visual descriptions. In CVPR, 2016.
- [34] S. Reed, Z. Akata, X. Yan, L. Logeswaran, B. Schiele, and H. Lee. Generative adversarial text to image synthesis. In *ICML*, 2016.
- [35] P. Resnik. Using information content to evaluate semantic similarity in a taxonomy. In *Proceedings of the 14th International Joint Conference on Artificial Intelligence Volume 1*, IJCAI'95, pages 448–453, 1995.
- [36] B. Romera-Paredes and P. Torr. An embarrassingly simple approach to zero-shot learning. In *ICML*, pages 2152–2161, 2015.
- [37] T. Salimans, I. Goodfellow, W. Zaremba, V. Cheung, A. Radford, and X. Chen. Improved techniques for training gans. In *NIPS*, pages 2234–2242, 2016.

- [38] G. Salton and C. Buckley. Term-weighting approaches in automatic text retrieval. *Information processing & management*, 24(5):513–523, 1988.
- [39] Y. Shigeto, I. Suzuki, K. Hara, M. Shimbo, and Y. Matsumoto. Ridge regression, hubness, and zero-shot learning. In *Joint European Conference on Machine Learning and Knowledge Discovery in Databases*, pages 135–151. Springer, 2015.
- [40] K. Simonyan and A. Zisserman. Very deep convolutional networks for large-scale image recognition. In *ICLR*, 2015.
- [41] R. Socher, M. Ganjoo, C. D. Manning, and A. Ng. Zeroshot learning through cross-modal transfer. In *NIPS*, pages 935–943, 2013.
- [42] Y.-H. H. Tsai, L.-K. Huang, and R. Salakhutdinov. Learning robust visual-semantic embeddings. In *ICCV*, 2017.
- [43] G. Van Horn, S. Branson, R. Farrell, S. Haber, J. Barry, P. Ipeirotis, P. Perona, and S. Belongie. Building a bird recognition app and large scale dataset with citizen scientists: The fine print in fine-grained dataset collection. In CVPR, 2015.
- [44] C. Wah, S. Branson, P. Welinder, P. Perona, and S. Belongie. The caltech-ucsd birds-200-2011 dataset. 2011.
- [45] T. Xu, P. Zhang, Q. Huang, H. Zhang, Z. Gan, X. Huang, and X. He. Attngan: Fine-grained text to image generation with attentional generative adversarial networks. In CVPR, 2018.
- [46] Y. Yang and T. M. Hospedales. A unified perspective on multi-domain and multi-task learning. In *ICLR*, 2015.
- [47] H. Zhang and V. M. Patel. Densely connected pyramid dehazing network. In CVPR, 2018.
- [48] H. Zhang, V. Sindagi, and V. M. Patel. Image de-raining using a conditional generative adversarial network. arXiv preprint arXiv:1701.05957, 2017.
- [49] H. Zhang, T. Xu, M. Elhoseiny, X. Huang, S. Zhang, A. Elgammal, and D. Metaxas. Spda-cnn: Unifying semantic part detection and abstraction for fine-grained recognition. In CVPR, pages 1143–1152, 2016.
- [50] H. Zhang, T. Xu, H. Li, S. Zhang, X. Wang, X. Huang, and D. Metaxas. Stackgan: Text to photo-realistic image synthesis with stacked generative adversarial networks. In *ICCV*, 2017.
- [51] L. Zhang, T. Xiang, and S. Gong. Learning a deep embedding model for zero-shot learning. In CVPR, 2016.
- [52] Z. Zhang, Y. Xie, and L. Yang. Photographic text-to-image synthesis with a hierarchically-nested adversarial network. In CVPR, 2018.
- [53] Z. Zhang, L. Yang, and Y. Zheng. Translating and segmenting multimodal medical volumes with cycle- and shapeconsistency generative adversarial network. In CVPR, 2018.
- [54] J. Zhao, M. Mathieu, and Y. LeCun. Energy-based generative adversarial network. In *ICLR*, 2017.